ETSI GS MEC 010-2 V3.2.1 (2024-02)



Multi-access Edge Computing (MEC);
MEC Management;
Part 2: Application lifecycle, rules and
requirements management

Disclaimer

The present document has been produced and approved by the Multi-access Edge Computing (MEC) ETSI Industry Specification Group (ISG) and represents the views of those members who participated in this ISG.

It does not necessarily represent the views of the entire ETSI membership.

Reference RGS/MEC-0010-2v321LcRRM Keywords MEC

ETSI

650 Route des Lucioles F-06921 Sophia Antipolis Cedex - FRANCE

Tel.: +33 4 92 94 42 00 Fax: +33 4 93 65 47 16

Siret N° 348 623 562 00017 - APE 7112B Association à but non lucratif enregistrée à la Sous-Préfecture de Grasse (06) N° w061004871

Important notice

The present document can be downloaded from: https://www.etsi.org/standards-search

The present document may be made available in electronic versions and/or in print. The content of any electronic and/or print versions of the present document shall not be modified without the prior written authorization of ETSI. In case of any existing or perceived difference in contents between such versions and/or in print, the prevailing version of an ETSI deliverable is the one made publicly available in PDF format at www.etsi.org/deliver.

Users of the present document should be aware that the document may be subject to revision or change of status.

Information on the current status of this and other ETSI documents is available at https://portal.etsi.org/TB/ETSIDeliverableStatus.aspx

If you find errors in the present document, please send your comment to one of the following services: https://portal.etsi.org/People/CommiteeSupportStaff.aspx

If you find a security vulnerability in the present document, please report it through our Coordinated Vulnerability Disclosure Program:

https://www.etsi.org/standards/coordinated-vulnerability-disclosure

Notice of disclaimer & limitation of liability

The information provided in the present deliverable is directed solely to professionals who have the appropriate degree of experience to understand and interpret its content in accordance with generally accepted engineering or other professional standard and applicable regulations.

No recommendation as to products and services or vendors is made or should be implied.

No representation or warranty is made that this deliverable is technically accurate or sufficient or conforms to any law and/or governmental rule and/or regulation and further, no representation or warranty is made of merchantability or fitness for any particular purpose or against infringement of intellectual property rights.

In no event shall ETSI be held liable for loss of profits or any other incidental or consequential damages.

Any software contained in this deliverable is provided "AS IS" with no warranties, express or implied, including but not limited to, the warranties of merchantability, fitness for a particular purpose and non-infringement of intellectual property rights and ETSI shall not be held liable in any event for any damages whatsoever (including, without limitation, damages for loss of profits, business interruption, loss of information, or any other pecuniary loss) arising out of or related to the use of or inability to use the software.

Copyright Notification

No part may be reproduced or utilized in any form or by any means, electronic or mechanical, including photocopying and microfilm except as authorized by written permission of ETSI.

The content of the PDF version shall not be modified without the written authorization of ETSI.

The copyright and the foregoing restriction extend to reproduction in all media.

© ETSI 2024. All rights reserved.

Contents

Intell	lectual Property Rights	16
Forev	word	16
Moda	al verbs terminology	16
1	Scope	17
2	References	17
2.1	Normative references	
2.2	Informative references	
3	Definition of terms, symbols and abbreviations	
3.1	Terms	
3.2	Symbols	
3.3	Abbreviations	19
4	Specification level requirements	19
4.1	Requirements for reference point Mm1	
4.1.1	General requirements	
4.1.2	Interface requirements	19
4.1.2.	.1 Application package management interface requirements	19
4.1.2.		
4.1.2.	1	
4.1.2.		
4.2	Requirements for reference point Mm3	
4.2.1	1	
4.2.2		
4.2.2.		
4.2.2.		
4.2.2.		
4.2.2.	.4 Application registration interface requirements	
4.3 4.3.1	General requirements	
4.3.2	1	
4.3.2 4.4	Requirements for reference point Mm3*	
4.4.1	General requirements	
4.4.2	•	
4.5	Requirements for reference point Mv1	
4.5.1	General requirements	
4.5.2	•	
4.6	Requirements for reference point Mv2	25
4.6.1	General requirements	
4.6.2	Interface requirements	25
5	Message flows to support application package and lifecycle management	25
5.1	General	25
5.2	Application package management	25
5.2.1	General	
5.2.2		
5.2.3		
5.2.4		
5.2.5		
5.2.6	11 1 6	
5.2.7		
5.3	Application instance lifecycle management	
5.3.0		
5.3.1 5.3.2	Application instantiation	
5.3.2 5.3.3		
5.4	Invoking application LCM operations	

5.4.1	Introduction	
5.4.2	Lifecycle management flow with Granting Procedure	
5.4.3	Synchronous granting procedure	36
5.4.4	Asynchronous granting procedure	37
5.4.5	Application LCM Operation Intervention	38
5.5	Coordination operations	
5.5.1	Coordinate LCM operation	
5.6	Application package management for NFV	
5.6.1	General	
5.6.2	On-board application package to NFV	
5.6.3	Query application package information in NFV	45
5.6.4	Disable application package in NFV	47
5.6.5	Enable application package in NFV	48
5.6.6	Delete application package in NFV	
5.6.7	Fetch on-boarded application package from NFV	51
5.7	Application lifecycle, rule and requirement management for NFV	
5.7.1	General	
5.7.2	Instantiate application in NFV	
5.7.3	Terminate application in NFV	
5.7.4	Operate application in NFV	
5.8	Application registration	
5.8.1	General	
5.8.2	Subscribing for application registration event notifications	
5.8.3	Unsubscribing from application registration event notifications	65
6 Int	formation models and interfaces	66
6.1	Applicable reference points	
6.2	Information models	
6.2.1	Application descriptor information model	
6.2.1.1	Introduction	
6.2.1.2	Type: AppD	
6.2.1.2.1	Description	
6.2.1.2.2	Attributes	
6.2.1.3	Type: VirtualComputeDescriptor	
6.2.1.3.1	Description	
6.2.1.3.1	Attributes	
6.2.1.4	Type: SwImageDescriptor	
6.2.1.4.1	Description	
6.2.1.4.2	Attributes	
6.2.1.5	Type: VirtualStorageDescriptor	
6.2.1.5.1	Description	
6.2.1.5.2	Attributes	
6.2.1.6	Type: AppExternalCpd	
6.2.1.6.1	Description	
6.2.1.6.2	Attributes	
6.2.1.7	Type: ServiceDescriptor	
6.2.1.7.1	Description	
6.2.1.7.2	Attributes	
6.2.1.8	Type: FeatureDependency	
6.2.1.8.1	Description	
6.2.1.8.2	Attributes	
6.2.1.9	Type: TrafficRuleDescriptor	
6.2.1.9.1	Description	
6.2.1.9.2	Attributes	
6.2.1.10	Type: TrafficFilter	
6.2.1.10.1	7.5	
6.2.1.10.2		
6.2.1.11	Type: InterfaceDescriptor	
6.2.1.11.1		
6.2.1.11.2		
6.2.1.12	Type: TunnelInfo	
6.2.1.12.1	7.5	

6.2.1.12.2	Attributes	72
6.2.1.13	Type: DNSRuleDescriptor	73
6.2.1.13.1	Description	73
6.2.1.13.2	Attributes	
6.2.1.14	Type: LatencyDescriptor	73
6.2.1.14.1	Description	73
6.2.1.14.2	Attributes	
6.2.1.15	Type: TerminateAppInstanceOpConfig	
6.2.1.15.1	Description	
6.2.1.15.2	Attributes	
6.2.1.16	Type: ChangeAppInstanceStateOpConfig	
6.2.1.16.1	Description	
6.2.1.16.2	Attributes	
6.2.1.17	Type: ServiceDependency	
6.2.1.17.1	Description	
6.2.1.17.2	Attributes	
6.2.1.18	Type: TransportDependency	
6.2.1.18.1	Description	
6.2.1.18.2	Attributes	
6.2.1.19	Type: TransportDescriptor	
6.2.1.19.1	Description	
6.2.1.19.2	Attributes	
6.2.1.20	Type: UserContextTransferCapability	
6.2.1.20.1	Description	
6.2.1.20.2	Attributes	
6.2.1.21	Type: AppNetworkPolicy	
6.2.1.21.1	Description	
6.2.1.21.2	Attributes	
6.2.1.22	Type: OsContainerDescriptor	
6.2.1.23	Type: McioIdentificationData	
6.2.1.23.1	Description	
6.2.1.23.2	Attributes	
6.2.1.24	Type: LogicalNodeRequirements	
6.2.1.24.1	Description	
6.2.1.24.2	Attributes	
6.2.1.25	Type: Requested Additional Capability Data	
6.2.1.25.1	Description	
6.2.1.25.2	Attributes	
6.2.2	Application lifecycle management information model	
6.2.2.1	Introduction	
6.2.2.2	Type: LocationConstraints	
6.2.2.2.1	Description	
6.2.2.2.2	Attributes	
6.2.2.3	Type: CreateAppInstanceRequest	
6.2.2.3.1	Description	
6.2.2.3.2	Attributes	
6.2.2.4	Type: AppInstanceInfo	
6.2.2.4.1	Description	
6.2.2.4.2	Attributes	
6.2.2.5	Type: AppInstanceSubscriptionFilter	
6.2.2.5.1	Description	
6.2.2.5.2	Attributes	
6.2.2.6	Type: AppLcmOpOccSubscriptionFilter	
6.2.2.6.1	Description	
6.2.2.6.2	Attributes	
6.2.2.7	Type: InstantiateAppRequest	
6.2.2.7.1	Description	
6.2.2.7.1	Attributes	
6.2.2.8	Type: OperateAppRequest	
6.2.2.8.1	Description	
6.2.2.8.2	Attributes	
6.2.2.9	Type: TerminateAppRequest	

6.2.2.9.1	Description	
6.2.2.9.2	Attributes	85
6.2.2.10	Type: AppInstSubscriptionInfo	85
6.2.2.10.1	Description	85
6.2.2.10.2	Attributes	85
6.2.2.11	Type: AppInstNotification	86
6.2.2.11.1	Description	86
6.2.2.11.2	Attributes	86
6.2.2.12	Type: AppInstSubscriptionRequest	86
6.2.2.12.1	Description	86
6.2.2.12.2	Attributes	86
6.2.2.13	Type: AppLcmOpOcc	87
6.2.2.13.1	Description	87
6.2.2.13.2	Attributes	87
6.2.2.14	Type: AppLcmOpOccSubscriptionRequest	88
6.2.2.14.1	Description	88
6.2.2.14.2	Attributes	
6.2.2.15	Type: AppLcmOpOccSubscriptionInfo	88
6.2.2.15.1	Description	88
6.2.2.15.2	Attributes	89
6.2.2.16	Type: AppLcmOpOccNotification	89
6.2.2.16.1	Description	
6.2.2.16.2	Attributes	
6.2.2.17	Type: MECHostInformation	
6.2.2.17.1	Description	90
6.2.2.17.2	Attributes	90
6.2.2.18	Type: VimConnectionInfo	
6.2.2.18.1	Description	90
6.2.2.18.2	Attributes	
6.2.2.19	Type: AppInstanceSubscriptionLinkList	
6.2.2.19.1	Description	
6.2.2.19.2	Attributes	
6.2.2.20	Referenced simple data types and enumerations	
6.2.2.20.1	Introduction	
6.2.2.20.2	Simple data types	
6.2.2.20.3	Enumeration	
6.2.2.21	Type: ConfigPlatformForAppRequest	
6.2.2.21.1	Description	
6.2.2.21.2	Attributes	
6.2.2.22	Type: MepInformation	
6.2.2.22.1	Description	
6.2.2.22.2	Attributes	
6.2.2.23	Type: AppTermCandsForCoord	
6.2.2.23.1	Description	
6.2.2.23.2	Attributes	
6.2.2.24	Void	
6.2.2.25	Type: AppInstIdCreationSubscriptionRequest	
6.2.2.25.1 6.2.2.25.2	Description	
6.2.2.26	Attributes	
6.2.2.26.1	Type: AppInstIdCreationSubscriptionInfo	
6.2.2.26.2	Description	
6.2.2.27	Attributes	
6.2.2.27.1	Description	
6.2.2.27.1	Attributes	
6.2.2.28	Type: AppInstIdDeletionSubscriptionRequest	
6.2.2.28 6.2.2.28.1	Description	
6.2.2.28.2	Attributes	
6.2.2.29	Type: AppInstIdDeletionSubscriptionInfo	
6.2.2.29.1	Description	
6.2.2.29.1	Attributes	
6.2.2.30	Type: AppInstanceIdentifierDeletionNotification	
0.2.2.30	1 Jpc. 1 ppmsamecracianterbeledom touricadon	

6.2.2.30.1	Description	96
6.2.2.30.2	Attributes	96
6.2.2.31	Type: LocationInformation	96
6.2.2.31.1	Description	96
6.2.2.31.2	Attributes	96
6.2.2.32	Type: CancelMode	
6.2.2.32.1	Description	
6.2.2.32.2	Attributes	
6.2.2.33	Type: McioInfo	
6.2.2.33.1	Description	
6.2.2.33.2	Attributes	
6.2.3	Application package information model	
6.2.3.1	Introduction	
6.2.3.2	Type: CreateAppPkg	
6.2.3.2.1	Description	
6.2.3.2.2	Attributes	
6.2.3.3	Type: AppPkgInfo	
6.2.3.3.1	Description	
6.2.3.3.2	Attributes	
6.2.3.4	Type: AppPkgSubscriptionInfo	
6.2.3.4.1	Description	
6.2.3.4.2	Attributes	
6.2.3.5	Type: AppPkgSubscriptionLinkList	
6.2.3.5.1	Description	
6.2.3.5.2	Attributes	
6.2.3.6	Type: AppPkgNotification	
6.2.3.6.1	Description	
6.2.3.6.2	Attributes	
6.2.3.7	Type: AppPkgSubscription	
6.2.3.7.1	Description	
6.2.3.7.2	Attributes	
6.2.3.8	Type: AppPkgInfoModifications	
6.2.3.8.1	Description	
6.2.3.8.2	Attributes	
6.2.3.9	Referenced simple data types and enumerations	
6.2.3.9.1	Introduction	
6.2.3.9.2	Simple data types	
6.2.3.9.3	Enumeration	
6.2.3.10	Type: AppPkgFilter	
6.2.3.10.1	Description	
6.2.3.10.2	Attributes	
6.2.4	Granting information model	
6.2.4.1	Introduction	
6.2.4.2	Type: GrantRequest	
6.2.4.2.1	Description	
6.2.4.2.2	Attributes	
6.2.4.3	Type: ResourceDefinition	
6.2.4.3.1	Description	
6.2.4.3.2	Attributes	
6.2.4.4	Type: Grant	
6.2.4.4.1	Description	
6.2.4.4.2	Attributes	
6.2.4.5	Type: GrantInfo	
6.2.4.5.1	Description	
6.2.4.5.2	Attributes	
6.2.4.6	Type: ZoneInfo	
6.2.4.6.1	Description	
6.2.4.6.2	Attributes	
6.2.4.7	Type: ZoneGroupInfo	
6.2.4.7.1	Description	
6.2.4.7.2	Attributes	
6.2.4.8	Type: ExtVirtualLinkData	

6.2.4.8.1	Description	108
6.2.4.8.2	Attributes	108
6.2.4.9	Type: ExtLinkPortData	109
6.2.4.9.1	Description	109
6.2.4.9.2	Attributes	109
6.2.4.10	Type: ResourceHandle	109
6.2.4.10.1	1 Description	109
6.2.4.10.2	2 Attributes	109
6.2.4.11	Type: VimSoftwareImage	109
6.2.4.11.1	1 Description	109
6.2.4.11.2	2 Attributes	110
6.2.4.12	Type: AppExtCpData	
6.2.4.12.1	F	
6.2.4.12.2		
6.2.4.13	Type: AppExtCpConfig	
6.2.4.13.1	1	
6.2.4.13.2		
6.2.4.14	Type: CpProtocolData	
6.2.4.14.1	I	
6.2.4.14.2		
6.2.4.15	Type: IpOverEthernetAddressData	
6.2.4.15.1	F	
6.2.4.15.2		
6.2.5	Common information model	
6.2.5.1	Introduction	
6.2.5.2	Type: LinkType	
6.2.5.2.1	Description	
6.2.5.2.2	Attributes	
6.2.5.3	Type: KeyValuePairs	
6.2.5.3.1	Description	
6.2.5.4	Type: TimeStamp	
6.2.5.4.1	Description	
6.2.5.4.2 6.2.5.5	Attributes	
6.2.5.6	Void	
6.2.5.6.1	Type: Checksum	
6.2.5.6.2	Description	
6.2.6	Application registration information model	
6.2.6.1	Type: AppInstRegistrationSubscriptionRequest	
6.2.6.1.1	Description	
6.2.6.1.2	Attributes	
6.2.6.2	Type: AppInstDeregistrationSubscriptionRequest	
6.2.6.2.1	Description	
6.2.6.2.2	Attributes	
6.2.6.3	Type: AppInstRegistrationNotification	
6.2.6.3.1	Description	
6.2.6.3.2	Attributes	
6.2.6.4	Type: AppInstDeregistrationNotification	
6.2.6.4.1	Description	
6.2.6.4.2	Attributes	
6.2.6.5	Type: AppInstRegistrationSubscriptionFilter	
6.2.6.5.1	Description	
6.2.6.5.2	Attributes	
6.2.6.6	Type: AppInfo	116
6.2.6.6.1	Description	116
6.2.6.6.2	Attributes	116
6.3	Interfaces	116
6.3.1	Application lifecycle management interface	116
6.3.1.1	Description	
6.3.1.2	Create application instance identifier operation	
6.3.1.2.1	Description	
6.3.1.2.2	Input parameters	

6.3.1.2.3	Output parameters	117
6.3.1.2.4	Operation results	117
6.3.1.3	Application instantiation operation	
6.3.1.3.1	Definition	117
6.3.1.3.2	Input parameters	118
6.3.1.3.3	Output parameters	118
6.3.1.3.4	Operation results	119
6.3.1.4	Change application instance operational state operation	119
6.3.1.4.1	Description	119
6.3.1.4.2	Input parameters	120
6.3.1.4.3	Output parameters	120
6.3.1.4.4	Operation results	121
6.3.1.5	Query application instance information operation	121
6.3.1.5.1	Description	121
6.3.1.5.2	Input parameters	121
6.3.1.5.3	Output parameters	121
6.3.1.5.4	Operation results	122
6.3.1.6	Query application lifecycle operation status	122
6.3.1.6.1	Description	122
6.3.1.6.2	Input parameters	122
6.3.1.6.3	Output parameters	122
6.3.1.6.4	Operation results	123
6.3.1.7	Application instance terminate operation	123
6.3.1.7.1	Description	123
6.3.1.7.2	Input parameters	123
6.3.1.7.3	Output parameters	124
6.3.1.7.4	Operation results	124
6.3.1.8	Delete application instance identifier operation	124
6.3.1.8.1	Description	124
6.3.1.8.2	Input parameters	125
6.3.1.8.3	Output parameters	125
6.3.1.8.4	Operation results	125
6.3.1.9	Subscribe to application lifecycle management notifications	125
6.3.1.9.1	Description	125
6.3.1.9.2	Subscribe	125
6.3.1.9.3	Notify	127
6.3.1.9.4	Query subscription	
6.3.1.9.5	Delete subscription operation	
6.3.1.10	Configure platform for application instance operation	
6.3.1.10.1	Description	
6.3.1.10.2	Input parameters	
6.3.1.10.3	Output parameters	130
6.3.1.10.4	Operation results	130
6.3.2	Void	
6.3.3	Application package management interface	
6.3.3.1	Fetch onboarded application package operation	
6.3.3.1.1	Definition	
6.3.3.1.2	Input parameters	
6.3.3.1.3	Output parameters	
6.3.3.1.4	Operation results	
6.3.3.2	Query application package information operation	
6.3.3.2.1	Definition	
6.3.3.2.2	Input parameters	
6.3.3.2.3	Output parameters	
6.3.3.2.4	Operation results	
6.3.3.3	Subscribe operation	
6.3.3.3.1	Definition	
6.3.3.3.2	Input parameters	
6.3.3.3.3	Output parameters	
6.3.3.3.4	Operation results	
6.3.3.4	Notify application package operation	
6.3.3.4.1	Definition	133

6.3.3.5	Onboarding operation	133
6.3.3.5.1	Definition	133
6.3.3.5.2	Input parameters	134
6.3.3.5.3	Output parameters	134
6.3.3.5.4	Operation results	134
6.3.3.6	Enable operation	134
6.3.3.6.1	Definition	134
6.3.3.6.2	Input parameters	135
6.3.3.6.3	Output parameters	135
6.3.3.6.4	Operation results	
6.3.3.7	Disable operation	
6.3.3.7.1	Definition	
6.3.3.7.2	Input parameters	
6.3.3.7.3	Output parameters	
6.3.3.7.4	Operation results	
6.3.3.8	Void	
6.3.3.9	Delete operation	
6.3.3.9.1	Definition	
6.3.3.9.2	Input parameters	
6.3.3.9.3	Output parameters	
6.3.3.9.4	Operation results	
6.3.3.10	Abort application package deletion operation	
6.3.3.11	Query subscription operation	
6.3.3.11.1	Definition	
6.3.3.11.2	Input parameters	
6.3.3.11.3 6.3.3.11.4	Output parameters	
6.3.3.11.4	Operation results Create application package identifier operation	
6.3.3.12.1	Definition	
6.3.3.12.1	Input parameters	
6.3.3.12.2	Output parameters	
6.3.3.12.4	Operation results	
6.3.4	Granting interface	
6.3.4.1	Introduction	
6.3.4.2	Granting request	
6.3.4.2.1	Definition	
6.3.4.2.2	Input parameters	
6.3.4.2.3	Output parameters	
6.3.4.2.4	Operation results	
6.3.5	LCM Coordination interface	139
6.3.5.1	Description	139
6.3.5.2	Coordinate application lifecycle operation produced by OSS	139
6.3.5.2.1	Description	139
6.3.5.3	Coordinate application lifecycle operation produced by MEAO	139
6.3.5.3.1	Description	139
6.3.5.4	Coordinate application lifecycle operation produced by MEPM-V	140
6.3.5.4.1	Description	
6.3.5.5	Standardized coordination actions	
6.3.5.5.1	Introduction	
6.3.5.5.2	Select application instances to terminate	
6.3.6	Application registration interface	
6.3.6.1	Description	
6.3.6.2	Subscribe to application lifecycle management notifications	
6.3.6.2.1	Description	
6.3.6.2.2	Subscribe	
6.3.6.2.3 6.3.6.2.4	Notify	
6.3.6.2.4	Query subscription Delete subscription operation	
6.3.7	Interface definitions variant for MEC federation	
	definitions	
7 1 I	atroduction	1/1/

7.2	Global definitions and resource structure	144
7.3	Resources of application package management on Mm1 and Mm3	
7.3.1	Resource: application packages	151
7.3.1.1	Description	
7.3.1.2	Resource definition	151
7.3.1.3	Resource methods	151
7.3.1.3.1	POST	151
7.3.1.3.2	GET	152
7.3.1.3.3	PUT	
7.3.1.3.4	DELETE	
7.3.1.3.5	PATCH	
7.3.2	Resource: individual application package	
7.3.2.1	Description	
7.3.2.2	Resource definition	
7.3.2.3	Resource methods	
7.3.2.3.1	POST	
7.3.2.3.2	GET	
7.3.2.3.3	PUT	
7.3.2.3.4	DELETE	156
7.3.2.3.5	PATCH	
7.3.3	Resource: subscriptions	
7.3.3.1	Description	
7.3.3.2	Resource definition	
7.3.3.3	Resource methods	
7.3.3.3.1	POST	
7.3.3.3.2	GET	
7.3.3.3.3	PUT	
7.3.3.3.4	DELETE	
7.3.3.3.5	PATCH	
7.3.4	Resource: individual subscription	
7.3.4.1	Description	
7.3.4.2	Resource definition	
7.3.4.3	Resource methods	
7.3.4.3.1	POST	
7.3.4.3.2	GET	
7.3.4.3.3	PUT	
7.3.4.3.4	DELETE	
7.3.4.3.5	PATCH	
7.3.5	Resource: notification endpoint	
7.3.5.1	Description	
7.3.5.2	Resource definition	
7.3.5.2	Resource methods	
7.3.5.3.1	POST	
7.3.5.3.1	GET	
7.3.5.3.2	PUT	
7.3.5.3.4	DELETE	
7.3.5.3.4	PATCH	
7.3.6	Resource: application descriptor	
7.3.6.1	Description	
7.3.6.2	Resource definition	
7.3.6.2	Resource methods	
7.3.6.3.1	POST	
7.3.6.3.2	GET	
7.3.6.3.3	PUT	
7.3.6.3.4	DELETE	
7.3.6.3.5	PATCH	
7.3.0.3.3	Resource: application package content	
7.3.7.1	Description	
7.3.7.1	Resource definition	
7.3.7.2	Resource methods	
7.3.7.3	POST	
7.3.7.3.1	GET	
1.5.1.5.2	UE1	108

7.3.7.3.3	PUT	169
7.3.7.3.4	DELETE	170
7.3.7.3.5	PATCH	171
7.4	Resources of application lifecycle management on Mm1	171
7.4.1	Resource: application instances	171
7.4.1.1	Description	
7.4.1.2	Resource definition	
7.4.1.3	Resource methods	
7.4.1.3.1	POST	
7.4.1.3.2	GET	
7.4.1.3.3	PUT	
7.4.1.3.4	DELETE	
7.4.1.3.5	PATCH	
7.4.2	Resource: individual application instance	
7.4.2.1	Description	
7.4.2.2 7.4.2.3	Resource definition	
7.4.2.3 7.4.2.3.1	Resource methods POST	
7.4.2.3.1	GET	
7.4.2.3.2	PUT	
7.4.2.3.3	DELETE	
7.4.2.3.4	PATCH	
7.4.2.3.3	Resource: subscriptions	
7.4.3.1	Description	
7.4.3.1	Resource definition	
7.4.3.2	Resource methods	
7.4.3.3.1	POST	
7.4.3.3.2	GET	
7.4.3.3.3	PUT	
7.4.3.3.4	DELETE	
7.4.3.3.5	PATCH	
7.4.4	Resource: individual subscription	
7.4.4.1	Description	181
7.4.4.2	Resource definition	181
7.4.4.3	Resource methods	181
7.4.4.3.1	POST	181
7.4.4.3.2	GET	181
7.4.4.3.3	PUT	182
7.4.4.3.4	DELETE	
7.4.4.3.5	PATCH	
7.4.5	Resource: notification endpoint	
7.4.5.1	Description	
7.4.5.2	Resource definition	
7.4.5.3	Resource methods	
7.4.5.3.1	POST	
7.4.5.3.2	GET	
7.4.5.3.3	PUT	
7.4.5.3.4	DELETE	
7.4.5.3.5	PATCH	
7.4.6	Resource: instantiate application instance task	
7.4.6.1 7.4.6.2	Description	
	Resource definition	
7.4.6.3 7.4.6.3.1	Resource methods	
7.4.6.3.1	GET	
7.4.6.3.2	PUT	
7.4.6.3.3	DELETE	
7.4.6.3.4	PATCH	
7.4.0.3.3 7.4.7	Resource: terminate application instance task	
7.4.7 7.4.7.1	Description	
7.4.7.1	Resource definition	
7.4.7.2	Resource methods	

7.4.7.3.1	POST	187
7.4.7.3.2	GET	188
7.4.7.3.3	PUT	189
7.4.7.3.4	DELETE	189
7.4.7.3.5	PATCH	189
7.4.8	Resource: operate application instance task	189
7.4.8.1	Description	189
7.4.8.2	Resource definition	189
7.4.8.3	Resource methods	189
7.4.8.3.1	POST	189
7.4.8.3.2	GET	191
7.4.8.3.3	PUT	191
7.4.8.3.4	DELETE	191
7.4.8.3.5	PATCH	191
7.4.9	Resource: application LCM operation occurrences	191
7.4.9.1	Description	
7.4.9.2	Resource definition	191
7.4.9.3	Resource methods	191
7.4.9.3.1	POST	191
7.4.9.3.2	GET	191
7.4.9.3.3	PUT	193
7.4.9.3.4	DELETE	193
7.4.9.3.5	PATCH	193
7.4.10	Resource: individual application LCM operation occurrence	193
7.4.10.1	Description	193
7.4.10.2	Resource definition	193
7.4.10.3	Resource methods	193
7.4.10.3.1	POST	193
7.4.10.3.2	GET	194
7.4.10.3.3	PUT	194
7.4.10.3.4	DELETE	195
7.4.10.3.5	PATCH	195
7.4.11	Resource: application LCM operation occurrence cancel task	
7.4.11.1	Description	195
7.4.11.2	Resource definition	195
7.4.11.3	Resource methods	
7.4.11.3.1	POST	195
7.4.11.3.2	GET	
7.4.11.3.3	PUT	
7.4.11.3.4	DELETE	
7.4.11.3.5	PATCH	
7.4.12	Resource: application LCM operation occurrence fail task	
7.4.12.1	Description	
7.4.12.2	Resource definition	
7.4.12.3	Resource methods	
7.4.12.3.1	POST	
7.4.12.3.2	GET	
7.4.12.3.3	PUT	
7.4.12.3.4	DELETE	
7.4.12.3.5	PATCH	
7.4.13	Resource: application LCM operation occurrence retry task	
7.4.13.1	Description	
7.4.13.2	Resource definition	
7.4.13.3	Resource methods	
7.4.13.3.1	POST	
7.4.13.3.2	GET	
7.4.13.3.3	PUT	
7.4.13.3.4	DELETE	
7.4.13.3.5	PATCH	
	Resources of granting on Mm3	
7.5.1	Resource: grants	
7.5.1.1	Description	201

7.5.1.2	Resource defin	ition	201	
7.5.1.3	Resource meth	Resource methods		
7.5.1.3				
7.5.1.3		GET		
7.5.1.3	-			
7.5.1.3		DELETE		
7.5.1.3		PATCH		
7.5.2	Resource: individual grant			
7.5.2.1 7.5.2.2	1	ition		
7.5.2.2		ods		
7.5.2.3		ous		
7.5.2.3				
7.5.2.3				
7.5.2.3				
7.5.2.3				
7.6		application lifecycle management on Mm3		
7.7		V's application lifecycle management on Mm3*		
7.7.1	Resource: applicat	ion instances	205	
7.7.2	Resource: individu	al application instance	205	
7.7.3		otions		
7.7.4		al subscription		
7.7.5		tion endpoint		
7.7.6		re_platform_for_app task		
7.7.6.1				
7.7.6.2		ition		
7.7.6.3		ods		
	7.6.3.1 POST			
7.7.6.3 7.7.6.3				
7.7.6.3				
7.7.6.3				
7.7.7				
7.7.8	Tr			
7.7.9				
7.7.10		nal application LCM operation occurrence		
7.7.11		ion LCM operation occurrence cancel task		
7.7.12	Resource: applicat	ion LCM operation occurrence fail task	208	
7.7.13	Resource: applicat	ion LCM operation occurrence retry task	208	
8	ADI definitions variant	for MEC federation	208	
8.1		TOT IVIEC rederation.		
8.2		resource structure		
0.2	Global definitions and	resource structure	,200	
Anne	x A (informative):	Application package state model	210	
A 1				
A.1	Introduction		210	
A.2	State model		210	
Anne	x B (informative):	Bibliography	211	
Anno	x C (informative):	Application updates for security: best practices	212	
	· · ·			
C.1	Introduction		212	
C.2	Application update pro-	cess details	212	
	x D (informative):	Supported scenarios by the API for MEC federation		
D.1	·			
D.2		source"		
D.3	Scenarios on "query all resources"			

D.4	Scenarios on "query individual resource"	215
Anno	nex E (informative): Configuration application instance rules	217
E.1	Introduction	217
E.2	Scenario 1: Configuration based on the application descriptor	217
E.3	Scenario 2: Configuration during application instantiation	217
E.4	Scenario 3: Configuration after application instantiation	218
Histo	ory	219

Intellectual Property Rights

Essential patents

IPRs essential or potentially essential to normative deliverables may have been declared to ETSI. The declarations pertaining to these essential IPRs, if any, are publicly available for **ETSI members and non-members**, and can be found in ETSI SR 000 314: "Intellectual Property Rights (IPRs); Essential, or potentially Essential, IPRs notified to ETSI in respect of ETSI standards", which is available from the ETSI Secretariat. Latest updates are available on the ETSI Web server (https://ipr.etsi.org/).

Pursuant to the ETSI Directives including the ETSI IPR Policy, no investigation regarding the essentiality of IPRs, including IPR searches, has been carried out by ETSI. No guarantee can be given as to the existence of other IPRs not referenced in ETSI SR 000 314 (or the updates on the ETSI Web server) which are, or may be, or may become, essential to the present document.

Trademarks

The present document may include trademarks and/or tradenames which are asserted and/or registered by their owners. ETSI claims no ownership of these except for any which are indicated as being the property of ETSI, and conveys no right to use or reproduce any trademark and/or tradename. Mention of those trademarks in the present document does not constitute an endorsement by ETSI of products, services or organizations associated with those trademarks.

DECTTM, **PLUGTESTS**TM, **UMTS**TM and the ETSI logo are trademarks of ETSI registered for the benefit of its Members. **3GPP**TM and **LTE**TM are trademarks of ETSI registered for the benefit of its Members and of the 3GPP Organizational Partners. **oneM2M**TM logo is a trademark of ETSI registered for the benefit of its Members and of the oneM2M Partners. **GSM**[®] and the GSM logo are trademarks registered and owned by the GSM Association.

Foreword

This Group Specification (GS) has been produced by ETSI Industry Specification Group (ISG) Multi-access Edge Computing (MEC).

The present document is part 2 of a multi-part deliverable covering MEC Management, as identified below:

Part 1: "System, host and platform management";

Part 2: "Application lifecycle, rules and requirements management".

Modal verbs terminology

In the present document "shall", "shall not", "should", "should not", "may", "need not", "will", "will not", "can" and "cannot" are to be interpreted as described in clause 3.2 of the <u>ETSI Drafting Rules</u> (Verbal forms for the expression of provisions).

"must" and "must not" are NOT allowed in ETSI deliverables except when used in direct citation.

1 Scope

The present document provides information flows for lifecycle management of MEC applications, and describes interfaces over the reference points to support application lifecycle management. It also describes application rules and requirements, application-related events, mobility handling and MEC service availability tracking. The present document specifies the necessary data model, data format and operation format when applicable.

2 References

Normative references 2.1

References are either specific (identified by date of publication and/or edition number or version number) or non-specific. For specific references, only the cited version applies. For non-specific references, the latest version of the referenced document (including any amendments) applies.

Referenced documents which are not found to be publicly available in the expected location might be found at https://docbox.etsi.org/Reference.

While any hyperlinks included in this clause were valid at the time of publication, ETSI cannot guarantee NOTE: their long term validity.

The following referenced documents are necessary for the application of the present document.

[1]	ETSI GS NFV-IFA 011: "Network Functions Virtualisation (NFV); Management and Orchestration; VNF Packaging Specification".
[2]	<u>IETF RFC 4776</u> : "Dynamic Host Configuration Protocol (DHCPv4 and DHCPv6) Option for Civic Address Configuration Information".
[3]	ISO 3166: "Codes for the representation of names of countries and their subdivisions".
[4]	ETSI GS MEC 009: "Multi-access Edge Computing (MEC); General principles, patterns and common aspects of MEC Service APIs".
[5]	IETF RFC 8259: "The JavaScript Object Notation (JSON) Data Interchange Format".
[6]	IETF RFC 9110: "HTTP Semantics".
[7]	ETSI GS NFV-SOL 003: "Network Functions Virtualisation (NFV) Release 4; Protocols and Data Models; RESTful protocols specification for the Or-Vnfm Reference Point".
[8]	IETF RFC 7946: "The GeoJSON Format".
[9]	Void.
[10]	Void.
[11]	Void.
[12]	Void.
[13]	ETSI GS MEC 021: "Multi-access Edge Computing (MEC); Application Mobility Service API".
[14]	Void.
[15]	ETSI GS NFV-IFA 013: "Network Functions Virtualisation (NFV) Release 4; Management and Orchestration; Os-Ma-nfvo reference point - Interface and Information Model Specification".
[16]	ETSI GS NFV-IFA 008: "Network Functions Virtualisation (NFV) Release 4; Management and Orchestration; Ve-Vnfm reference point - Interface and Information Model Specification".

[17]	ETSI GS MEC 011: "Multi-access Edge Computing (MEC); Edge Platform Application Enablement".
[18]	ETSI GS NFV-SOL 004: "Network Functions Virtualisation (NFV) Release 4; Protocols and Data Models; VNF Package and PNFD Archive specification".
[19]	ETSI GS NFV-SOL 001: "Network Functions Virtualisation (NFV) Release 4; Protocols and Data Models; NFV descriptors based on TOSCA specification".
[20]	ETSI GS MEC 040: "Multi-access Edge Computing (MEC); Federation enablement APIs".
[21]	ETSI GS MEC 010-1: "Multi-access Edge Computing (MEC); Mobile Edge Management; Part 1: System, host and platform management".
[22]	ETSI TS 129 214: " Universal Mobile Telecommunications System (UMTS); LTE; 5G; Policy and charging control over Rx reference point (3GPP TS 29.214)".

2.2 Informative references

References are either specific (identified by date of publication and/or edition number or version number) or non-specific. For specific references, only the cited version applies. For non-specific references, the latest version of the referenced document (including any amendments) applies.

NOTE: While any hyperlinks included in this clause were valid at the time of publication, ETSI cannot guarantee their long term validity.

The following referenced documents are not necessary for the application of the present document but they assist the user with regard to a particular subject area.

[i.1]	ETSI GR MEC 001: "Multi-access Edge Computing (MEC); Terminology".
[i.2]	ETSI GS MEC 002: "Multi-access Edge Computing (MEC); Use Cases and Requirements".
[i.3]	ETSI GS NFV-IFA 007: "Network Functions Virtualisation (NFV) Release 4; Management and Orchestration; Or-Vnfm reference point - Interface and Information Model Specification".
[i.4]	Void.
[i.5]	ETSI GR NFV 003: "Network Functions Virtualisation (NFV); Terminology for Main Concepts in NFV".
[i.6]	Void.
[i.7]	ETSI GS NFV-SOL 005: "Network Functions Virtualisation (NFV) Release 4; Protocols and Data Models; RESTful protocols specification for the Os-Ma-nfvo Reference Point".
[i.8]	Void.
[i.9]	ETSI GS NFV-SOL 016: "Network Functions Virtualisation (NFV) Release 4; Protocols and Data Models; NFV-MANO procedures specification".
[i.10]	Void.
[i.11]	IETF RFC 6570: "URI Template".

3 Definition of terms, symbols and abbreviations

3.1 Terms

For the purposes of the present document, the terms given in ETSI GR MEC 001 [i.1] and ETSI GR NFV 003 [i.5] apply.

Symbols 3.2

Void.

Abbreviations 3.3

For the purposes of the present document, the abbreviations given in ETSI GR MEC 001 [i.1], ETSI GR NFV 003 [i.5] and the following apply:

AMS

Application Mobility Service

4 Specification level requirements

4.1 Requirements for reference point Mm1

4.1.1 General requirements

The Mm1 reference point between the MEC Orchestrator/MEC application orchestrator and the OSS is used for onboarding application packages, triggering the instantiation and the termination of MEC applications in the MEC system. Table 4.1.1-1 specifies requirements related to application lifecycle management applicable to the Mm1 reference point.

Table 4.1.1-1: Mm1 reference point requirements

Numbering	Functional requirement description
Mm1.001	The Mm1reference point shall support the application package management interface
	produced by the MEC Orchestrator/MEC application orchestrator.
Mm1.002	The Mm1reference point shall support the application lifecycle management interface
	produced by the MEC Orchestrator/MEC application orchestrator.
Mm1.003	The Mm1 reference point may support the application LCM Coordination interface produced
	by the OSS (see note).
Mm1.004	The Mm1 reference point may support the mechanism to pass federation-related information
	to the MEC Orchestrator / MEC application orchestrator as defined in requirements
	Mm1.Mef.001 and Mm1.Mef.002.
	ordination interface dependency information declared in an instantiate application request
overrides	pre-provisioned coordination dependency information.

4.1.2 Interface requirements

4.1.2.1 Application package management interface requirements

Table 4.1.2.1-1 specifies requirements applicable to the application package management interface produced by the MEC Orchestrator/MEC application orchestrator on the Mm1 reference point. Those requirements are derived from clause 5.2 of ETSI GS MEC 002 [i.2].

Table 4.1.2.1-1: Application package management interface requirements

Numbering	Functional requirement description	
Mm1.AppPkgm.001	The Application Package Management interface produced by the MEO/MEAO on the Mm1 reference point shall support on-boarding an Application Package.	
Mm1.AppPkgm.002	The Application Package Management interface produced by the MEO/MEAO on the Mm1 reference point shall support querying Application Package information (see note).	
Mm1.AppPkgm.003	The Application Package Management interface produced by the MEO/MEAO on the Mm1 reference point shall support deleting an Application Package.	
Mm1.AppPkgm.004	The Application Package Management interface produced by the MEO/MEAO on the Mm1 reference point shall support enabling an application package.	
Mm1.AppPkgm.005	The Application Package Management interface produced by the MEO/MEAO on the Mm1 reference point shall support disabling an application package.	
Mm1.AppPkgm.006	The Application Package Management interface produced by the MEO/MEAO on the Mm1 reference point shall support providing notifications as a result of changes on application package states.	
Mm1.AppPkgm.007	The Application Package Management interface produced by the MEO/MEAO on the Mm1 reference point shall support providing notifications about the on-boarding of application packages.	
Mm1.AppPkgm.008	The Application Package Management interface produced by the MEO/MEAO on the Mm1 reference point shall support fetching an application package, or selected files contained in a package.	
NOTE: Application package information may include information such as release date, vendor info, manifest, application descriptor, and other files contained in the application package, etc.		

4.1.2.2 Application lifecycle management interface requirements

Table 4.1.2.2-1 specifies requirements applicable to the application lifecycle management interface produced by the MEC Orchestrator/MEC application orchestrator on the Mm1 reference point.

Table 4.1.2.2-1: Application lifecycle management interface requirements

Numbering	Functional requirement description	
Mm1.AppLcm.001	The Application Lifecycle Management interface produced by the MEO/MEAO on the Mm1 reference	
	point shall support instantiating an Application instance.	
Mm1.AppLcm.002	The Application Lifecycle Management interface produced by the MEO/MEAO on the Mm1 reference	
	point shall support terminating an Application instance.	
Mm1.AppLcm.003	The Application Lifecycle Management interface produced by the MEO/MEAO on the Mm1 reference	
	point shall support requesting to change the state of an application instance (see note).	
Mm1.AppLcm.004	The Application Lifecycle Management interface produced by the MEO/MEAO on the Mm1 reference	
	point shall support providing notifications as a result of lcm operations.	
NOTE: Changing	the state of an application instance refers to starting or stopping an application instance. These	
operations are complementary to instantiating or terminating an application.		

4.1.2.3 LCM Coordination interface requirements

Table 4.1.2.3-1 specifies requirements applicable to the LCM Coordination interface produced by the OSS on the Mm1 reference point.

Table 4.1.2.3-1: LCM Coordination interface requirements

Numbering	Functional requirement description
Mm1.LcmCoord.001	The LCM Coordination interface produced by the OSS on the Mm1 reference point shall support
	receiving requests to coordinate LCM operations affecting an application instance (see note).
NOTE: Examples where coordination is required include requests by the MEO or MEAO to the OSS to request	
permission to terminate application instances.	

4.1.2.4 Supporting MEC federation scenario requirements

Table 4.1.2.4-1 specifies requirements applicable to MEO/MEAO for supporting MEC federation scenario on the Mm1 reference point.

Table 4.1.2.4-1: Supporting MEC federation scenario requirements

Numbering	Functional requirement description	
Mm1.Mef.001	The MEO/MEAO may support to receive an application package management request with information	
	for MEC Federation and forward the request to the associated MEC Federator. (See note).	
Mm1.Mef.002	The MEO/MEAO may support to receive an application lifecycle management request with information	
	for MEC Federation and forward the request to the associated MEC Federator. (See note).	
NOTE: The information for MEC Federation allows to identify the target MEC system.		

4.2 Requirements for reference point Mm3

4.2.1 General requirements

The Mm3 reference point between the MEC Orchestrator and the MEC Platform Manager is used for the management of the application lifecycle, application rules and requirements and keeping track of available MEC services, etc. Table 4.2.1-1 specifies requirements related to application lifecycle management applicable to the Mm3 reference point.

Table 4.2.1-1: Mm3 reference point requirements

Numbering	Functional requirement description
Mm3.001	The Mm3 reference point shall support the application package management interface produced by the MEC Orchestrator.
Mm3.002	The Mm3 reference point shall support the application Lifecycle Management interface produced by the MEC Platform Manager.
Mm3.003	The Mm3 reference point shall support the application Lifecycle Change Notification interface produced by the MEC Platform Manager.
Mm3.004	The Mm3 reference point may support the application registration interface produced by the MEO.

4.2.2 Interface requirements

4.2.2.1 Application package management interface requirements

Table 4.2.2.1-1 specifies requirements applicable to the Application Package Management interface produced by the MEO on the Mm3 reference point.

Table 4.2.2.1-1: Application Package Management interface requirements

Numbering	Functional requirement description
Mm3.AppPkgm.001	The Application Package Management interface produced by the MEO on the Mm3 reference point
	shall support querying application package information (see note).
Mm3.AppPkgm.002	The Application Package Management interface produced by the MEO on the Mm3 reference point
	shall support providing notifications as a result of changes on application package states.
Mm3.AppPkgm.003	The Application Package Management interface produced by the MEO on the Mm3 reference point
	shall support providing notifications about the on-boarding of application packages.
Mm3.AppPkgm.004	The Application Package Management interface produced by the MEO on the Mm3 reference point
	shall support fetching an application package, or selected files contained in a package.
NOTE: Application	package information may include information such as release date, vendor info, manifest,
application	descriptor, and other files contained in the application package, etc.

4.2.2.2 Application lifecycle management interface requirements

Table 4.2.2.2-1 specifies requirements applicable to the Application Lifecycle Management interface produced by the MEC Platform Manager on the Mm3 reference point.

Table 4.2.2.2-1: Application Lifecycle Management interface requirements

Numbering	Functional requirement description		
Mm3.AppLcm.001	The Application Lifecycle Management interface produced by the MEC Platform Manager on the Mm3 reference point shall support instantiating an Application.		
Mm3.AppLcm.002 The Application Lifecycle Management interface produced by the MEC Platform Manag			
Mm3.AppLcm.003 The Application Lifecycle Management interface produced by the MEC Platform Manag			
Mm3.AppLcm.004	The Application Lifecycle Management interface produced by the MEC Platform Manager on the Mm3 reference point shall support requesting to change the state of an application instance (see note).		
Mm3.AppLcm.005	The Application Lifecycle Management interface produced by the MEC Platform Manager on the Mm3 reference point shall support querying the status of an ongoing application lifecycle management operation.		
NOTE: Changing the state of an application instance refers to starting or stopping an application instance. These operations are complementary to instantiating or terminating an application.			

4.2.2.3 Application lifecycle change notification interface requirements

Table 4.2.2.3-1 specifies requirements applicable to the Application Lifecycle Change Notification interface produced by the MEC Platform manager on the Mm3 reference point.

Table 4.2.2.3-1: Application Lifecycle Change Notification interface requirements

Numbering	Functional requirement description
Mm3.AppLccn.001	The Application Lifecycle Change Notification interface produced by the MEC Platform Manager
	on the Mm3 reference point shall support providing to the MEO notifications about changes of an
	application instance that are related to application lifecycle management operations.
Mm3.AppLccn.002	Notifications provided on the Application Lifecycle Change Notification interface produced by the
	MEC Platform Manager on the Mm3 reference point shall contain information about the type of
	application lifecycle operation, the identification of the application instance.
Mm3.AppLccn.003	Notifications provided on the Application Lifecycle Change Notification interface produced by the
	MEC Platform Manager on the Mm3 reference point shall support indicating the start of the
	lifecycle operation, the end and the results of the lifecycle operation including any error produced
	from the lifecycle operation.
Mm3.AppLccn.004	The Application Lifecycle Change Notification interface produced by the MEC Platform Manager
	on the Mm3 reference point shall support notifying the result (successful or failed) of application
	instantiation with indicating the application instance identifier, and the consumed, modified or
	released resources.

4.2.2.4 Application registration interface requirements

Table 4.2.2.4-1 specifies requirements applicable to the Application Registration interface produced by the MEO on the Mm3 reference point.

Table 4.2.2.4-1: Application Registration interface requirements

Numbering	Functional requirement description			
Mm3.AppReg.001	The Application Registration interface produced by the MEO may support to provide information to			
-	the MEO about the registered application instances.			

4.3 Requirements for application package

4.3.1 General requirements

Table 4.3.1-1 specifies requirements related to application lifecycle management applicable to the application package.

Table 4.3.1-1: Application package requirements

Numbering	Functional requirement description		
AppPkt.001	The application package shall contain software image(s) or link(s) to software image(s). See note.		
AppPkt.002	The application package shall contain an application descriptor that describes the application requirements and rules which are required or preferred by the MEC application. See note.		
AppPkt.003	The application package shall be signed by the application provider. The digest and the public key of the entity signing shall be included in the package along with the corresponding certificate.		
AppPkt.004	Files in the package may be individually signed. For each signed file, the corresponding public key, algorithm and certificate used shall be stored in a well-known location within the application package.		
AppPkt.005	The application package shall contain a manifest file which lists files that the package contains and a hash of their content. See note.		
AppPkt.006	The application package shall contain one or more Managed Container Infrastructure Object Packages (MCIOP) representing aggregated containerized workload structures, when the application is realized by a set of OS containers.		
NOTE: The application package, the software image(s), the manifest file and the application descriptor are provided by the application provider.			

4.3.2 Application descriptor requirements

Table 4.3.2-1 specifies requirements related to application lifecycle management applicable to the application descriptor.

Table 4.3.2-1: Application descriptor requirements

Numbering	Functional requirement description
AppDesc.001	The application descriptor shall contain a description of minimum computation resources required by the application, e.g. amount, characteristics and capabilities for virtual compute.
AppDesc.002	The application descriptor shall contain a description of minimum virtual storage resources the required by application.
AppDesc.003	The application descriptor shall contain a description of minimum virtual network resources required by the application.
AppDesc.004	The application descriptor shall support describing a list of services a MEC application requires to run.
AppDesc.005	The application descriptor shall support describing a list of additional services that a MEC application may use if available.
AppDesc.006	The application descriptor shall support describing a list of features a MEC application requires to run.
AppDesc.007	The application descriptor shall support describing a list of additional features a MEC application may use if available.
AppDesc.008	The application descriptor shall support a description of Traffic Rules (e.g. for redirection of application traffic).
AppDesc.009	The application descriptor shall support a description of DNS Rules which provide specific FQDNs to be registered into the MEC system (e.g. for directing of application traffic to local host).
AppDesc.010	The application descriptor shall support a description of latency required by the MEC application.

4.4 Requirements for reference point Mm3*

4.4.1 General requirements

The Mm3* reference point between the MEC Application Orchestrator and the MEC Platform Manager - NFV is used for the management of the application lifecycle, application rules and requirements and keeping track of available MEC services, etc. Table 4.4.1-1 specifies requirements related to application lifecycle management applicable to the Mm3* reference point.

Table 4.4.1-1: Mm3* reference point requirements

Numbering	Functional requirement description
	The Mm3* reference point shall support the application Lifecycle Management interface produced by the MEC Platform Manager - NFV.

4.4.2 Application lifecycle management interface requirements

Table 4.4.2-1 specifies requirements applicable to the Application Lifecycle Management interface produced by the MEC Platform Manager - NFV on the Mm3* reference point.

Table 4.4.2-1: Application Lifecycle Management interface requirements

Numbering	Functional requirement description			
Mm3*.AppLcm.001	The Application Lifecycle Management interface produced by the MEPM-V on the Mm3* reference			
	point shall support configuration an application instance. (see note 1).			
Mm3*.AppLcm.002	The Application Lifecycle Management interface produced by the MEPM-V on the Mm3* reference			
	point shall support terminating an application instance.			
Mm3*.AppLcm.003	The Application Lifecycle Management interface produced by the MEPM-V on the Mm3* reference			
	point shall support querying information about an application instance.			
Mm3*.AppLcm.004	The Application Lifecycle Management interface produced by the MEPM-V on the Mm3* reference			
	point shall support requesting to change the state of an application instance (see note 2).			
NOTE 1: Configuration	on an application instance refers to sending configuration information to the MEPM-V, this			
information	includes the traffic rules, DNS rules, the required and optional services, and services produced by			
the applica	the application instance.			
NOTE 2: Changing t	E 2: Changing the state of an application instance refers to starting or stopping an instance at application level			
without virt	without virtualised resources operations. These operations are complementary to instantiating or terminating			
application as a VNF instance.				

4.5 Requirements for reference point Mv1

4.5.1 General requirements

The Mv1 reference point between the MEC application Orchestrator and the NFV Orchestrator is used for on-boarding application packages as a VNF package, triggering the application lifecycle of MEC applications as VNF instances in the MEC system. Table 4.5.1-1 specifies requirements applicable to the Mv1 reference point.

Table 4.5.1-1: Mv1 reference point requirements

Numbering	Functional requirement description	
Mv1.001	The Mv1 reference point shall support the application package as a VNF package on the VNF package management interface produced by the NFV Orchestrator (see note 1).	
Mv1.002	The Mv1 reference point shall support the application Lifecycle Management interface produced by the NFV Orchestrator (see note 1).	
Mv1.003	The Mv1 reference point shall support the application Lifecycle Change Notification interface produced by the NFV Orchestrator (see note 1).	
Mv1.004	The Mv1 reference point shall support the LCM Coordination interface produced by the MEC application Orchestrator (see notes 1 and 2).	
NOTE 1: Refer to ETSI GS NFV-IFA 013 [15] for details.		
NOTE 2: The dependency on the LCM Coordination interface is declared in the application package.		

4.5.2 Interface requirements

Table 4.5.2-1 specifies requirements applicable to the LCM Coordination interface produced by the MEAO on the Mv1 reference point.

Table 4.5.2-1: LCM Coordination interface requirements

Numbering	Functional requirement description			
	The LCM Coordination interface produced by the MEAO on the Mv1 reference point shall support receiving requests to coordinate LCM operations affecting an application instance as a VNF			
	instances.			

4.6 Requirements for reference point Mv2

4.6.1 General requirements

The Mv2 reference point between the MEC Platform Manager - NFV and the VNF Manager is used for the management of the application lifecycle of MEC applications as VNF instances in the MEC system. Table 4.6.1-1 specifies requirements applicable to the Mv2 reference point.

Table 4.6.1-1: Mv2 reference point requirements

Numbering	Functional requirement description			
Mv2.001	The Mv2 reference point shall support the application Lifecycle Change Notification interface			
	produced by the VNF Manager (see note).			
Mv2.002	The Mv2 reference point shall support the LCM Coordination interface produced by the MEC			
	Platform Manager - NFV.			
NOTE: Refer to ETSI GS NFV-IFA 008 [16] for details.				

4.6.2 Interface requirements

Table 4.6.2-1 specifies requirements applicable to the LCM Coordination interface produced by the MEAO on the Mv2 reference point.

Table 4.6.2-1: LCM Coordination interface requirements

Numbering	Functional requirement description			
Mv2.LcmCoord.001	The LCM Coordination interface produced by the MEPM-V on the Mv2 reference point shall			
	support receiving requests to coordinate LCM operations affecting an application instance as a VNF instances.			

Message flows to support application package and lifecycle management

5.1 General

Message flows in this clause are informative.

5.2 Application package management

5.2.1 General

Message flows for application package management are used to make application package available to the MEC system, delete the application package from the MEC system, or query information of one or more application packages. The series of message flows include:

• On-board application package.

- Query application package information.
- Disable application package.
- Enable application package.
- Delete application package.
- Fetch application package.

This interface is available on the reference points Mm1 and Mm3. On Mm1, the full functionality of this interface is supported. On Mm3, only read access to the packages and their content is supported.

If information for MEC Federation is included in the request from OSS on Mm1, and the target system identifier in the included information for MEC Federation differs from the system identifier of the current MEC system, the procedures in clause 5.2.2.5.2 of ETSI GS MEC 040 [20] shall be followed instead of the procedures defined in the present document.

5.2.2 On-board application package

The message flow of on-board application package is used to make application package available to the MEC system. The on-board application package message flow is executed before an application is instantiated; the actual time to execute this message flow is dependent on implementation. The detailed description of the flow is in figure 5.2.2-1.




Figure 5.2.2-1: On-board application package

1) The OSS sends an on-board application package request to the MEC Orchestrator, in which, the MEC application package is included.

The MEC Orchestrator checks the application package, for example the MEC Orchestrator checks for the existence of mandatory elements within the application package, validates the authenticity and integrity of the application package; and the MEC Orchestrator checks the format of application image and format of the application rules and requirements.

The MEC Orchestrator allocates a unique application package ID for the on-boarded MEC application package and related status information, and keeps a record of on-boarded application packages. Optionally the MEC Orchestrator prepares the virtualisation infrastructure manager(s) with the application image (e.g. by sending the application image to appropriate virtualisation infrastructure managers), alternatively, such preparation may be done later, but needs to be finished before the application is instantiated. The MEC Orchestrator notifies the subscribers to AppPackageOnBoardingNotification of the on-boarding of the MEC application package.

2) The MEC Orchestrator acknowledges the application package on-boarding to the OSS. The application package is now available in the MEC system and enabled.

This message flow is only supported on Mm1.

5.2.3 Query application package information

Query application package allows returning the information contained in an application package (such as the location of the application descriptor) to the OSS and the MEPM. The detailed description of the flow is in figure 5.2.3-1.

This flow can be used by the MEPM to obtain the application requirements, traffic redirection rules and DNS rules that it needs to configure the MEC platform to run the application. This information is provided as defined by the application provider in the application package. Modification of these rules by the MEO prior to sending it to the MEPM is not supported in the present version of the present document.

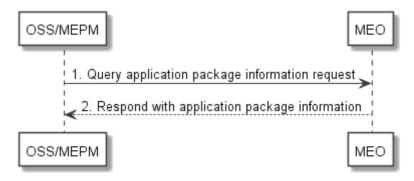


Figure 5.2.3-1: Query application package information

 The OSS or MEPM sends a query application package information request (including a filter) to the MEC Orchestrator to query information of application package(s).

The MEC Orchestrator authorizes the request.

2) The MEC Orchestrator returns the information related to the application package(s) that matches the filter in the query request.

This message flow is supported on Mm1 and Mm3.

5.2.4 Disable application package

Disabling application package refers to the process of marking an application package as disabled in the MEC system, so that it is not possible to be used for application instantiation. The detailed description of the flow is in figure 5.2.4-1.

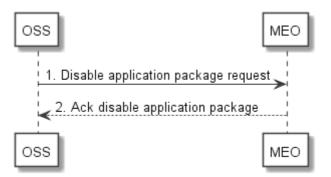


Figure 5.2.4-1: Disable application package

1) The OSS sends a request to disable application package to the MEC Orchestrator.

The MEC Orchestrator processes the request and checks if the application package exists, and is enabled. If the application package is enabled, the MEC Orchestrator marks the application package as disabled in the MEC system.

The MEC Orchestrator notifies the subscribers to AppPackageStateChangeNotification of the state change of the MEC application package.

2) The MEC Orchestrator acknowledges the disable application package request.

This message flow is only supported on Mm1.

5.2.5 Enable application package

Enabling an application package refers to the process of marking an application package as enabled in the MEC system, so that it may be used for application instantiation again. The detailed description of the flow is in figure 5.2.5-1.

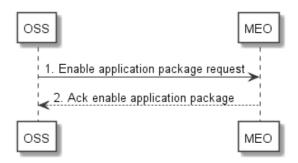


Figure 5.2.5-1: Enable application package

1) The OSS sends an enable application package request to the MEC Orchestrator.

The MEC Orchestrator processes the request and checks if the application package exists, and is disabled. If the application package is disabled, the MEC Orchestrator marks the application package as enabled in the MEC system.

The MEC Orchestrator notifies the subscribers to AppPackageStateChangeNotification of the state change of the MEC application package.

2) The MEC Orchestrator acknowledges the application package enable request.

This message flow is only supported on Mm1.

5.2.6 Delete application package

Delete application package refers to the process of removing an application package from the MEC system. The OSS initiates the delete application package message flow. The detailed description of the flow is in figure 5.2.6-1.



Figure 5.2.6-1: Delete application package

1) The OSS sends a delete application package request to the MEC Orchestrator.

The MEC Orchestrator checks whether the application package is onboarded, disabled and in use. If the application package is not onboarded, not disabled or is in use, this operation will return an error. If the application package is disabled and is not in use, the MEC Orchestrator removes the application package and its associated AppPkgInfo from the MEC system.

The MEC Orchestrator notifies the subscribers to AppPackageStateChangeNotification of the state change of the MEC application package.

2) The MEC Orchestrator acknowledges application package deletion request.

This message flow is only supported on Mm1.

5.2.7 Fetch onboarded application package

Fetch onboarded application package allows retrieving an application package, or selected files contained in a package to the OSS and the MEPM. The detailed description of the flow is in figure 5.2.7-1.



Figure 5.2.7-1: Fetch onboarded application package

1) The OSS or MEPM sends a fetch onboarded application package request to the MEC Orchestrator to fetch the content of an application package.

The MEC Orchestrator authorizes the request.

2) The MEC Orchestrator returns the application package.

5.3 Application instance lifecycle management

5.3.0 General

Message flows of application lifecycle, rules and requirements management are used to instantiate applications, terminate application instances, and operate application instances in the MEC system. The series of message flows include:

- Instantiate application.
- Terminate application instance.
- Operate application instance.

If information for MEC Federation is included in the request from OSS on Mm1, and the target system identifier in the included information for MEC Federation differs from the system identifier of the current MEC system, the procedures in clause 5.2.2.5.3 of ETSI GS MEC 040 [20] shall be followed instead of the procedures defined in the present document.

5.3.1 Application instantiation

The message flow of application instantiation is used to instantiate an application instance in the MEC system. The detailed description of the flow is in figure 5.3.1-1.

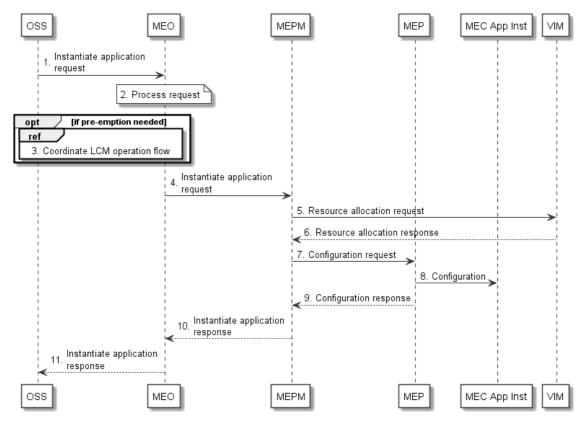


Figure 5.3.1-1: Application instantiation flow

- 1) The OSS sends an instantiate application request to the MEC Orchestrator.
- MEC Orchestrator checks the application instance configuration data, and authorizes the request. The MEC Orchestrator selects the MEC host (and corresponding MEC Platform Manager).
- 3) If the MEC Orchestrator determines that the resources required to instantiate the new application instance are insufficient at the MEC host, the MEO may suggest terminating already instantiated application instances (sets of candidate alternatives for such termination may be provided in the instantiate application request, and will otherwise be chosen by the MEO) through the coordinate LCM operation (using pre-provisioned coordination endpoint information) so that the necessary resources could be made available, see clause 5.5.1.
- NOTE 1: Any application instance termination resulting from use of the coordinate LCM operation will be performed using a separate LCM operation initiated by the MEO, with associated notifications provided to the OSS.
- 4) The MEC Orchestrator sends an instantiate application request to the MEC Platform Manager.
- 5) The MEC Platform Manager sends a resource allocation request to the Virtualisation Infrastructure Manager (VIM), with the requested resource including compute, storage, and network resources. The MEC Platform Manager will include application image information (e.g. a link to the image or an ID of the application image) in the request.
- The VIM allocates the resources according to the request of the MEC Platform Manager. And if the application image is available, the VIM loads the virtualisation container with the application image, and runs the virtualisation container and the application instance. The VIM sends resource allocation response to the MEC Platform Manager.
- NOTE 2: Optionally, if traffic redirection is realized based on NFVI mechanisms controlled by the VIM, the MEC Platform Manager further determines the need to create or update a forwarding path based on the traffic rule(s) (associated with the instantiated application), and sends a forwarding path creation or update request to the VIM. The VIM creates or updates the forwarding path according to the indication of the request and sends a forwarding path creation or update response to the MEC Platform Manager. The MEC Platform Manager associates the forwarding path with the traffic rule(s) of the instantiated application.

- NOTE 3: If traffic redirection is realized based on mechanisms internal to the data plane and controlled via Mp2, it is out of scope of the present document how traffic redirection via Mp2 during application instance creation, and during enabling, disabling or modifying a traffic rule are controlled.
- 7) The MEC Platform Manager sends configuration request to the MEC platform. In this message, the MEC Platform Manager includes the traffic rules to be configured, DNS rules to be configured, the required and optional services, and services produced by the application instance, etc.

NOTE 4: This step is only for the completeness of the flow, and will not be specified in the present document.

- 8) If provided in the configuration request, the MEC platform configures the traffic and DNS rules for the application instance accordingly. The MEC platform needs to wait until the application instance runs normally (e.g. the application instance state turns into the running state) to activate the traffic and DNS rules. After the application instance runs normally, the MEC platform provides the available service information to the application. The details of how the MEC application instance interacts with MEC platform and how the MEC platform handles services can be found in ETSI GS MEC 011 [17].
- 9) The MEC platform sends a configuration response to the MEC Platform Manager.

NOTE 5: This step is only for the completeness of the flow, and will not be specified in the present document.

- 10) The MEC Platform Manager sends an instantiate application response to the MEC Orchestrator. The MEC Platform Manager includes the information of the resources allocated to the application instance to the MEC Orchestrator.
- 11) The MEC Orchestrator sends an instantiate application response to the OSS, returning the results of the instantiation operation. The MEC Orchestrator also returns the application instance ID to the OSS if the flow is successful. Meanwhile a notification is sent to the subscribers to the application instance operational state change notification and this application package is marked in use.
- NOTE 6: Following application instance instantiation, the OSS can request the MEC Platform Manager to activate or deactivate traffic and DNS rules serving that instance, see clause 6.1 of ETSI GS MEC 010-1 [21]. That clause also describes how the OSS can configure traffic and DNS rules, which can then be activated to serve the instance. Rule activation or deactivation will trigger the MEC Platform Manager to make a request to the MEC platform to reconfigure the respective traffic and/or DNS rules for the application instance.

5.3.2 Application termination

The message flow of application instance termination is used to terminate an application instance in the MEC system. The detailed description of the flow is in figure 5.3.2-1.

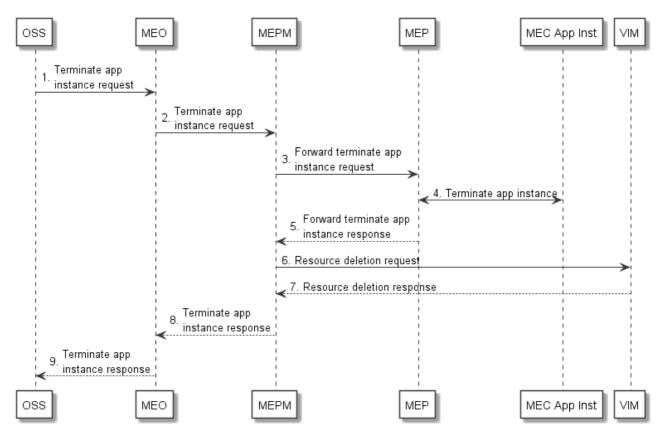


Figure 5.3.2-1: Instance Termination information flow

- 1) The OSS sends a terminate application instance request to the MEC Orchestrator. The message includes the MEC application instance ID to be terminated.
- 2) The MEC Orchestrator authorizes the request, and verifies the existence of requested instance. The MEC Orchestrator sends a terminate application instance request to the MEC Platform Manager that manages the MEC application instance to be terminated.

NOTE 1: The application instance can be terminated independent of its operational state.

The MEC Platform Manager sends a forward terminate application instance request to the MEC platform.

NOTE 2: This step is only for the completeness of the flow, and will not be specified in the present document.

- 4) If supported by the MEC application, and graceful termination is requested, the MEC platform notifies the MEC application instance of the termination event. The MEC application instance executes the actions needed before it has been terminated by the MEC platform, the actual action(s) the MEC application instance will perform for the application level termination is up to MEC application, and is out of scope of the present document. After the MEC application instance finishes application level termination, it may inform the MEC platform that it is ready to be terminated. The MEC platform may set a timer for the application level termination. After the timer expires, the MEC platform will shut down the application regardless of the progress of application level termination.
- 5) The MEC platform sends a forward terminate application instance response to the MEC Platform Manager.

NOTE 3: This step is only for the completeness of the flow, and will not be specified in the present document.

- 6) The MEC Platform Manager sends a resource deletion request to the corresponding virtualisation infrastructure manager, to terminate the virtualisation container and release the resources.
- 7) The virtualisation infrastructure manager releases the resources allocated for the application instance to be terminated. And the virtualisation infrastructure manager sends resource a deletion response to the MEC Platform Manager.
- 8) The MEC Platform Manager sends a terminate application instance response to the MEC Orchestrator.

9) The MEC Orchestrator sends a terminate application instance response to the OSS. Meanwhile a notification is sent to the subscribers to the application instance operational state change notification.

5.3.3 Application operation

This message flow is to operate (i.e. start or stop) an application instance in the MEC system. The detailed description of the flow is in figure 5.3.3-1.

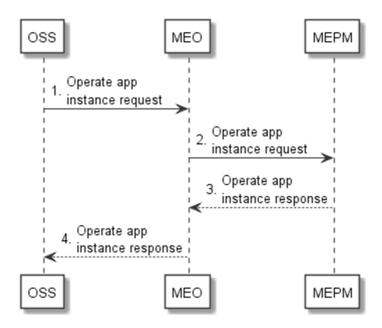


Figure 5.3.3-1: Application operation flow

- 1) The OSS sends an operate (i.e. start or stop) application request to the MEC Orchestrator.
- 2) The MEC Orchestrator forwards the operate application request to the MEC Platform Manager.
- 3) The MEC Platform Manager processes this request, and sends the result of operation on the application instance once the operation completes.
- 4) The MEC Orchestrator sends the result of application operation to the OSS.

5.4 Invoking application LCM operations

5.4.1 Introduction

The following clauses describe the general sequence for application instance lifecycle management operations that operate on application instance resource and are triggered by task resources. The operations of application instance lifecycle management are:

- Instantiate.
- Operate.
- Terminate.

These operations are provided by both, MEO and MEAO.

The MEO and MEAO can use a resource that represents an application instance LCM operation occurrence to monitor the progress of the operation.

The MEO can also subscribe to notifications sent by the MEPM when an application instance LCM operation occurrence changes its state. Further, each application LCM operation invocation triggers a granting procedure between MEPM and MEO.

The MEAO can subscribe to notifications sent by the NFVO in a MEC on NFV environment. The NFVO then notifies the MEAO on LCM operations invoked at the NFVO and on state changes. This also enables the MEC specific actions to be performed when MEC applications are managed directly via the NFVO.

Table 5.4.1-1 shows parameterization associated to above application instance lifecycle management operations.

Table 5.4.1-1: Parameterization for application instance lifecycle management operations

Operation	Precondition	Task	RequestStructure	Postcondition
Instantiate	Application instance created	instantiate	InstantiateAppRequest	Application instance in
	and in NOT_INSTANTIATED			INSTANTIATED state. Once an
	state			application is instantiated, the
				application instance is in the
				operational state STARTED.
Operate	Application instance in	operate	OperateAppRequest	Application instance still in
	INSTANTIATED state			INSTANTIATED state and
				application instance operational
				state changed.
Terminate	Application instance in	terminate	TerminateAppRequest	Application instance in
	INSTANTIATED state.			NOT_INSTANTIATED state.
	See note.			
NOTE: The application instance can be terminated independently to its operational state (STARTED or STOPPED).				

5.4.2 Lifecycle management flow with Granting Procedure

Figure 5.4.2-1 illustrates the general lifecycle management flow with granting procedure for the application lifecycle management. Placeholders in this flow allow for differentiating among the operations and are marked with double angular brackets "<<...>".

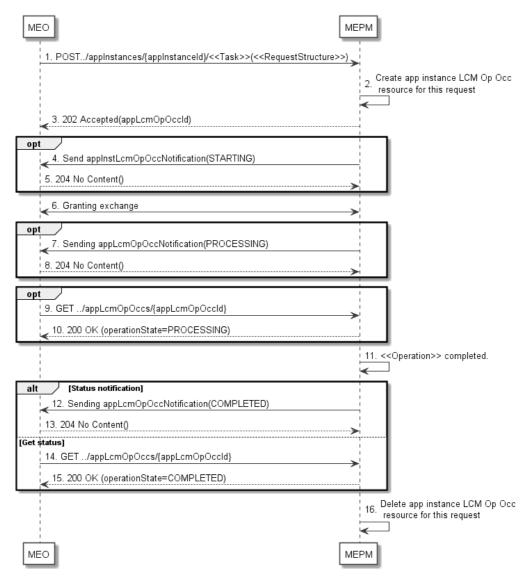


Figure 5.4.2-1: Application instance LCM operation with granting procedure

An application instance lifecycle operation, as illustrated in figure 5.4.2-1, consists of the following steps:

- 1) The MEO sends a POST request to the <<Task>> resource that represents the lifecycle operation to be executed on the application instance, and includes in the message content a data structure of type <<RequestStructure>>. The <<Task>> of the task resource and the <<RequestStructure>> depend on the operation and are described in table 5.4.1-1.
- 2) The MEPM creates an "application instance LCM operation occurrence" resource for the request.
- 3) The MEPM returns a "202 Accepted" response with an empty message content and a "Location" HTTP header that points to the new "application instance LCM operation occurrence" resource, i.e. it includes the URI of that resource which is ".../app_lcm_op_occs/{appLcmOpOccId}".

If the MEO has subscribed to receive notifications sent by the MEPM when an application instance LCM operation occurrence changes its state to "STARTING":

- 4) The MEPM sends to the MEO an application instance lifecycle management operation occurrence notification to indicate the start of the lifecycle management operation occurrence with the "STARTING" state.
- 5) The MEO returns a "204 No Content" response with an empty message content.
- 6) The MEPM and MEO exchange granting information, via either synchronous mode (see clause 5.4.3) or asynchronous mode (see clause 5.4.4). Asynchronous mode is typically used if it is expected to take some time to create the grant.

If the MEO has subscribed to receive notifications sent by the MEPM when an application instance LCM operation occurrence changes its state to "PROCESSING":

- 7) The MEPM sends to the MEO an application instance lifecycle management operation occurrence notification to indicate that the application instance LCM operation occurrence enters the "PROCESSING" state.
- 8) The MEO returns a "204 No Content" response with an empty message content.

Whilst the <<Operation>> is ongoing:

- 9) The MEO may query the "application instance LCM operation occurrence" resource to obtain information about the ongoing operation by sending a GET request to the resource that represents the application instance LCM operation occurrence.
- 10) In the response to that optional request, the MEPM returns to the MEO information of the operation, including the "PROCESSING" operation state in the "AppLcmOpOcc" resource representation.
- 11) The MEPM finishes the << Operation>>.

If the MEO has subscribed to receive notifications sent by the MEPM when an application instance LCM operation occurrence changes its state to "COMPLETED".

- 12) The MEPM sends an application instance lifecycle management operation occurrence notification to indicate the completion of the lifecycle management operation occurrence with the success state "COMPLETED".
- 13) The MEO returns a "204 No Content" response with an empty message content.

Alternatively:

- 14) The MEO may query the "application instance LCM operation occurrence" resource to obtain information about the ongoing operation by sending a GET request to the resource that represents the application instance LCM operation occurrence.
- 15) In the response to that request, the MEPM returns to the MEO information of the operation, including the "COMPLETED" operation state in the "AppLcmOpOcc" resource representation.

In clean-up:

16) The MEPM deletes the "application instance LCM operation occurrence" resource for this <<Task>>.

5.4.3 Synchronous granting procedure

Figure 5.4.3-1 illustrates the synchronous granting procedure for an application lifecycle operation.

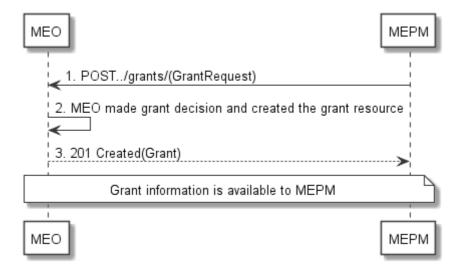


Figure 5.4.3-1: Synchronized granting procedure for application instance LCM operation

Granting with synchronous response, as illustrated in the figure 5.4.3-1, consists of the following steps:

- The MEPM sends a POST request to the "Grants" resource with a "GrantRequest" data structure in the message content.
- 2) The MEO makes the granting decision, and creates a new "Individual grant" resource.
- 3) The MEO returns to the MEPM a "201 Created" response with a "Grant" data structure in the message content and a "Location" HTTP header that points to the new "Individual grant" resource.

5.4.4 Asynchronous granting procedure

Figure 5.4.4-1 illustrates the asynchronous granting procedure for an application lifecycle operation.

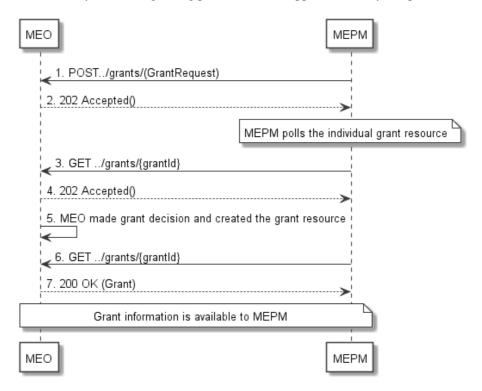


Figure 5.4.4-1: Asynchronous granting procedure for application instance LCM operation

Granting with asynchronous response, as illustrated in figure 5.4.4-1, consists of the following steps:

- 1) The MEPM sends a POST request to the "Grants" resource with a "GrantRequest" data structure in the message content.
- 2) The MEO sends an Accepted response with return code 202 that contains the resource URI of the to-be-created "Individual grant" resource in the "Location" header.
- 3) MEPM may query the status of granting process via the GET method.
- 4) MEO sends an accepted response with return code 202 to indicate that the granting decision has not been made.
- 5) The MEO makes the granting decision, and creates a new "Individual grant" resource.
- 6) The MEPM may query the status of granting process via GET method.
- 7) This time the MEO responds with the return code 200 to confirm the grant.

5.4.5 Application LCM Operation Intervention

This clause describes how a client can intervene with an application LCM operation. For instance a cancel intervention can be initiated by the MEO if, for example, a MEPM is deemed to be making insufficient progress with an ongoing application instantiation LCM operation. Specifically three client invoked operations are supported:

- Cancel: to stop the execution of an ongoing application LCM operation, which is in PROCESSING state, before it can be successfully completed. Once stopped, the application LCM operation transits into the FAILED_TEMP state which allows root cause analysis, possible fixing of the root cause, followed by retrying, or finally failing of the operation.
- Retry: to retry an application LCM operation that has entered FAILED_TEMP state, either through an explicit cancel, or because automatic retry attempts by the server have failed.
- Fail: to permanently fail an application LCM operation that has entered FAILED_TEMP state, since it is deemed that the operation cannot be recovered.

The state and state transitions supported by the MEO/MEPM are illustrated in figure 5.4.5-1, noting that STARTING state and the Grant operation are only applicable to Mm3. Transitions labelled with underlined text represent error handling operations; other transitions represent conditions.

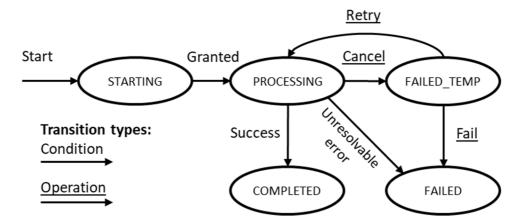


Figure 5.4.5-1: States of an application lifecycle management operation occurrence

Table 5.4.5-1 shows parameterization associated to above application instance lifecycle management operation interventions.

Table 5.4.5-1: Parameterization for application instance LCM operation interventions

Operation	Precondition	Task	RequestStructure	Postcondition
Cancel	Application LCM operation in	cancel	CancelMode	Application LCM operation in
	PROCESSING state.			FAILED_TEMP state.
Retry	Application LCM operation in FAILED_TEMP state.	retry		If successful, application LCM operation transitions to COMPLETED state, otherwise it remains in FAILED_TEMP state.
Fail	Application LCM operation in FAILED state.	fail	n/a	Application instance in FAILED state.

The cancel application LCM operation flow is illustrated in figure 5.4.5-2.



Figure 5.4.5-2: Flow of cancelling an application LCM operation in "PROCESSING" state

The application LCM operation cancellation process for an operation in "PROCESSING" state, as illustrated in figure 5.4.5-2, consists of the following steps in the case of the MEO acting as client and the MEPM as the server:

- 1) The MEO sends a cancel request to the "application instance LCM operation occurrence" resource at the MEPM. The request includes indication of whether forceful or graceful cancellation is to be performed.
- 2) The MEPM returns a "202 Accepted" response.
- 3) The MEPM processes the cancellation request either gracefully or forcefully, which may take some time.
- 4) Once the cancellation has completed, the MEPM sends an application instance lifecycle management operation occurrence notification to indicate that the application instance LCM operation occurrence has entered the FAILED_TEMP state.
- 5) The MEPM returns a "204 No Content" response.

The retry application LCM operation flow is illustrated in figure 5.4.5-3.

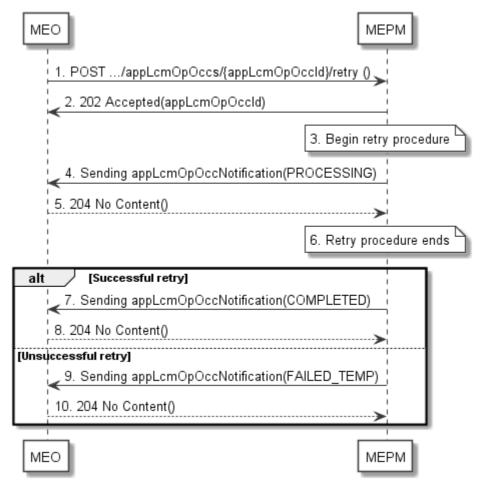


Figure 5.4.5-3: Flow of retrying an application LCM operation in "FAILED_TEMP" state

The application LCM operation retry process for an operation in "FAILED_TEMP" state, as illustrated in figure 5.4.5-3, consists of the following steps in the case of the MEO acting as client and the MEPM as the server:

- The MEO sends a retry request to the "application instance LCM operation occurrence" resource at the MEPM.
- 2) The MEPM returns a "202 Accepted" response.
- 3) The MEPM processes the retry request, which may take some time. When performed over Mm3, or Mm3*, retry shall operate with the bounds of the Grant for the LCM operation.
- 4) The MEPM sends an application instance lifecycle management operation occurrence notification to indicate that the application instance LCM operation occurrence has entered the PROCESSING state.
- 5) The MEO returns a "204 No Content" response.
- 6) The MEPM finishes the retry procedure.
- 7) On successful retry, the MEPM sends an application LCM operation occurrence notification to indicate successful completion of the operation.
- 8) The MEO returns a "204 No Content" response.
- 9) On unsuccessful retry, MEPM sends an application LCM operation occurrence notification to indicate an intermediate error (retry failed) of the operation.
- 10) The MEO returns a "204 No Content" response.

The fail application LCM operation flow is illustrated in figure 5.4.5-4.




Figure 5.4.5-4: Flow of failing an application LCM operation in "FAILED_TEMP" state

The application LCM operation failure process for an operation in "FAILED_TEMP" state, as illustrated in figure 5.4.5-4, consists of the following steps in the case of the MEO acting as client and the MEPM as the server:

- 1) The MEO sends a fail to the "application instance LCM operation occurrence" resource at the MEPM.
- 2) The MEPM returns a "202 Accepted" response.
- 3) The MEPM processes the fail request and marks the operation as failed.
- 4) The MEPM sends an application instance lifecycle management operation occurrence notification to indicate the final failure of the application instance LCM operation occurrence, which enters FAILED state.
- 5) The MEPM returns a "204 No Content" response.

5.5 Coordination operations

5.5.1 Coordinate LCM operation

This message flow is used to request coordination of an LCM operation in the MEC system. The detailed description of the flow is in figure 5.5.1-1.

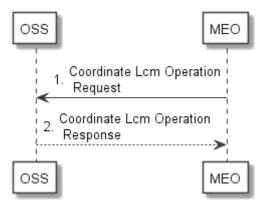


Figure 5.5.1-1: Coordinate LCM operation flow

- 1) The MEO sends the CoordinateLcmOperation request to the OSS identifying an application instance and the LCM operation that is requested.
- 2) The OSS sends the CoordinateLcmOperation response with an indication of whether or not to resume the LCM operation execution.

As an example of the use of the coordination of an LCM operation in the MEC system, figure 5.5.1-2 provides the message flow to select a set of application instances that can be terminated in order to allow the instantiation of a new, typically higher-priority application during a resource shortage.

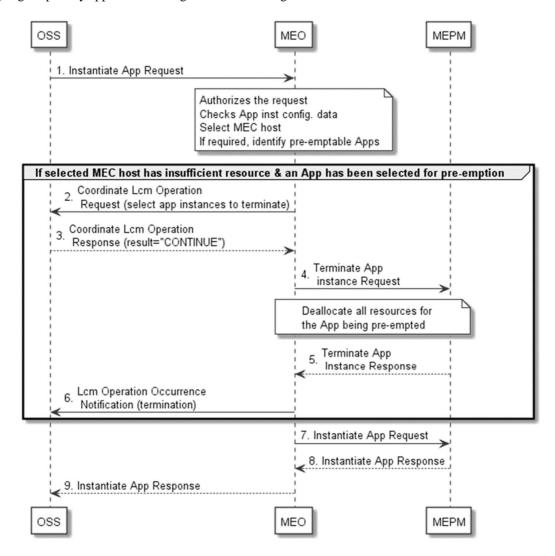


Figure 5.5.1-2: Application instantiation flow with pre-emption

- 1) The OSS sends an instantiate application request to the MEC Orchestrator, reference clause 5.3.1 step 1, optionally including pre-emption information, reference clause 5.3.1 step 2.
- 2) MEC Orchestrator processes the request, reference clause 5.3.1 step 2. Then if the selected MEC host has insufficient resources and one or more applications have been selected for pre-emption from the candidates in the instantiate application request (if provided), or from candidates deemed suitable by the MEO, the MEO sends to the OSS coordination endpoint a CoordinateLcmOperation request that solicits the OSS to select the application instance(s) for termination.

NOTE: Coordination endpoint information optionally provided in the instantiation request overrides preprovisioned coordination endpoint information.

- 3) The OSS sends the CoordinateLcmOperation response with an indication to continue the termination.
- 4) The MEC Orchestrator sends a terminate application instance request to the MEC Platform Manager that manages the MEC application instance to be terminated, reference clause 5.3.2 step 2.
- 5) The MEC Platform Manager sends a terminate application instance response to the MEC Orchestrator having completed steps 3 to 7 of clause 5.3.2.
- 6) The MEC Orchestrator notifies the OSS of the successful termination.

- 7) The MEC Orchestrator sends an instantiate application request to the MEC Platform Manager.
- 8) The MEC Platform Manager sends an instantiate application response to the MEC Orchestrator having completed steps 3 to 7 of clause 5.3.1.
- 9) The MEC Orchestrator sends an instantiate application response to the OSS and performs the additional steps indicated in step 9 of clause 5.3.1.

5.6 Application package management for NFV

5.6.1 General

Message flows of application package management for NFV are used to make application package available to the NFV, delete the application package from the NFV, query information of one or more application packages on-boarded in the NFV, or fetch an on-boarded application package from the NFV. The series of message flows include:

- On-board application package to NFV
- Query application package information in NFV
- Disable application package in NFV
- Enable application package in NFV
- Fetch application package in NFV

The message flows for these operations are all presented in two variants:

- Trigger from OSS to MEAO, where MEAO calls NFVO via Mv1 reference point (e.g. on-boarding indirectly from OSS through MEAO to NFVO).
 - If information for MEC Federation is included in the request from OSS on Mm1, and the target system identifier in the included information for MEC Federation differs from the system identifier of the current MEC system, the procedures in clause 5.2.2.5.2 of ETSI GS MEC 040 [20] shall be followed instead of the procedures defined in the present document, with the consideration that the MEO#1 corresponds to MEAO in this clause.
- Trigger from OSS to NFVO, where MEAO receives a notification from NFVO via Mv1 reference point (e.g. on-boarding from OSS to NFVO directly).

5.6.2 On-board application package to NFV

The message flow of on-board application package to NFV is used to make MEC application package available to the NFV, which is executed before an application is instantiated. The actual time to execute this message flow is dependent on implementation. On-board application package to NFV utilizes the API defined in the specifications of ETSI GS NFV-IFA 013 [15] and ETSI GS NFV-SOL 005 [i.7] to on-board an application package as a VNF package to the NFV.

The detailed description of the message flows are in figures 5.6.2-1 and 5.6.2-2.

Figure 5.6.2-1 illustrates the message flow of on-boarding application package from OSS through MEAO to NFVO.

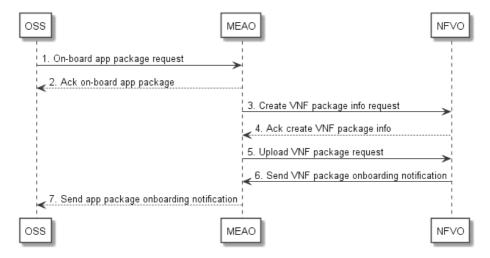


Figure 5.6.2-1: On-board application package through MEAO

- 1) In order to on-board an application package to NFV, the OSS sends an on-board application package request to the MEAO using the API defined for OSS to on-board an application package on Mm1 reference point.
- 2) After receiving the on-boarding application from the OSS, the MEAO sends an acknowledgement to the OSS and starts the process of on-boarding application package to NFV.
- 3) The MEAO may create an appPkgId and sends a create VNF package info request to the NFVO.
- 4) The NFVO creates the VNF package info, and sends an acknowledgement to the create VNF package info request back to the MEAO with a unique VNF package ID.
- 5) In order for NFVO to understand application package as a VNF package, either a complex conversion including signature would be necessary or the formats need to be identical. It is out of scope of the present document how this is achieved. The MEAO sends an upload VNF package request to the NFVO to on-board the package according to the formats specified in ETSI GS NFV-SOL 004 [18].
- 6) The NFVO checks the VNF package and related status information. The NFVO sends the VNF package onboarding notification to the MEAO if it subscribes to receiving such notification. Once the upload VNF software image process completes, the NFVO sends to the MEAO another VNF package onboarding notification to indicate the completion of uploading procedure.

The MEAO maps the vnfPkgId to the appPkgId. It is possible for MEAO to use the vnfPkgId as the appPkgId directly.

States of the onboarded application package are volatile values and may need to change due to LCM operations. The MEAO may maintain the state values of an onboarded package. The MEAO may optionally cache VnfPkgInfo and maps the states of the VnfPkgInfo to the corresponding state attributes of AppPkgInfo. It may update the cached AppPkgInfo accordingly.

The MEAO maps VnfPkgInfo to the AppPkgInfo and may update and cache AppPkgInfo locally.

7) The MEAO sends to the OSS the application package onboarding notification with the onboarding status information.

Figure 5.6.2-2 illustrates the message flow of on-boarding application package as VNF package from OSS to NFVO directly.

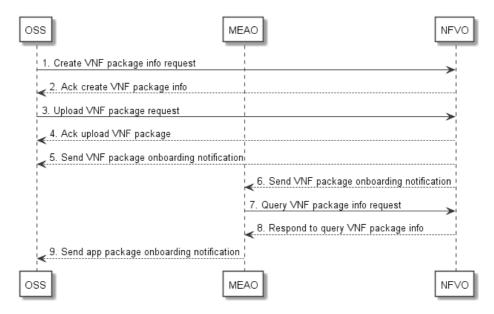


Figure 5.6.2-2: On-board application package as VNF package to NFVO directly

- 1) The OSS sends a create VNF package info request to the NFVO on Os-Ma-nfvo reference point.
- 2) After the VNF package info is created, the NFVO sends an acknowledgement of the create VNF package info request to the OSS.
- 3) The OSS sends an upload VNF package request to the NFVO to on-board an application package to the NFV, in which the MEC application package is attached as a VNF package.
- 4) The NFVO acknowledges to the OSS the upload VNF package request on Os-Ma-nfvo reference point and prepares uploading NFV package.
- 5) The NFVO sends the VNF package onboarding notification to the OSS on Os-Ma-nfvo reference point.
- 6) The NFVO sends the VNF package onboarding notification to the MEAO on Mv1 reference point if MEAO subscribes to receiving such notification.
 - The NFVO checks the VNF package and other attributes, and then upload VNF package. The NFVO allocates a unique VNF package ID for the on-boarded VNF package and related status information.
 - Once the upload VNF software image process completes, the NFVO sends to the MEAO another VNF package onboarding notification to indicate the completion of uploading procedure.
- 7) The MEAO may send a query VNF package information request to NFVO to acquire more information about the application package onboarded as VNF package.
- 8) The NFVO sends a response to the query VNF package information request.
- 9) The MEAO reads the VNF package information including VNF package states, and other attributes. The MEAO may query the NFVO for MEC-related non-MANO artifacts attached to the VNF package.
 - The MEAO then maps them to the AppPkgInfo and AppD. The MEAO may update and cache AppPkgInfo and AppD locally.
 - The MEAO sends to the OSS the application package onboarding notification with the onboarding status information.

5.6.3 Query application package information in NFV

Query application package allows returning the information contained in an application package, such as the location of the application descriptor (i.e. a vnfd in the vnf package), the state information of application package onboarded as VNF package, etc.

The detailed description of message flows are shown in figures 5.6.3-1 and 5.6.3-2.

Figure 5.6.3-1 illustrates the message flow of query application package information by the OSS through MEAO to NFVO. This message flow can be used for OSS to obtain the application package information, such as onboarding state, usage state, etc. of the application package being onboarded as a VNF package. It can also be used for OSS to acquire the application requirements, traffic redirection rules and DNS rules in the AppD that it needs to configure the MEC platform to run the application as a VNF instance.

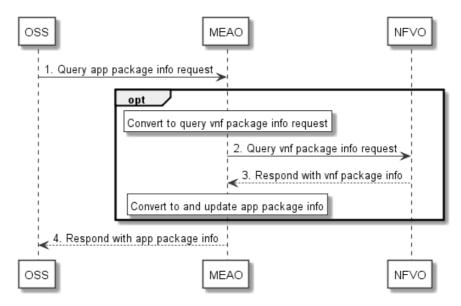


Figure 5.6.3-1: Query application package information through MEAO

1) The OSS sends the query application package information request, which may include a filter, to the MEAO via the APM API of Mm1 reference point to acquire the application package information including AppD.

Optionally, if the MEAO does not cache the latest application package information, the following steps are executed:

- 2) The MEAO converts this query application package information request to the query VNF package information request format, and then sends a query VNF package information request to the NFVO on the API of Mv1 reference point to query the information of an application package on-boarded as a VNF package. This API is defined in the specifications of ETSI GS NFV-IFA 013 [15] and ETSI GS NFV-SOL 005 [i.7]. Otherwise, the MEAO responds to the OSS with the cached application package information.
- 3) The NFVO authorizes the request, and returns to the MEAO the information related to the on-boarded VNF package(s) that matches the filter in the query VNF package information request.
 - If the MEAO receives the VNF package information in the response to query VNF package information request, it converts the VNF package information according to the AppPkgInfo format, updates and caches the application package information.

Finally, the following step is executed:

4) The MEAO responds to the OSS with the application package information.

Figure 5.6.3-2 illustrates the message flow of query application package (as VNF package) information directly through NFVO on the API over the Os-Ma-nfvo reference point. Refer to ETSI GS NFV-IFA 013 [15] for query VNF package information operation in detail.

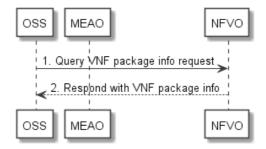


Figure 5.6.3-2: Query application package information in VNF package through NFVO directly

5.6.4 Disable application package in NFV

Disabling application package refers to the process of marking an application package on-boarded as a VNF package to be disabled in the NFVO, so that it is not possibly used for new VNF instance creation. Disable application package in NFV utilizes the API defined in the specifications of ETSI GS NFV-IFA 013 [15] and ETSI GS NFV-SOL 005 [i.7] to disable an application package on-boarded as a VNF package.

The detailed description of message flows are shown in figures 5.6.4-1 and 5.6.4-2.

Figure 5.6.4-1 illustrates the message flow of disable application package on-boarded as VNF package through the MEAO.

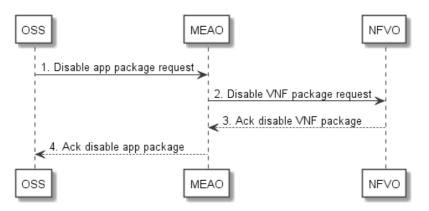


Figure 5.6.4-1: Disable application package through MEAO

- 1) The OSS sends a disable application package request to the MEAO.
- 2) The MEAO sends the disable VNF package request to the NFVO.

The NFVO processes the request of disable VNF package, checking if the VNF package exists and is enabled. If the VNF package is enabled, the NFVO marks this VNF package as disabled. The NFVO notifies the subscribers with VnfPackageStateChangeNotification about the state change of this VNF package.

- 3) The NFVO sends to the MEAO an acknowledgement to the disable VNF package request.
- 4) After receiving the acknowledgement, the MEAO updates the AppPkgInfo, and sends to the OSS an acknowledgement to the disable application package request. The MEAO notifies the subscribers with AppPackageStateChangeNotification about the state change of this application package.

Figure 5.6.4-2 illustrates the message flow of disable application package onboarded as VNF package through the NFVO directly.

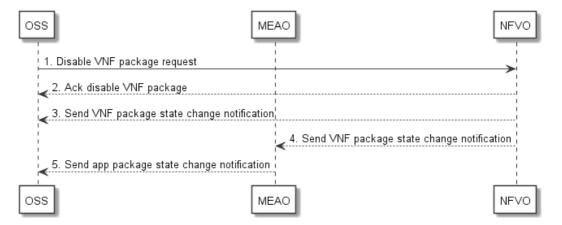


Figure 5.6.4-2: Disable application package through NFVO directly

- 1) The OSS sends a disable VNF package request to the NFVO.
- 2) The NFVO processes the request of disable VNF package, checking if the VNF package exists and is enabled, and then marking this VNF package as disabled. The NFVO sends to the OSS an acknowledgement to the disable VNF package request. The NFVO notifies the subscribers about the state change of this VNF package.
- 3) The NFVO sends to the OSS the VnfPackageStateChangeNotification for the state change of the VNF package.
- 4) The NFVO sends to the MEAO the VnfPackageStateChangeNotification for the state change of the VNF package.
- 5) After receiving this notification, the MEAO sends to the OSS a notification about the application package state change.

5.6.5 Enable application package in NFV

Enabling an application package refers to the process of marking an application package on-boarded as a VNF package to be enabled in the NFVO, so that it may be used for instance creation again. Enable application package in NFV utilizes the API defined in the specifications of ETSI GS NFV-IFA 013 [15] and ETSI GS NFV-SOL 005 [i.7] to enable an application package on-boarded as a VNF package.

The detailed description of message flows is shown in figures 5.6.5-1 and 5.6.5-2.

Figure 5.6.5-1 illustrates the message flow of enable application package on-boarded as VNF package through the MEAO.

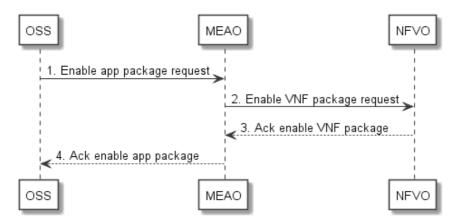


Figure 5.6.5-1: Enable application package through MEAO

- 1) The OSS sends an enable application package request to the MEAO.
- 2) The MEAO sends the enable VNF package request to the NFVO.

The NFVO processes the request of enable VNF package, checking if the VNF package exists, and is disabled. If the VNF package is disabled, the NFVO marks the VNF package as enabled. The NFVO notifies the subscribers to VnfPackageStateChangeNotification about the state change of this VNF package.

- 3) The NFVO sends to the MEAO an acknowledgement to the enable VNF package request.
- 4) After receiving this acknowledgement, the MEAO updates the AppPkgInfo, and sends to the OSS an acknowledgement to the enable application package request. The MEAO notifies the subscribers to AppPackageStateChangeNotification about the state change of this application package.

Figure 5.6.5-2 illustrates the message flow of enable application package onboarded as VNF package through the NFVO directly.

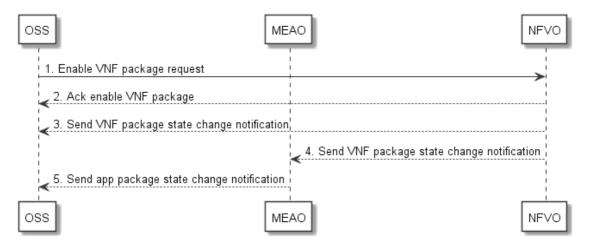


Figure 5.6.5-2: Enable application package through NFVO directly

- 1) The OSS sends an enable VNF package request to the NFVO.
- 2) The NFVO processes the request of enable VNF package, checking if the VNF package exists and is disabled, and then marking this VNF package as enabled. The NFVO sends to the OSS an acknowledgement to the enable VNF package request. The NFVO notifies the subscribers about the state change of this VNF package.
- The NFVO sends to the OSS the VnfPackageStateChangeNotification for the state change of the VNF package.
- 4) The NFVO sends to the MEAO the VnfPackageStateChangeNotification for the state change of the VNF package.
- 5) After receiving this notification, the MEAO sends to the OSS a notification about the application package state change.

5.6.6 Delete application package in NFV

Delete application package in NFV refers to the process of removing an application package on-boarded as a VNF package in NFV. Delete application package in NFV utilizes the API defined in the specifications of ETSI GS NFV-IFA 013 [15] and ETSI GS NFV-SOL 005 [i.7] to delete an application package on-boarded as a VNF package to the NFV.

The detailed description of message flows is shown in figures 5.6.6-1 and 5.6.6-2.

Figure 5.6.6-1 illustrates the message flow of delete application package initiated by OSS through MEAO.

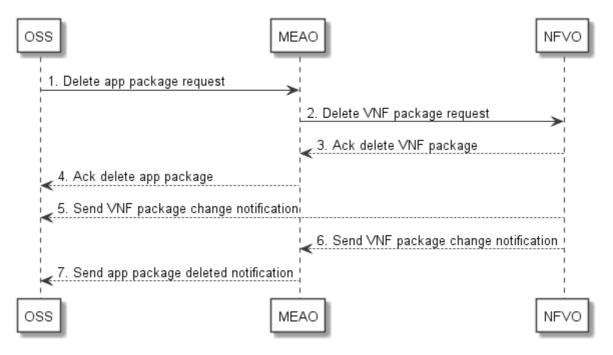


Figure 5.6.6-1: Delete application package through MEAO

- 1) The OSS sends a delete application package request to the MEAO.
- 2) After receiving the delete application package request, the MEAO checks whether the application package is onboarded, disabled and in use. If the application package is not disabled or is in use, the MEAO returns to the OSS an error for this operation.
 - If the application package is disabled and is not in use, the MEAO sends a delete VNF package request to the NFVO to delete the application package on-boarded as a VNF package.
- 3) The NFVO processes this delete request.
 - The NFVO checks whether the VNF package is on-boarded, disabled and in use. If the VNF package is not disabled or is in use, the NFVO returns to the MEAO an error for this operation. If the VNF package is disabled and is not in use, the NFVO sends to the MEAO an acknowledgement to the request and removes the VNF package from the NFV.
- 4) After receiving the acknowledgement, the MEAO sends to the OSS an acknowledgement to the delete application package request.
- 5) After the VNF package has been deleted, the NFVO sends to the OSS a VnfPackageChangeNotification about the state change of this VNF package.
- 6) The NFVO sends to the MEAO a VnfPackageChangeNotification about the state change of this VNF package.
- 7) The MEAO deletes the AppPkgInfo associated to this application package, and sends to the OSS an application package deleted notification.

Figure 5.6.6-2 illustrates the message flow of delete application package onboarded as VNF package through the NFVO directly.

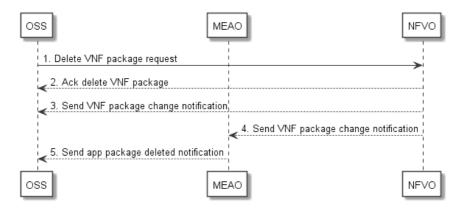


Figure 5.6.6-2: Delete application package through NFVO

- 1) The OSS sends a delete VNF package request to the NFVO.
- 2) The NFVO sends to the OSS an acknowledgement to the delete VNF package request. Meanwhile the NFVO processes this delete request.

The NFVO checks whether the VNF package is on-boarded, disabled and in use. If the VNF package is not disabled or is in use, this operation will return an error. If the VNF package is disabled and is not in use, the NFVO sends to the OSS an acknowledgement to the request and removes the VNF package from the NFV.

- 3) After the VNF package has been deleted, the NFVO sends to the OSS a VnfPackageChangeNotification about the state change of this VNF package.
- 4) The NFVO sends to the MEAO a VnfPackageChangeNotification about the state change of this VNF package.
- 5) The MEAO may delete the AppPkgInfo for this application package if it exists, and sends to the OSS an application package deleted notification.

5.6.7 Fetch on-boarded application package from NFV

Fetch on-boarded application package in NFV to the MEAO allows retrieving an application package, or selected files contained in a package on-boarded as a NFV package in NFVO. This procedure utilizes the API defined in the specifications of ETSI GS NFV-IFA 013 [15] and ETSI GS NFV-SOL 005 [i.7] to fetch an application package on-boarded as a VNF package.

The detailed description of the flow is in figure 5.6.7-1.

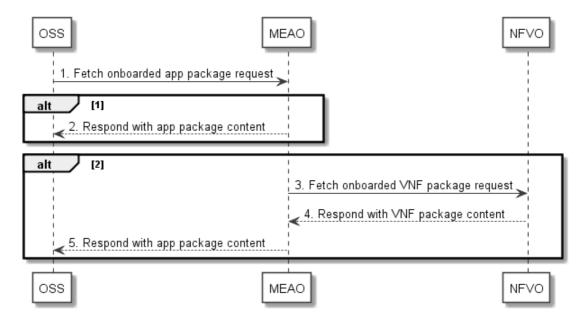


Figure 5.6.7-1: Fetch on-boarded application package through MEAO

1) The OSS sends to the MEAO a fetch on-boarded application package request.

If the application package content is cached locally, the following step is executed:

2) After receiving a fetch on-boarded application package request, the MEAO returns to the OSS the application package content which is cached locally.

Alternatively, if the application content is not cached locally, the following steps are executed:

- The MEAO sends a fetch on-boarded VNF package request to the NFVO to fetch the content of a VNF package.
- 4) The NFVO authorizes the request, and returns the VNF package to the MEAO.
- 5) Possibly necessary conversion steps and signing of the package are out of scope for the present document. The MEAO returns the application package to the OSS.

Figure 5.6.7-2 illustrates the message flow of fetching an onboarded VNF package of MEC application directly from NFVO on the API over the Os-Ma-nfvo reference point. This procedure is only between the OSS and the NFVO without involving the MEAO. Refer to ETSI GS NFV-IFA 013 [15] and ETSI GS NFV-SOL 005 [i.7] details of the fetch VNF package operation and its steps.



Figure 5.6.7-2: Fetch on-boarded VNF package of MEC application through NFVO directly

5.7 Application lifecycle, rule and requirement management for NFV

5.7.1 General

Message flows of application lifecycle, rule and requirement management for MEC in NFV are used to instantiate application as a VNF, terminate application instance as a VNF, operate application instance as a VNF and configure an application instance as a VNF in NFV. The series of message flows include:

- Instantiate application in NFV.
- Terminate application in NFV.
- Operate application in NFV.
- Configure application in NFV.

The message flows for these operations are all presented in two variants:

• Trigger from OSS to MEAO, where MEAO calls NFVO via Mv1 reference point (e.g. instantiate indirectly from OSS through MEAO to NFVO).

If information for MEC Federation is included in the request from OSS on Mm1, and the target system identifier in the included information for MEC Federation differs from the system identifier of the current MEC system, the procedures in clause 5.2.2.5.3 of ETSI GS MEC 040 [20] shall be followed instead of the procedures defined in the present document, with the consideration that the MEO#1 corresponds to MEAO in this clause.

• Trigger from OSS to NFVO, where MEAO receives a notification from NFVO via Mv1 reference point (e.g. instantiate from OSS to NFVO directly).

5.7.2 Instantiate application in NFV

The message flows of instantiate application in NFV are used to instantiate an application instance as a VNF via NFV APIs defined in the specifications of ETSI GS NFV-SOL 005 [i.7]. Refer to ETSI GS NFV-IFA 013 [15], ETSI GS NFV-IFA 007 [i.3] and ETSI GS NFV-SOL 016 [i.9] for details.

Figure 5.7.2-1 illustrates a message flow of instantiating an application as a VNF through MEAO.

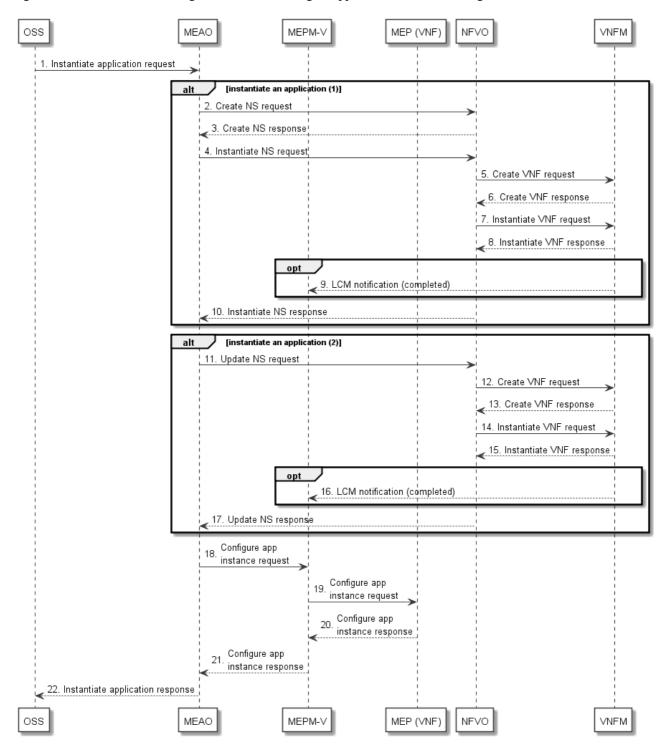


Figure 5.7.2-1: Instantiate application in NFV through MEAO

1) The OSS sends an instantiate application request message to the MEAO for instantiating an application instance on Mm1 after the application package has been onboarded as a VNF package to the NFVO.

The MEAO checks whether the application is instantiated or not. If a NS has not been created, the following steps are executed:

NOTE 1: The details about how to create NSD and onboard NSD to NFVO are not provided in present document.

- 2) The MEAO sends on Mv1 a create NS request to the NVFO to create a NS.
- 3) After the NS is created, the NFVO sends a create NS response to the MEAO on Mv1.
- 4) The MEAO sends to the NFVO the instantiate NS request on Mv1 for creating a VNF for the application and instantiating it.
- 5) The NFVO sends a create VNF instance request to the VNFM.
- 6) After a VNF instance is created, the VNFM sends a create VNF response to the NFVO.
- 7) The NFVO sends an instantiate VNF operation request to the VNFM for instantiating a VNF for the application.
- 8) After the VNF is instantiated, the VNFM sends a response to the NFVO.

NOTE 2: Refer to ETSI GS NFV-SOL 003 [7] and ETSI GS NFV-IFA 007 [i.3] for details on steps 5 to 8.

- 9) Optionally, if the MEMP-V subscribes the LCM notification with the VNFM, the VNFM sends a notification (completed) for VNF instantiation to the MEPM-V over Mv2.
- 10) When receiving the confirmation of the VNF instantiated for the application, the NFVO sends a response to the MEAO on Mv1. The MEAO updates the AppInstanceInfo for the new instantiated application.

Alternatively, if a NS has been instantiated, the following steps are executed:

- 11) The MEAO sends an update NS operation request message to the NVFO on Mv1 to instantiate a VNF instance for the application and update the existing NS to include the VNF instance.
- 12) The NFVO sends a create VNF instance request to the VNFM.
- 13) After a VNF instance is created, the VNFM sends a create VNF response to the NFVO.
- 14) The NFVO sends an instantiate VNF operation request to VNFM for instantiating the VNF instance of the application.
- 15) After the VNF instance is instantiated, the VNFM sends a response to the NFVO.

NOTE 3: Refer to ETSI GS NFV-SOL 003 [7] and ETSI GS NFV-IFA 007 [i.3] for details on steps 12 to 15.

- 16) Optionally, if the MEMP-V subscribes the LCM notification with the VNFM, the VNFM sends a notification (completed) for VNF instantiation to the MEPM-V on Mv2.
- 17) When receiving the confirmation of the VNF instance instantiated, the NFVO sends a response message to the MEAO. The MEAO updates the AppInstanceInfo for the application instance.

After the application is confirmed being instantiated as a VNF, the following steps are executed for sending configuration information:

- 18) The MEAO sends the configure application instance request with required configuration parameters to MEPM-V over Mm3*.
- 19) The MEPM-V forwards the configuration request to the MEP (VNF) to configure the traffic rules, DNS rules, etc. for the application instance.
- 20) After the configuration is completed, the MEP (VNF) sends a configure application instance response to the MEPM-V.
- 21) The MEPM-V sends the configure application instance response to the MEAO.

NOTE 4: Refer to the clause 5.3.1 of the present document about the similar application configuration procedure for steps 18 to 21.

Finally, the following step is executed:

22) The MEAO sends the instantiate application response to the OSS.

Figure 5.7.2-2 illustrates a message flow of instantiating an application as a VNF through NFVO directly.

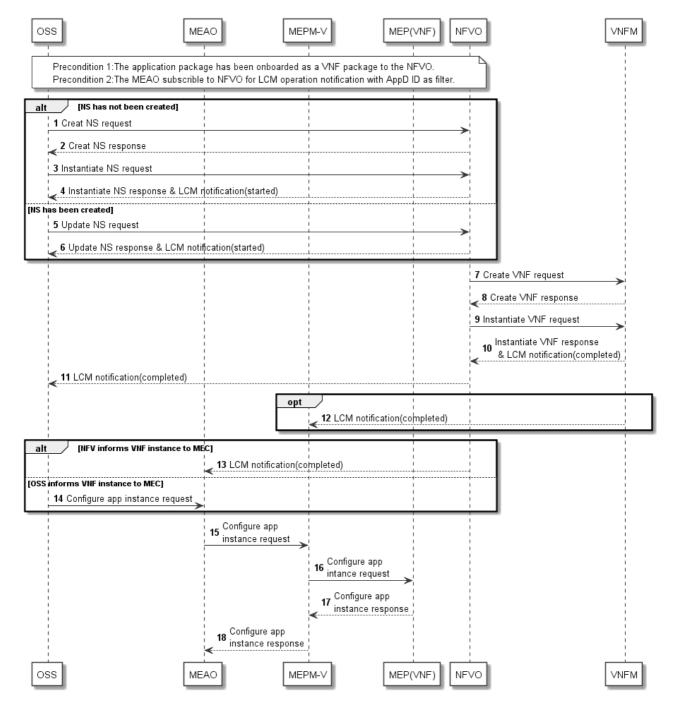


Figure 5.7.2-2: Instantiate application in NFV through NFVO directly

PRECONDITIONS:

- The application has been onboarded as a VNF package to the NFVO.
- The MEAO has subscribed to NFVO for LCM operation notification with AppD ID as filter.

If a NS has not been created, the following steps are executed:

- 1) The OSS sends a create NS request to the NVFO to create a NS.
- 2) After the NS is created, the NFVO sends a create NS response to the OSS.
- 3) The OSS sends to the NFVO the instantiate NS request for creating a VNF for the application and instantiating it.
- 4) The NFVO sends an instantiate NS response and an LCM notification (started) to the OSS.

Alternatively, if a NS has been instantiated, the following steps are executed:

- 5) The OSS sends an update NS operation request message to the NFVO to instantiate a VNF instance for the application and update the existing NS to include the VNF instance.
- 6) The NFVO sends an update NS response and an LCM notification (started) to the OSS. Refer to ETSI GS NFV-SOL 005 [i.7] and ETSI GS NFV-IFA 013 [15] for detail on steps 1 to 6.

Subsequently, the following steps are executed for instantiation VNF instance:

- 7) The NFVO sends a create VNF instance request to the VNFM.
- 8) After a VNF instance is created, the VNFM sends a create VNF response to the NFVO.
- 9) The NFVO sends an instantiate VNF operation request to the VNFM for instantiating a VNF for the application.
- 10) The VNFM sends a response to the NFVO. After the VNF is instantiated, the VNFM sends an LCM notification (completed) to the NFVO. Refer to ETSI GS NFV-SOL 003 [7] and ETSI GS NFV-IFA 007 [i.3] for detail on steps 7 to 10.
- 11) The NFVO sends an LCM notification (completed) to the OSS.
- 12) Optionally, if the MEMP-V subscribes the LCM notification with the VNFM, the VNFM sends a notification (completed) for VNF instantiation to the MEPM-V over Mv2.

If the NFVO provides VNF instance information to MEAO, the following step is executed:

13) The NFVO sends a notification (completed) for VNF instantiation to the MEAO over Mv1. In this notification, the NFVO provides the instantiated VNF information including VNF instance identifier and location information to MEAO.

Alternatively, if the OSS provides VNF instance information to MEAO, the following step is executed:

14) The OSS sends a configure application instance request to the MEAO over Mm1. In this request, the OSS provides the instantiated VNF information including VNF instance identifier and location information to MEAO.

Subsequently, the following steps are executed for sending configuration information:

- 15) The MEAO determines the MEPM-V, which manages the MEP to which the instantiated application as VNF instance intent to associate, according to the VNF instance location information. The MEAO sends the configure application instance request with required configuration parameters to MEPM-V over Mm3*. The MEAO can send configure application instance request directly if the MEAO has cached the application package information locally. Otherwise, the MEAO shall acquire application package information from NFVO firstly. Refer to figure 5.6.3-1 in clause 5.6.3 of the present document about the similar Query application package information procedure.
- 16) The MEPM-V forwards the configuration request to the MEP (VNF) to configure the traffic rules, DNS rules, etc. for the application instance.

NOTE 5: This step is only for the completeness of the flow, and will not be specified in the present document.

17) After the configuration is completed, the MEP (VNF) sends a configure application instance response to the MEPM-V.

NOTE 6: This step is only for the completeness of the flow, and will not be specified in the present document.

18) The MEPM-V sends the configure application instance response to the MEAO.

5.7.3 Terminate application in NFV

The message flow of application termination in NFV is to terminate an application instance in MEC system and delete the resources of the VNF instance related to the application via NFV APIs defined in the specifications of ETSI GS NFV-IFA 013 [15], ETSI GS NFV-IFA 007 [i.3], ETSI GS NFV-SOL 003 [7] and ETSI GS NFV-SOL 005 [i.7].

Figure 5.7.3-1 illustrates the message flow of terminate an application instance through MEAO or MEMP-V.

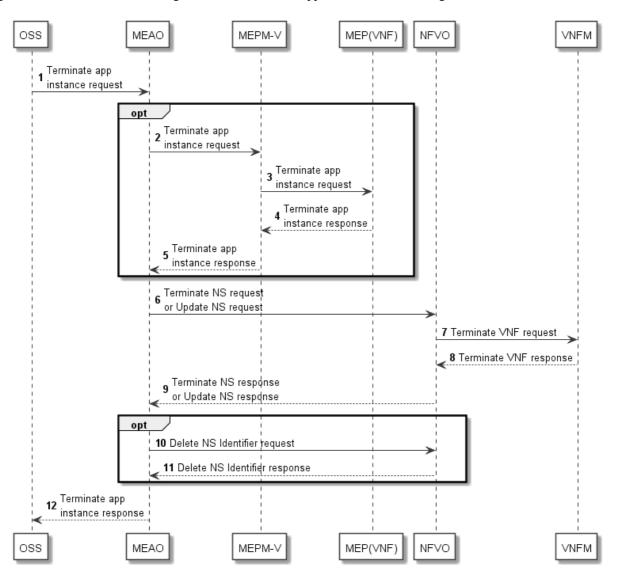


Figure 5.7.3-1: Terminate application instance through MEAO or MEPM-V

 The OSS sends a terminate application instance request to the MEAO on Mm1 for deleting the application instance.

Optionally, the following steps are executed for taking application instance out of service:

2) The MEAO sends the terminate application instance request to the MEPM-V on Mm3*.

- 3) The MEPM-V forwards the terminate application instance request to the MEP (VNF) on Mm5. The MEP (VNF) performs terminating the operation of the application instance.

 If supported by the MEC application, and graceful termination is requested, the MEP (VNF) notifies the MEC application instance of the termination event. The MEC application instance executes the actions needed before it has been terminated by the MEP (VNF), the actual action(s) the MEC application instance will perform for the application level termination is up to MEC application, and is out of scope of the present document. After the MEC application instance finishes application level termination, it may inform the MEP (VNF) that it is ready to be terminated. The MEP (VNF) may set a timer for the application level termination. After the timer expires, the MEP (VNF) will shut down the application regardless of the progress of application level termination.
- 4) The MEP (VNF) sends the response to the MEPM-V on Mm5 after the application instance is terminated.
- 5) The MEPM-V sends to the MEAO the terminate application instance response.

Subsequently, the following steps are executed for terminating the VNF instance:

- 6) The MEAO sends to the NFVO a Terminate NS request or an Update NS request with the appropriate removeVnfInstanceId input parameter to trigger the deleting the VNF instance of the application.
- The NFVO sends a Terminate VNF request to the VNFM to trigger the termination of the application VNF instance.
- 8) The VNFM performs the operations of Terminate VNF and Delete VNF identifier. It then sends a response to the NFVO.
- 9) The NFVO sends the Terminate NS response or Update NS response to the MEAO.
- NOTE 1: Refer to ETSI GS NFV-SOL 005 [i.7], ETSI GS NFV-IFA 013 [15], ETSI GS NFV-SOL 003 [7] and ETSI GS NFV-IFA 007 [i.3] for details on the steps 6 9.

Optionally, if the MEAO has sent a Terminate NS request in step 6, the following steps are executed:

- 10) The MEAO sends to the NFVO a Delete NS Identifier request. Meanwhile the MEAO deletes the information related to the application instance.
- 11) The NFVO sends to the MEAO a Delete NS Identifier response.
- NOTE 2: Refer to ETSI GS NFV-SOL 005 [i.7] and ETSI GS NFV-IFA 013 [15] for details on the step 10.

Finally, the following step is executed:

12) The MEAO sends to the OSS the terminate application instance response.

Figure 5.7.3-2 illustrates the message flow of terminate VNF instance of application through NFVO directly.

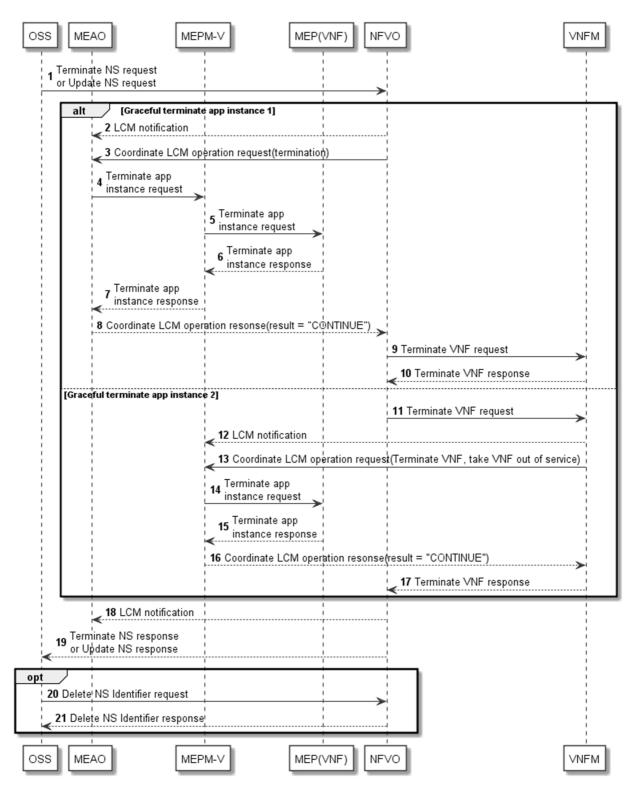


Figure 5.7.3-2: Terminate VNF instance of application through NFVO directly

1) The OSS sends a Terminate NS request or an Update NS request with the appropriate removeVnfInstanceId input parameter to the NFVO directly to trigger terminating and deleting the VNF instance of the application.

For the case supporting graceful termination coordination between NFVO and MEAO, the following steps are executed:

- 2) If the MEAO has subscribed to LCM notifications with the NFVO, the MEAO receives an LCM notification of Terminate NS or Update NS from the NFVO on Mv1.
- 3) The NFVO sends to the MEAO a Coordinate LCM Operation request for the termination operation of the VNF instance of the application.

- 4) The MEAO sends a terminate application instance request to MEPM-V on Mm3* to stop the operation of application instance.
- The MEPM-V sends the terminate application instance request to MEP (VNF) on Mm5 for stopping the operation of application instance. The MEP (VNF) may set a timer for the application level termination. After the timer expires, the MEP (VNF) will shut down the application regardless of the progress of application level termination.
- 6) After the application instance has stopped, the MEP (VNF) sends a terminate application instance response to the MEPM-V on Mm5.
- 7) The MEPM-V sends the terminate application instance response to the MEAO on Mm3*.
- NOTE 3: Refer to the clause 5.3.2 of the present document about the similar application termination procedure for the steps 4 to 7.
- 8) The MEAO sends to the NFVO the Coordinate LCM Operation response with the coordination result "CONTINUE".
- 9) The NFVO then sends to the VNFM a Terminate VNF request to trigger the termination of the VNF instance.
- 10) The VNFM terminates the VNF instance and sends to the NFVO the Terminate VNF response.

Alternatively, for the case supporting graceful termination coordination between VNFM and MEPM-V, the following steps are executed:

- 11) The NFVO sends to the VNFM a Terminate VNF request for the termination of the VNF instance.
- 12) If the MEPM-V has subscribed to notifications about VNF termination with the VNFM, the MEPM-V receive a notification from the VNFM on Mv2.
- 13) The VNFM sends to the MEPM-V a Coordinate LCM Operation request to take the VNF instance out of service, as defined in clause 9.11.2.2 of ETSI GS NFV-IFA 008 [16].
- 14) The MEPM-V sends the terminate application instance request to MEP (VNF) on Mm5 for stopping the operation of application instance. The MEP (VNF) may set a timer for the application level termination. After the timer expires, the MEP (VNF) will shut down the application regardless of the progress of application level termination.
- 15) After the application instance has stopped, the MEP (VNF) sends a terminate application instance response to the MEPM-V on Mm5.
- NOTE 4: Refer to the clause 5.3.2 of the present document about the similar application termination procedure for the steps 14 and 15.
- 16) The MEPM-V sends to the VNFM the Coordinate LCM Operation response with the coordination result "CONTINUE".
- 17) The VNFM continues the termination of the VNF instance and sends to the NFVO the terminate VNF response.

Subsequently, the following steps are executed:

- 18) The NFVO completes the termination or update of the NS instance. If the MEAO has subscribed to NS LCM notifications with the NFVO, the NFVO sends to the MEAO an LCM notification that the NS termination or update has completed. The MEAO deletes the information related to the application instance.
- 19) The NFVO sends a response to the OSS for the Terminate NS or Update NS request.

Optionally, if the OSS has sent a Terminate NS request in step 1, the following steps are executed:

- 20) The OSS sends to the NFVO a Delete NS Identifier request.
- 21) The NFVO sends to the OSS a Delete NS Identifier response.
- NOTE 5: Refer to ETSI GS NFV-SOL 005 [i.7] and ETSI GS NFV-IFA 013 [15] for details on the step 20.

5.7.4 Operate application in NFV

The message flows of operate application in NFV are used to operate (i.e. start or stop) an application instance as a VNF via NFV APIs defined in the specifications of ETSI GS NFV-SOL 005 [i.7]. Refer to ETSI GS NFV-IFA 013 [15], ETSI GS NFV-IFA 007 [i.3] and ETSI GS NFV-SOL 003 [7] for details.

Figure 5.7.4-1 illustrates a message flow of operating an application as a VNF through MEAO.

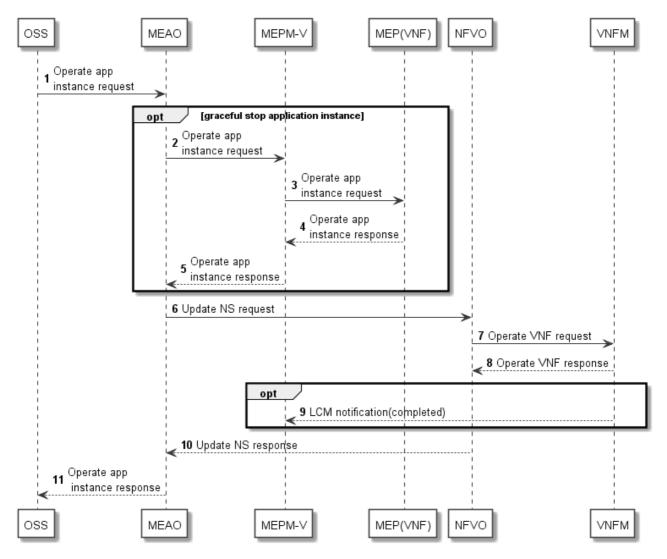


Figure 5.7.4-1: operate application in NFV through MEAO

The OSS sends to the MEAO an operate application instance request (i.e. start or stop application instance).

Optionally, if the request is to stop the application instance gracefully, the following steps are executed for stopping application instance:

- 2) The MEAO sends the operate application instance request to the MEPM-V on Mm3*.
- 3) The MEPM-V forwards the operate application instance request to the MEP (VNF) on Mm5. The MEP (VNF) performs stopping the operation of the application instance.

 If supported by the MEC application, and graceful stop is requested, the MEP (VNF) notifies the MEC application instance of the operate event. The MEC application instance executes the actions needed before it has been stopped by the MEP (VNF), the actual action(s) the MEC application instance will perform for the application level stop is up to MEC application, and is out of scope of the present document. After the MEC application instance finishes application level stop, it may inform the MEP (VNF) that it is ready to be stopped. The MEP (VNF) may set a timer for the application level stop. After the timer expires, the MEP (VNF) continues the stop MEC application instance flow regardless of the progress of application level stop.

- 4) The MEP(VNF) sends to the MEPM-V an operate application instance response.
- 5) The MEPM-V sends to the MEAO an operate application instance response.

Subsequently, the following steps are executed to operate the VNF instance of the application:

- 6) The MEAO sends to the NFVO an Update NS request with the appropriate operate VnfInstanceId input parameter to trigger the changing state of the VNF instance of the application.
- The NFVO sends to the VNFM an Operate VNF request to trigger the changing state of the application VNF instance.
- 8) The VNFM performs the operations of the changing state. It then sends a response to the NFVO.
- 9) Optionally, if the MEPM-V has subscribed to notifications about VNF operation with the VNFM, the MEPM-V receive a notification from the VNFM on Mv2.
- 10) The NFVO sends to the MEAO an Update NS response.

NOTE 1: Refer to ETSI GS NFV-SOL 005 [i.7], ETSI GS NFV-IFA 013 [15], ETSI GS NFV-SOL 003 [7] and ETSI GS NFV-IFA 007 [i.3] for details on the steps 6 to 10.

Finally, the following step is executed:

11) The MEAO sends to the OSS the operate application instance response.

Figure 5.7.4-2 illustrates a message flow of operating an application as a VNF through NFVO directly.

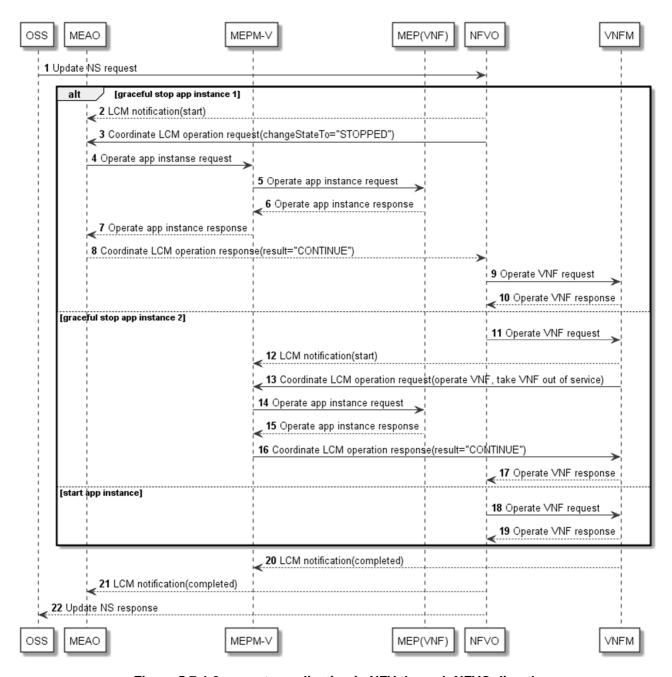


Figure 5.7.4-2: operate application in NFV through NFVO directly

1) The OSS sends to the NFVO directly an Update NS request with the appropriate operated VnfInstanceId input parameter to trigger operate the VNF instance of the application(i.e. start or stop application instance).

For the case of stopping the application instance and supporting graceful stop coordination between NFVO and MEAO, the following steps are executed:

- 2) If the MEAO has subscribed to LCM notifications with the NFVO, the MEAO receives an LCM notification of Update NS from the NFVO on Mv1.
- 3) The NFVO sends to the MEAO a Coordinate LCM operation request for the stopping operation of the VNF instance of the application.
- 4) The MEAO sends an operate application instance request to MEPM-V on Mm3* to stop the operation of application instance.

- 5) The MEPM-V sends the operate application instance request to MEP (VNF) on Mm5 for stopping the operation of application instance. The MEP (VNF) may set a timer for the application level stop. After the timer expires, the MEP (VNF) continues the stop MEC application instance flow regardless of the progress of application level stop.
- 6) After the application instance has stopped, the MEP (VNF) sends an operate application instance response to the MEPM-V on Mm5.
- 7) The MEPM-V sends the operate application instance response to the MEAO on Mm3*.
- 8) The MEAO sends to the NFVO the Coordinate LCM operation response with the coordination result "CONTINUE".
- 9) The NFVO then sends to the VNFM an operate VNF request to trigger the stopping of the VNF instance.
- 10) The VNFM stops the VNF instance and sends to the NFVO the operate VNF response.

Alternatively, for the case of stopping the application instance and supporting graceful stop coordination between VNFM and MEPM-V, the following steps are executed:

- 11) The NFVO sends to the VNFM an operate VNF request for the stop of the VNF instance.
- 12) If the MEPM-V has subscribed to notifications about VNF stopping with the VNFM, the MEPM-V receive a notification from the VNFM on Mv2.
- 13) The VNFM sends to the MEPM-V a Coordinate LCM operation request to take the VNF instance out of service, as defined in clause 9.11.2.2 of ETSI GS NFV-IFA 008 [16].
- 14) The MEPM-V sends the operate application instance request to MEP (VNF) on Mm5 for stopping the operation of application instance. The MEP (VNF) may set a timer for the application level termination. After the timer expires, the MEP (VNF) continues the stop MEC application instance flow regardless of the progress of application level stop.
- 15) After the application instance has stopped, the MEP (VNF) sends an operate application instance response to the MEPM-V on Mm5.
- 16) The MEPM-V sends to the VNFM the Coordinate LCM operation response with the coordination result "CONTINUE".
- 17) The VNFM continues the stopping of the VNF instance and sends to the NFVO the operate VNF response.

Alternatively, for the case of starting the application instance, the following steps are executed:

- 18) The NFVO then sends to the VNFM an operate VNF request to trigger the starting of the VNF instance.
- 19) The VNFM starts the VNF instance and sends to the NFVO the operate VNF response.

Subsequently, the following steps are executed:

- 20) If the MEP (VNF) has subscribed to VNF LCM notifications with the VNFM, the VNFM sends to the MEP (VNF) an LCM notification that the VNF operation has completed.
- 21) The NFVO completes update of the NS instance. If the MEAO has subscribed to NS LCM notifications with the NFVO, the NFVO sends to the MEAO an LCM notification that the NS update has completed.

Finally, the following step is executed:

22) The NFVO sends a response to the OSS for the Update NS request.

NOTE 2: Refer to ETSI GS NFV-SOL 005 [i.7] and ETSI GS NFV-IFA 013 [15] for details on the step 21.

5.8 Application registration

5.8.1 General

As specified in ETSI GS MEC 011 [17], clause 5.2.13, an application instance may register to a MEP over Mp1 to provide its runtime information. This clause describes how that information may be provided to the MEC management via the application registration interface.

NOTE: Communication between the MEP and MEPM regarding application instance registrations to the MEP is out of scope of the present document.

5.8.2 Subscribing for application registration event notifications

To receive notifications on application instance registration with the MEP events, the MEO creates a subscription with the MEPM. The detailed description of the flow is provided in figure 5.8.2-1.

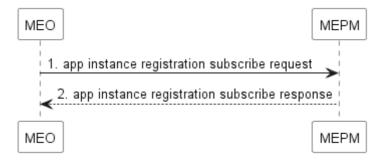


Figure 5.8.2-1: Flow of subscribing to application registration event notifications

- The MEO sends an application instance registration subscription request to the MEPM, including a callback
 address for the notifications to be sent to and optionally any filtering criteria. The request will either be for
 notification of initial application instance registrations to the MEP and registration updates or deregistration
 events
- 2) The MEPM send an application instance registration subscription response with the location of the newly created subscription resource, including a subscription identifier.

After the successful creation of the application instance registration subscription, a notification including the application information, in which the application instance identifier is provided, will be sent to the service consumer whenever the subscription notification event criteria is met at the MEPM.

5.8.3 Unsubscribing from application registration event notifications

To stop receive notifications on application instance registration with the MEP events, the MEO deletes its subscription with the MEPM. The detailed description of the flow is provided in figure 5.8.3-1.

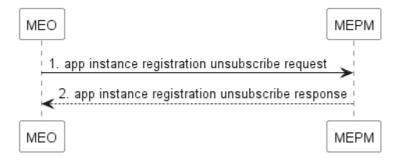


Figure 5.8.3-1: Flow of unsubscribing to application registration event notifications

- 1) The MEO sends an application instance registration subscription deletion request to the MEPM, including the subscription identifier.
- 2) The MEPM send an application instance registration subscription deletion response with the location of the newly created subscription resource, including a subscription identifier.

Once the application instance registration subscription has been deleted notifications related to that subscription will no longer be generated.

6 Information models and interfaces

6.1 Applicable reference points

The following clauses apply to the Mm reference points, for which the relevant sequence diagrams are described in clause 5.

6.2 Information models

6.2.1 Application descriptor information model

6.2.1.1 Introduction

This clause defines data structures to be used by application descriptor information model.

6.2.1.2 Type: AppD

6.2.1.2.1 Description

An application Descriptor (AppD) is a part of application package, and describes application requirements and rules required by application provider.

6.2.1.2.2 Attributes

The attributes of the AppD data type shall follow the indications provided in table 6.2.1.2.2-1.

Table 6.2.1.2.2-1: Attributes of AppD

Attribute name	Cardinality	Data type	Description
appDld	1	String	Identifier of this MEC application descriptor. This attribute shall be globally unique. See note 1.
appName	1	String	Name to identify the MEC application.
appProvider	1	String	Provider of the application and of the AppD.
appSoftVersion	1	String	Identifies the version of software of the MEC application.
appDVersion	1	String	Identifies the version of the application descriptor.
mecVersion	1	String	Identifies version(s) of MEC system compatible with the MEC application described in this version of the AppD. The value shall be formatted as commaseparated list of strings. Each entry shall have the format <x>.<y>.<z> where <x>, <y> and <z> are decimal numbers representing the version of the present document. Whitespace between list entries shall be trimmed before validation.</z></y></x></z></y></x>

Attribute name	Cardinality	Data type	Description
appInfoName	01	String	Human readable name for the MEC application.
appDescription	1	String	Human readable description of the MEC application.
virtualComputeDescriptor	01	VirtualComputeDescriptor	Describes CPU and memory requirements, as well as optional additional requirements, such as disk and acceleration related capabilities, of the single VM used to realize this MEC application. See note 5.
osContainerDescriptor	0N	OsContainerDescriptor	Describes CPU, memory requirements and limits, and software images of the OS Containers realizing this MEC application corresponding to OS Containers sharing the same host and same network namespace. See notes 5 and 7.
swlmageDescriptor	1N	SwImageDescriptor	Describes the descriptors of the software image to be used by the virtualisation container used to realize this MEC application. See note 5.
virtualStorageDescriptor	0N	VirtualStorageDescriptor	Defines descriptors of virtual storage resources to be used by the MEC application.
appExtCpd	1N	AppExternalCpd	Describes external interface(s) exposed by this MEC application. See note 4.
appServiceRequired	0N	ServiceDependency	Describes services a MEC application requires to run.
appServiceOptional	0N	ServiceDependency	Describes services a MEC application may use if available.
appServiceProduced	0N	ServiceDescriptor	Describes services a MEC application is able to produce to the platform or other MEC applications. Only relevant for service-producing apps.
appFeatureRequired	0N	FeatureDependency	Describes features a MEC application requires to run.
appFeatureOptional	0N	FeatureDependency	Describes features a MEC application may use if available.
transportDependencies	0N	TransportDependency	Transports, if any, that this application requires to be provided by the platform. These transports will be used by the application to deliver services provided by this application. Only relevant for service-producing apps. See note 2.
appTrafficRule	0N	TrafficRuleDescriptor	Describes traffic rules the MEC application requires.
appDNSRule	0N	DNSRuleDescriptor	Describes DNS rules the MEC application requires.
appLatency	01	LatencyDescriptor	Describes the maximum latency tolerated by the MEC application.
terminateAppInstanceOpCon fig	01	TerminateAppInstanceOp Config	Configuration parameters for the Terminate application instance operation.
changeAppInstanceStateOp Config	01	ChangeAppInstanceState OpConfig	Configuration parameters for the change application instance state operation.
userContextTransferCapabili ty	01	UserContextTransferCapa bility	If the application supports the user context transfer capability, this attribute shall be included.
appNetworkPolicy	01	AppNetworkPolicy	If present, it represents the application network policy of carrying the application traffic.
mciopld	01	String	Identifies the MCIOP in the application package, used in containerized workload management, when the application is realized by a set of OS containers. See note 7.

Description

Name and type of the Managed Container

Infrastructure Object (MCIO) that realizes this

Data type

McioIdentificationData

			application. It allows the VNFM to identify the MCIO e.g. when querying the Container Infrastructure Service Management (CISM). See note 7. It shall be present when the application is realized by one or a set of OS containers and shall be absent otherwise.				
logicalNode	0N	LogicalNodeRequirements	The logical node requirements. See notes 6 and 7.				
'	0N	RequestedAdditionalCapa bilityData	Specifies requirements for additional capabilities. These can be for a range of purposes. One example is acceleration related capabilities. See notes 6 and 7.				
mcioConstraintParams	0N	Enum	The parameter names for constraints expected to be assigned to MCIOs realizing this application.				
			The value specifies the standardized semantical context of the MCIO constraints and the parameter names for the MCIO constraints in the MCIO declarative descriptor.				
			The mcioConstraintParams attribute shall have one of the following values, expressing the associated semantical context.				
			VALUES: localAffinityCisNode nodeAdditionalCapabilitySsd nodeAdditionalCapabilityDpdk nodeAdditionalCapabilitySriov nodeAdditionalCapabilityGpu nodeAdditionalCapabilityFpga nodeAdditionalCapabilityCpuPin nodeCapabilityLogicalNuma nodePool				
			For the associated semantical context of the values, refer to the description under the table 7.1.6.2.2-1 of ETSI GS NFV IFA 011 [1]. See note 7.				
NOTE 2: This attribute indica be supported by the needs to be suppor	NOTE 1: The appDId shall be used as the unique identifier of the application package that contains this AppD. NOTE 2: This attribute indicates groups of transport bindings which a service-producing MEC application requires to be supported by the platform in order to be able to produce its services. At least one of the indicated groups needs to be supported to fulfil the requirements.						
application software	The support of application descriptor containing descriptions of multiple virtualisation containers and/or application software images is out of scope of the present document. The support of application containers and/or applications of the present document. The support of application containers and/or applications. MEC services LIEs and also MEC.						

- NOTE 4: External interfaces are used to connect to e.g. other MEC applications, MEC services, UEs and also MEC platform and OSS.
- NOTE 5: Only one of virtualComputeDescriptor or osContainerDescriptor shall be present. If virtualComputeDescriptor presents, only a single swlmageDescriptor shall be provided.
- NOTE 6: If the AppD includes virtualComputeDesc, then logicalNode and requestedAdditionalCapabilites shall not be present.
- NOTE 7: This attribute reflects the ETSI NFV interpretation of the cloud native workloads.

6.2.1.3 Type: VirtualComputeDescriptor

6.2.1.3.1 Description

Attribute name

mcioldentificationData

Cardinality

0..1

The VirtualComputeDescriptor data type supports the specification of requirements related to virtual compute resources when a MEC application is intended to be deployed in a single VM.

6.2.1.3.2 Attributes

The attributes of VirtualComputeDescriptor shall follow the definition in clause 7.1.9.2.2 of ETSI GS NFV-IFA 011 [1], with the following consideration:

• A VNF corresponds to MEC application, a VNFD corresponds to an AppD in MEC, and the VDU in table 7.1.6.2.2-1 of ETSI GS NFV-IFA 011 [1] corresponds to a MEC application.

6.2.1.4 Type: SwImageDescriptor

6.2.1.4.1 Description

The SwImageDescriptor data type describes the software image of a MEC application.

6.2.1.4.2 Attributes

The attributes of SwImageDescriptor shall follow the definition in clause 7.1.6.5 of ETSI GS NFV-IFA 011 [1], with the following consideration:

• A VNF corresponds to a MEC application, a VNFD corresponds to an AppD in MEC, and the VDU in table 7.1.6.2.2-1 of ETSI GS NFV-IFA 011 [1] corresponds to a MEC application.

6.2.1.5 Type: VirtualStorageDescriptor

6.2.1.5.1 Description

The VirtualStorageDescriptor data type describes the virtual storage required by a MEC application.

6.2.1.5.2 Attributes

The attributes of VirtualStorageDescriptor shall follow the definition in clause 7.1.9.4 of ETSI GS NFV-IFA 011 [1], with the following consideration:

• A VNF corresponds to a MEC application, a VNFD corresponds to an AppD in MEC, and the VDU in table 7.1.6.2.2-1 of ETSI GS NFV-IFA 011 [1] corresponds to a MEC application.

6.2.1.6 Type: AppExternalCpd

6.2.1.6.1 Description

The AppExternalCpd data type supports the specification of MEC application requirements related to external connection point.

6.2.1.6.2 Attributes

The attributes of AppExternalCpd are shown in table 6.2.1.6.2-1.

Table 6.2.1.6.2-1: Attributes of AppExternalCpd

Attribute name	Cardinality	Data type	Description
virtualNetworkInterfaceRequir ements			Specifies requirements on a virtual network interface realizing the CPs instantiated from this CPD. See note 1.
additionalServiceData	0N	AdditionalServiceDat a	Additional service identification data of the external CP.
(inherited attributes)			All attributes inherited from Cpd. See note 2.

NOTE 1: An AppD conformant to the present document shall not specify "virtualNetworkInterfaceRequirements" in AppExternalCpd corresponding to primary container cluster network interfaces.

NOTE 2: For CPs exposed by MEC Applications realized only by one or set of OS containers and used by the OS containers to connect to the primary container cluster external network, the ability to configure virtualised resources based on cpRole and trunkMode attributes might not be supported by all container technologies.

For the definition of the VirtualNetworkInterfaceRequirements, refer to clause 7.1.6.6 of ETSI GS NFV-IFA 011 [1]. For the definition of Cpd, refer to clause 7.1.6.3 of ETSI GS NFV-IFA 011 [1].

For the definition of Additional Service Data, refer to clause 7.1.18.3 of ETSI GS NFV IFA 011 [1].

6.2.1.7 Type: ServiceDescriptor

6.2.1.7.1 Description

The ServiceDescriptor data type describes a MEC service produced by a service-providing MEC application.

6.2.1.7.2 Attributes

The attributes of a ServiceDescriptor are depicted in table 6.2.1.7.2-1.

Table 6.2.1.7.2-1: Attributes of ServiceDescriptor

Attribute name	Cardinality	Data type	Description	
serName	1	String	The name of the service, for example, RNIS, LocationService, etc.	
serCategory	01	CategoryRef	A Category reference of the service, defined in ETSI GS MEC 011 [17].	
version	1	String	The version of the service.	
transportsSupported	0N	Structure (inlined)	Indicates transports and serialization formats supported made available to the service-consuming application. Defaults to REST + JSON if absent.	
>transport	1	TransportDescriptor	Information about the transport in this binding.	
>serializers	1N	SerializerType	Information about the serializers in this binding, as defined in the SerializerType type in ETSI GS MEC 011 [17].	

6.2.1.8 Type: FeatureDependency

6.2.1.8.1 Description

The FeatureDependency data type supports the specification of requirements of a MEC application related to a feature of MEC platform.

6.2.1.8.2 Attributes

The attributes of a FeatureDependency are depicted in table 6.2.1.8.2-1.

Table 6.2.1.8.2-1: Attributes of FeatureDependency

Attribute name	Cardinality	Data type	Description	
featureName	1	String	The name of the feature, for example, UserApps, UEIdentity, etc.	
version	1	String	The version of the feature.	

6.2.1.9 Type: TrafficRuleDescriptor

6.2.1.9.1 Description

The TrafficRuleDescriptor data type describes traffic rules related to a MEC application.

6.2.1.9.2 Attributes

The attributes of TrafficRuleDescriptor are shown in table 6.2.1.9.2-1.

Table 6.2.1.9.2-1: Attributes of TrafficRuleDescriptor

Attribute name	Cardinality	Data type	Description		
trafficRuleId	1	String	Identifies the traffic rule.		
filterType	1	Enum (inlined)	Definition of filter type: per FLOW or PACKET		
priority	1	Integer	Priority of this traffic rule within the range 0 to 255. If traffic rule conflicts, the one with higher priority take precedence. See note 1.		
trafficFilter	1N	TrafficFilter	The filter used to identify specific flow/packets that need to be handled by the MEC host.		
action	1	Enum (inlined)	Identifies the action of the MEC host data plane, when a packet matches the trafficFilter, the example actions include: • DROP, • FORWARD_DECAPSULATED, • FORWARD_ENCAPSULATED, • PASSTHROUGH, • DUPLICATE_DECAPSULATED, • DUPLICATE_ENCAPSULATED		
dstInterface	02	InterfaceDescriptor	Describes the destination interface information. If the action is FORWARD_DECAPSULATED, FORWARD_ENCAPSULATED or PASSTHROUGH, one value shall be provided. If the action is DUPLICATE_DECAPSULATED or DUPLICATE_ENCAPSULATED, two values shall be provided. See note 2. If the action is DROP, no value shall be provided.		

NOTE 1: Value indicates the priority in descending order, i.e. with 0 as the highest priority and 255 as the lowest

priority.

NOTE 2: Some applications (like inline/tap) require two interfaces. The first interface in the case of inline/tap is on the client (e.g. UE) side and the second on the core network (e.g. EPC) side.

6.2.1.10 Type: TrafficFilter

6.2.1.10.1 Description

The TrafficFilter data type supports the specification of MEC application requirements related to traffic rules.

NOTE: Determination of the TrafficFilter attributes prior to instantiation of a MEC application instance is out of the scope of the present document.

6.2.1.10.2 **Attributes**

The attributes of TrafficFilter are shown in table 6.2.1.10.2-1.

Table 6.2.1.10.2-1: Attributes of TrafficFilter

Attribute name	Cardinality	Data type	Description	
direction	01	Enum (inlined)	Identifies the direction of the data flow when the value of "filterType" is "per FLOW". See note. Permitted values: • 00 = Downlink (towards the UE) • 01 = Uplink (away from the UE)	
srcAddress	0N	String	An IP address or a range of IP addresses. For IPv4, the IP address could be an IP address plus mask, or an individual IP address, or a range of IP addresses. For IPv6, the IP address could be an IP prefix, or a range of IP prefixes.	
dstAddress	0N	String	An IP address or a range of IP addresses. For IPv4, the IP address could be an IP address plus mask, or an individual IP address, or a range of IP addresses. For IPv6, the IP address could be an IP prefix, or a range of IP prefixes.	
srcPort	0N	String	A port or a range of ports.	

Attribute name	Cardinality	Data type	Description	
dstPort	0N	String	A port or a range of ports.	
protocol	0N	String	Specify the protocol of the traffic filter.	
tag	0N	String	Used for tag based traffic rule.	
uri	0N	String	An URI label, in application layer, i.e. in HTTP message, is used to filter the traffic.	
packetLabel	0N	String	A customized packet label in network layer, as defined by the owner the MEC platform, is used to filter the traffic.	
srcTunnelAddress	0N	String	Used for GTP tunnel based traffic rule.	
tgtTunnelAddress	0N	String	Used for GTP tunnel based traffic rule.	
srcTunnelPort	0N	String	Used for GTP tunnel based traffic rule.	
dstTunnelPort	0N	String	Used for GTP tunnel based traffic rule.	
qCI	01	Integer	Used to match all packets that have the same QCI.	
dSCP	01	Integer	Used to match all IPv4 packets that have the same DSCP.	
tC	01	Integer	Used to match all IPv6 packets that have the same TC.	

NOTE: When direction, srcAddress, dstAddress, srcPort, dstPort and protocol are combined to describe a IP flow traffic filter which is transferred to 5G core network by MEC system, this group of attributes follows the rules specified in the clause 5.3.8 of ETSI TS 129 214 [22].

6.2.1.11 Type: InterfaceDescriptor

6.2.1.11.1 Description

The InterfaceDescriptor data type describes an interface of a MEC application.

6.2.1.11.2 Attributes

The attributes of InterfaceDescriptor are shown in table 6.2.1.11.2-1.

Table 6.2.1.11.2-1: Attributes of InterfaceDescriptor

Attribute name	Cardinality	Data type	Description
interfaceType	1	Enum (inlined)	Type of interface: TUNNEL, MAC, IP, etc.
tunnelInfo	01	TunnelInfo	Included only if the destination address type is tunnel.
srcMACAddress	01	String	If the interface type is MAC, the source address identifies the MAC address of the interface.
dstMACAddress	01	String	If the interface type is MAC, the destination address identifies the MAC address of the destination. Only used for dstInterface.
dstIPAddress	01	String	If the interface type is IP, the destination address identifies the IP address of the destination. Only used for dstInterface.

6.2.1.12 Type: TunnelInfo

6.2.1.12.1 Description

The TunnelInfo data type supports the specification of MEC application requirements related to traffic rules.

6.2.1.12.2 Attributes

The attributes of TunnelInfo are shown in table 6.2.1.12.2-1.

Table 6.2.1.12.2-1: Attributes of TunnelInfo

Attribute name	Cardinality	Data type	Description
tunnelType	1	Enum (inlined)	Type of tunnel: GTP-U, GRE, etc.
tunnelDstAddress	1	String	Destination address of the tunnel.
tunnelSrcAddress	1	String	Source address of the tunnel.

6.2.1.13 Type: DNSRuleDescriptor

6.2.1.13.1 Description

The DNSRuleDescriptor data type describes DNS rules associated with a MEC application.

NOTE: Determination of the IP addresses related attributes (i.e. ipAddressType & ipAddress) within the DNSRuleDescriptor prior to instantiation of a MEC application instance is out of scope of the present document.

6.2.1.13.2 Attributes

The attributes of DNSRuleDescriptor are shown in table 6.2.1.13.2-1.

Table 6.2.1.13.2-1: Attributes of DNSRuleDescriptor

Attribute name	Cardinality	Data type	Description
dnsRuleId	1	String	Identifies the DNS Rule
domainName	1	String	FQDN of the DNS rule
ipAddressType	1	Enum (inlined)	Specifies the IP address type, value: IP_V6, IP_V4
ipAddress	1	String	IP address given by the DNS rule
ttl	01	Integer	Time-to-live value

6.2.1.14 Type: LatencyDescriptor

6.2.1.14.1 Description

The LatencyDescriptor data type describes latency requirements for a MEC application.

6.2.1.14.2 Attributes

The attributes of LatencyDescriptor are shown in table 6.2.1.14.2-1.

Table 6.2.1.14.2-1: Attributes of LatencyDescriptor

Attribute name	Cardinality	Data type Description			
maxLatency	1	Uint32	The value of the maximum latency in nano seconds tolerated by the		
			MEC application. See note.		
	The latency is considered to be the one way end-to-end latency between the client application (e.g. in a device) and the service (i.e. the MEC application instance).				
device)	and the service	C (1.C. THE IVIE	o application inclance).		

6.2.1.15 Type: TerminateAppInstanceOpConfig

6.2.1.15.1 Description

The TerminateAppInstanceOpConfig data type supports the specification of MEC application requirements related to terminate application instance operation configuration.

6.2.1.15.2 Attributes

The attributes of TerminateAppInstanceOpConfig shall follow the definition in clause 7.1.5.7 of ETSI GS NFV-IFA 011 [1].

6.2.1.16 Type: ChangeAppInstanceStateOpConfig

6.2.1.16.1 Description

The ChangeAppInstanceStateOpConfig data type supports the specification of MEC application requirements related to change application instance state operation configuration.

6.2.1.16.2 Attributes

The attributes of ChangeAppInstanceStateOpConfig shall follow the definition in clause 7.1.5.8 of ETSI GS NFV-IFA 011 [1].

6.2.1.17 Type: ServiceDependency

6.2.1.17.1 Description

The ServiceDependency data type supports the specification of requirements of a service-consuming MEC application related to a MEC service.

6.2.1.17.2 Attributes

Attributes of a ServiceDependency are depicted in table 6.2.1.17.2-1.

Table 6.2.1.17.2-1: Attributes of ServiceDependency

Attribute name	Cardinality	Data type	Description
serName	1	String	The name of the service, for example, RNIS,
			LocationService, AMS, etc.
serCategory	01	CategoryRef	A Category reference of the service.
version	1	String	The version of the service.
serTransportDependencies	0N	TransportDependency	Indicates transport and serialization format
			dependencies of consuming the service.
			Defaults to REST + JSON if absent. See note.
requestedPermissions	0N	Not specified	Requested permissions regarding the access of the application to the service. See clause 7.2 of
			ETSI GS MEC 009 [4].
			The format of this attribute is left for the data
			model design stage.
			ervice-consuming MEC application supports for
the consumption of	the MEC servi	ce defined by this Service	Dependency structure. If at least one of the

the consumption of the MEC service defined by this ServiceDependency structure. If at least one of the indicated groups is supported by the service it may be consumed by the application.

6.2.1.18 Type: TransportDependency

6.2.1.18.1 Description

The TransportDependency data type supports the specification of requirements of a MEC application related to supported transport bindings (each being a combination of a transport with one or more serializers).

6.2.1.18.2 Attributes

The attributes of a TransportDependency are depicted in table 6.2.1.18.2-1.

Table 6.2.1.18.2-1: Attributes of TransportDependency

Attribute name	Cardinality	Data type	Description
transport	1	TransportDescriptor	Information about the transport in this transport binding.
serializers	1N	SerializerType	Information about the serializers in this transport binding, as defined in the SerializerType type in ETSI GS MEC 011 [17]. Support for at least one of the entries is required in conjunction with the transport.
labels	1N	String	Set of labels that allow to define groups of transport bindings. The mechanism of the grouping is defined below this table.

Each "labels" value identifies a group of transport bindings. In a list of TransportDependency structures, all entries that have a "labels" entry with the same value belong to the same group. Each group indicates an alternative set of transport bindings. At least one group of transport bindings needs to be supported to fulfil the requirements.

EXAMPLE 1: An application requires REST_HTTP transport with JSON.

List of TransportDependency structures:

{transport=REST_HTTP, serializers=[JSON], labels=[A]}

EXAMPLE 2: An application can run with JSON or PROTOBUF3 over a topic-based message bus.

List of TransportDependency structures:

{transport=MB_TOPIC_BASED, serializers=[JSON, PROTOBUF3], labels=[A])

EXAMPLE 3: An application requires REST transport with JSON or a topic-based message bus with PROTOBUF3.

List of TransportDependency structures:

{transport=REST HTTP, serializers=[JSON], labels=[A]},

{MB_TOPIC_BASED, serializers=[PROTOBUF3], labels=[B]}

EXAMPLE 4: An application requires both REST transport with JSON and a topic-based message bus with PROTOBUF3.

List of TransportDependency structures:

{transport=REST_HTTP, serializers=[JSON], labels=[A]},

{transport=MB_TOPIC_BASED, serializers=[PROTOBUF3], labels=[A]}

EXAMPLE 5: An application requires both REST transport with JSON and a topic-based message bus with PROTOBUF3 or Websockets with PROTOBUF3.

List of TransportDependency structures:

{transport=REST_HTTP, serializers=[JSON], labels=[A, B]},

{transport=MB TOPIC BASED, serializers=[PROTOBUF3], labels=[A]}

{transport=WEBSOCKETS, serializers=[PROTOBUF3], labels=[B]}

6.2.1.19 Type: TransportDescriptor

6.2.1.19.1 Description

The TransportDescriptor data type describes a transport.

6.2.1.19.2 Attributes

The attributes of a TransportDescriptor are depicted in table 6.2.1.19.2-1.

Table 6.2.1.19.2-1: Attributes of TransportDescriptor

Attribute name	Cardinality	Data type	Description
name	1	String	The name of this transport.
description	01	String	Human-readable description of this transport.
type	1	TransportTypes	Type of the transport, as defined in the TransportTypes type in ETSI GS MEC 011 [17].
protocol	1	String	The name of the protocol used. Shall be set to "HTTP" for a REST API.
version	1	String	The version of the protocol used.
security	1	SecurityInfo	Information about the security used by the transport in ETSI GS MEC 011 [17].
implSpecificInfo	01	Not specified	Additional implementation specific details of the transport.

6.2.1.20 Type: UserContextTransferCapability

6.2.1.20.1 Description

This data type represents the information of user context transfer capability of application.

6.2.1.20.2 Attributes

The attributes of UserContextTransferCapability are depicted in table 6.2.1.20.2-1.

Table 6.2.1.20.2-1: Attributes of UserContextTransferCapability

Attribute name	Cardinality	Data type	Description
statefulApplication	1	Boolean	If the application is stateful, this attribute shall be set to true. Otherwise, this attribute shall be set to false.
userContextTransferSupport	01	Boolean	This attribute shall be present if the application is stateful and shall be absent otherwise.
			If the application supports the user context transfer, this attribute shall be set to true. Otherwise this attribute shall be set to false.

6.2.1.21 Type: AppNetworkPolicy

6.2.1.21.1 Description

This data type represents the network policy in the application instantiation and operation.

6.2.1.21.2 Attributes

The attributes of AppNetworkPolicy are depicted in table 6.2.1.21.2-1.

Table 6.2.1.21.2-1: Attributes of AppNetworkPolicy

Attribute name	Cardinality	Data type	Description
steeredNetwork	1	Structure (inlined)	This attribute provides an option for the application to specify a type of network to carry the application traffic. See note.
>cellularNetwork	01	Boolean	If present, and the application prefers to a cellular network to carry its traffic, this attribute shall be set to true. Otherwise, it shall be set to false.
>wi-fiNetwork	01	Boolean	If present, and the application prefers to a Wi-Fi® network to carry its traffic, this attribute shall be set to true. Otherwise, it shall be set to false.
>fixedAccessNetwork	01	Boolean	If present, and the application prefers to a fixed access network to carry its traffic, this attribute shall be set to true. Otherwise, it shall be set to false.
NOTE: The network	types may der	oend on the av	ailability of deployed access networks of MEC system.

6.2.1.22 Type: OsContainerDescriptor

6.2.1.22.1 Description

The OsContainerDescriptor data type supports the specification of requirements of container compute resources when a MEC application is intended to be realized by one or a set of OS Containers sharing the same host and same networking namespace.

6.2.1.22.2 Attributes

The attributes of OsContainerDescriptor shall follow the definition in clause 7.1.6.13.2 of ETSI GS NFV-IFA 011 [1], with the following consideration:

- A VNF corresponds to MEC application, a VNFD corresponds to an AppD in MEC, and the VDU in table 7.1.6.2.2-1 of ETSI GS NFV-IFA 011 [1] corresponds to a MEC application.
- The swImageDesc in table 7.1.6.13.2-1 of ETSI GS NFV-IFA 011 [1] refers to swImageDescriptor in the present document.

6.2.1.23 Type: McioldentificationData

6.2.1.23.1 Description

The McioIdentificationData data type contains data needed to identify an MCIO when interworking with the CISM.

6.2.1.23.2 Attributes

The attributes of McioIdentificationData shall follow the definition in clause 6.2.75.2 of ETSI GS NFV-SOL 001 [19].

6.2.1.24 Type: LogicalNodeRequirements

6.2.1.24.1 Description

The LogicalNodeRequirements data type describes compute, memory and I/O requirements that are to be associated with the logical node of infrastructure. As an example for illustration purposes, a logical node correlates to the concept of a NUMA cell in libvirt terminology.

6.2.1.24.2 Attributes

The attributes of LogicalNodeRequirements shall follow the definition in clause 7.1.9.6.2 of ETSI GS NFV-IFA 011 [1], with the following consideration:

• A VNF corresponds to MEC application, a VNFD corresponds to an AppD in MEC, and the VDU in table 7.1.6.2.2-1 of ETSI GS NFV-IFA 011 [1] corresponds to a MEC application.

6.2.1.25 Type: RequestedAdditionalCapabilityData

6.2.1.25.1 Description

The Requested Additional Capability Data data type supports the specification of requested additional capability for a particular application. Such a capability may be for acceleration or specific tasks.

6.2.1.25.2 Attributes

The attributes of RequestedAdditionalCapabilityData shall follow the definition in clause 7.1.9.5.2 of ETSI GS NFV-IFA 011 [1], with the following consideration:

• A VNF corresponds to MEC application, a VNFD corresponds to an AppD in MEC, and the VDU in table 7.1.6.2.2-1 of ETSI GS NFV-IFA 011 [1] corresponds to a MEC application.

6.2.2 Application lifecycle management information model

6.2.2.1 Introduction

This clause defines data structure to be used by application lifecycle management information model.

6.2.2.2 Type: LocationConstraints

6.2.2.2.1 Description

The LocationConstraints data type supports the specification of MEC application requirements related to MEC application deployment location constraints.

The location constraints can be represented as follows:

- as a country code;
- as a civic address combined with a country code;
- as an area, conditionally combined with a country code.

6.2.2.2.2 Attributes

The attributes of LocationConstraints are shown in table 6.2.2.2.2-1.

Table 6.2.2.2.1: Attributes of LocationConstraints

Attribute name	Data type	Cardinality	Description		
countryCode	String	01	The two-letter ISO 3166 [3] country code in capital letters.		
			Shall be present in the case that "area" attribute is absent.		
			May be present if the "area" attribute is present. See note.		
civicAddressElement	array(Structure(inl	0N	Zero or more elements comprising the civic address. Shall		
	ined))		be absent if the "area" attribute is present.		
>caType	Integer	1	Describe the content type of caValue. The value of caType		
			shall comply with section 3.4 of IETF RFC 4776 [2].		
>caValue	String	1	Content of civic address element corresponding to the		
			caType. The format caValue shall comply with section 3.4 of		
			IETF RFC 4776 [2].		
area	Polygon (see	01	Geographic area. Shall be absent if the		
	IETF		"civicAddressElement" attribute is present. The content of		
	RFC 7946 [8])		this attribute shall follow the provisions for the "Polygon"		
			geometry object as defined in IETF RFC 7946 [8], for which		
			the "type" member shall be set to the value "Polygon".		
			See note.		
	NOTE: If both "countryCode" and "area" are present, no conflicts should exist between the values of these two				
			(e.g. MEO, MEAO) shall disregard parts of the geographic		
area signalle	area signalled by "area" that are outside the boundaries of the country signalled by "countryCode". If				
"countryCode	"countryCode" is absent, it is solely the "area" attribute that defines the location constraint.				

6.2.2.3 Type: CreateAppInstanceRequest

6.2.2.3.1 Description

The data type of CreateAppInstanceRequest represents the parameters for creating a new application instance resource. It is used by the resource of application instances in clause 7.5.1. It shall comply with attributes in clause 6.2.2.3.2.

6.2.2.3.2 Attributes

The attributes of CreateAppInstanceRequest data type shall follow the specification in table 6.2.2.3.2-1.

Table 6.2.2.3.2-1: Attributes of CreateAppInstanceRequest

Attribute name	Cardinality	Data type	Description	
appDld	1	String	The application descriptor identifier. It is managed by the application provider to identify the application descriptor in a globally unique way.	
appInstanceName	01	String	Human-readable name of the application instance to be created.	
appInstanceDescription	01	String	Human-readable description of the application instance to be created.	
appPlacementInfo	01	MepInform ation	Describes the information of selected MEC platform for the application instance to associate. See note.	
NOTE: This field applies to Mm3* reference point only.				

6.2.2.4 Type: ApplnstanceInfo

6.2.2.4.1 Description

The data type of AppInstanceInfo represents the parameters of instantiated application instance resources. It is used by the resource of application instances in clause 7.4.1 and the resource of individual application instance in clause 7.4.2.

6.2.2.4.2 Attributes

The attributes of AppInstanceInfo data type are specified in the table 6.2.2.4.2-1.

Table 6.2.2.4.2-1: Attributes of ApplnstanceInfo

Attribute name	Cardinality	Data type	Description
id	1	String	Identifier of the application instance represented by this
			data type.
appInstanceName	01	String	Name of the application instance.
appInstanceDescription	01	String	Human-readable description of the application instance to be created.
appDld	1	String	The application descriptor identifier is managed by the application provider to identify the application descriptor in a globally unique way. It is copied from the AppD of the onboarded application
			package.
appProvider	1	String	The onboarded application package provider name.
appName	1	String	The onboarded application name.
appSoftVersion	1	String	The application software version.
appDVersion	1	String	Version of the application descriptor.
	1		
appPkgld		String	Identifier of the onboarded application package.
vimConnectionInfo	0N	map(VimConnectionI nfo)	Information about VIM connections to be used for managing the resources for the application instance. The keys of the map, each of which identifies information about a particular VIM connection, are managed by the MEO and referenced from other data structures via the "vimConnectionId" attribute. See notes 1 and 3.
nsInstanceId	01	String	Identifier of the NS instance created by NFVO in which the MEC application has been instantiated as a VNF instance. See note 2.
vnflnstanceld	01	String	Identifier of the VNF instance created by VNFM that the MEC application has been instantiated as. See note 2.
instantiationState	1	Enum (inlined)	Instantiation state of the application instance: NOT_INSTANTIATED: the application instance is not instantiated. INSTANTIATED: the application instance has been instantiated.
instantiatedAppState	01	Structure (inlined)	Information specific to an instantiated application. This attribute shall be present if the instantiationState attribute value is INSTANTIATED.
>operationalState	1	Enum (inlined)	Operational state is applicable in the instantiation state INSTANTIATED: STARTED: the application instance is up and running. STOPPED: the application instance stops operation.
>appInstLocation	01	LocationInformation	Location of the MEC application instance. See note 5 and note 6.
>mcioInfo	0N	array(McioInfo)	Information on the MCIO(s) representing application instance realized by one or a set of OS containers. See note 7.
communicationInterface	01	CommunicationInterf ace	Interface for communication with other application instances. See clause 7.5.2 of ETSI GS MEC 021 [13] for the data type definition.
_links	1	Structure (inlined)	Links to resources related to this resource.
>self	1	LinkType	Self referring URI.
>instantiate	01	LinkType	Link to the "instantiate" task resource, if the related operation is possible based on the current status of this application instance resource (i.e. application instance in NOT_INSTANTIATED state). See note 3.
>terminate	01	LinkType	Link to the "terminate" task resource, if the related operation is possible based on the current status of this application instance resource (i.e. application instance is in INSTANTIATED state).

Attribute name	Cardinality	Data type	Description
>operate	01	LinkType	Link to the "operate" task resource, if the related operation is supported for this application instance, and is possible based on the current status of this application instance resource (i.e. application instance is in INSTANTIATED state).
>configure_platform_for_ app	01	LinkType	Link to the "configure_platform_for_app" task resource, if the related operation is supported for this application instance, and is possible based on the current status of this application instance resource (i.e. application instance is in INSTANTIATED state). See note 4.

- NOTE 1: This field does not apply if the data structure is used by MEAO.
- NOTE 2: This field applies if the data structure is used by MEAO.

 NOTE 3: This field does not apply if the data structure is used on Mm3*.
- NOTE 4: This field applies if the data structure is used on Mm3*.
- NOTE 5: This field applies if the data structure is used on Mm1 or Mm3*.
- NOTE 6: It is not specified in the present document how location information is obtained in the case of MEC in NFV.
- NOTE 7: This attribute reflects the ETSI NFV interpretation of the cloud native workloads.

6.2.2.5 Type: AppInstanceSubscriptionFilter

6.2.2.5.1 Description

This data type represents subscription filter criteria to match application instances. The AppInstanceSubscriptionFilter shall comply with provisions in clause 6.2.2.5.2.

6.2.2.5.2 Attributes

The attributes of the data type are specified in table 6.2.2.5.2-1.

Table 6.2.2.5.2-1: Attributes of ApplnstanceSubscriptionFilter

Attribute name	Cardinality	Data type	Description
appInstSelectorType	1	Enum (Inlined)	0 = void 1 = APP_IDENTITY 2 = APP_NAME 3 = APP_D_ID 4 = APP_FROM_PROVIDER
appinstances	0N	array(String)	If appInstIdSelector = APP_IDENTITY match existing application instances with an "application instance identifier" listed in this attribute. If appInstIdSelector = APP_NAME match existing application instances with an "application instance name" listed in this attribute. If appInstIdSelector = APP_D_ID match existing application instances, or those created in the future whilst the subscription is active, based on the application descriptors identified by one of the "application descriptor identities" listed in this attribute. If appInstIdSelector = APP_FROM_PROVIDER this attribute shall not be included.
appsFromProviders	0N	array(Structure (inlined))	Present only if applnstldSelector = APP_FROM_PROVIDER. Match existing application instances, or those created in the future whilst the subscription is active, that belong to applications from certain providers.
>appProvider	1	String	Name of the application provider to match.
>appProducts	0N	array(Structure (inlined))	If present, match application instances that belong to application products with certain product names, from one particular provider.
>>appName	1	String	Name of the application product to match.

Attribute name	Cardinality	Data type	Description
>>versions	0N	array(Structure (inlined))	If present, match application instances that belong to application products with certain versions and a certain product name, from one particular provider.
>>>appSoftVersion	1	String	Application software version to match.
>>>appDVersion	0N		If present, match application instances that belong to application products with certain appD versions, a certain software version and a certain product name, from one particular provider.

6.2.2.6 Type: AppLcmOpOccSubscriptionFilter

6.2.2.6.1 Description

This data type represents a subscription filter criteria to match an application LCM operation occurrence. The AppLcmOpOccSubscriptionFilter shall comply with provisions in clause 6.2.2.6.2.

6.2.2.6.2 Attributes

The attributes of the data type are specified in table 6.2.2.6.2-1.

Table 6.2.2.6.2-1: Attributes of AppLcmOpOccSubscriptionFilter

Attribute name	Cardinality	Data type	Description
appInstanceSubscriptionFilter	01	AppInstanceSubscripti onFilter	If present, this attribute contains filter criteria that selects one or more application instances on which to receive "LCM operation occurrence" notifications.
notificationTypes	01	String	Match particular notification types. Permitted values: AppLcmOpOccNotification.
operationTypes	0N	array(Enum (inlined))	Type of the LCM operation represented by this application instance LCM operation occurrence. Permitted values:

Attribute name	Cardinality	Data type	Description
operationStates	0N	array(Enum (inlined))	Type of the LCM operation state represented by this application instance LCM operation occurrence.
			Permitted values: STARTING. PROCESSING. COMPLETED. FAILED. FAILED_TEMP Match particular LCM operation state values as reported in notifications of AppLcmOpOccNotification. May be present if the "notificationTypes" attribute contains the value "AppLcmOpOccNotification", and shall be absent otherwise.

6.2.2.7 Type: InstantiateAppRequest

6.2.2.7.1 Description

This data type represents request parameters of the "Instantiate Application" operation. It shall comply with the provisions in clause 6.2.2.7.2, which aligns with the clause 6.3.1.3.

6.2.2.7.2 Attributes

The attributes of data type are specified in the table 6.2.2.7.2-1.

Table 6.2.2.7.2-1: Attributes of InstantiateAppRequest

Attribute name	Cardinality	Data type	Description
virtualComputeDescriptor	01	VirtualComputeDescriptor	Describes CPU and memory requirements, as well as optional additional requirements, such as disk and acceleration related capabilities, of the single VM to realize the application instance to be created. See notes 1 and 4.
osContainerDescriptor	0N	array(OsContainerDescri ptor)	Describes CPU, memory requirements and limits, and software images of the OS Containers realizing this MEC application corresponding to OS Containers sharing the same host and same network namespace. See notes 1, 4 and 5.
virtualStorageDescriptor	0N	array(VirtualStorageDesc riptor)	Defines descriptors of virtual storage resources to be used by the application instance to be created. See note 1.
selectedMECHostInfo	1N	array(MECHostInformatio n)	Describes the information of selected host for the application instance. See note 2.
IocationConstraints	01	LocationConstraints	Defines the location constraints for the application instance to be created. See note 3.
vimConnectionInfo	0N	map(VimConnectionInfo)	Information about VIM connections to be used for managing the resources for the application instance, or refer to external/externallymanaged virtual links. This attribute shall only be supported and may be present if application-related resource management in direct mode is applicable. See note 2.

Attribute name	Cardinality	Data type	Description
appTermCandsForCoord	01		Provides sets of applications as termination candidate alternatives that the MEO/MEAO shall select from when utilizing the coordinate LCM operation exchange in pre-emption situations (see step 3 in clause 5.3.1). If this attribute is omitted, the MEO/MEAO shall make its own selection for the coordinate LCM operation exchange. See note 3.
NOTE 4 TILL OUT 1		41 1 4 4 4 A B 4	

- NOTE 1: This attribute may be provided in the InstantiateAppRequest structure to override the same attribute in the AppD.
- NOTE 2: This field applies to Mm3 reference point only.
- NOTE 3: This field applies to Mm1 reference point only.
- NOTE 4: Only one of virtualComputeDescriptor or osContainerDescriptor shall be present.
- NOTE 5: This attribute reflects the ETSI NFV interpretation of the cloud native workloads.

6.2.2.8 Type: OperateAppRequest

6.2.2.8.1 Description

This data type represents request parameters of the "Operate Application" operation. It shall comply with the provisions in clause 6.2.2.8.2, which aligns with the clause 6.3.1.4.

6.2.2.8.2 Attributes

The attributes of data type are specified in the table 6.2.2.8.2-1.

Table 6.2.2.8.2-1: Attributes of OperateAppRequest

Attribute name	Cardinality	Data type	Description
changeStateTo	1	Enum (inlined)	The desired operational state:
			STARTED: the application instance is up and running.
			STOPPED: the application instance stops operation.
stopType	01	Enum (inlined)	 The stop type: FORCEFUL: it will stop the application immediately after accepting the request. GRACEFUL: it will first arrange to take the application instance out of service after accepting the request. Once that operation is successful or once the timer value specified in the "gracefulStopTimeout" attribute expires, it will stop the application.
			See notes 1 and 3.
gracefulStopTimeout	01	Integer	The time interval (in seconds) to wait for the application instance to be taken out of service during graceful stop, before stopping the application. See note 1 and note 2.

NOTE 1: The "stopType" and "gracefulStopTimeout" attributes shall be absent, when the "changeStateTo" attribute is equal to "STARTED".

NOTE 2: The "gracefulStopTimeout" attribute shall be present, when the "changeStateTo" is equal to "STOPPED" and the "stopType" attribute is equal to "GRACEFUL". The "gracefulStopTimeout" attribute shall be absent, when the "changeStateTo" attribute is equal to "STOPPED" and the "stopType" attribute is equal to "FORCEFUL".

NOTE 3: The request shall be treated as if the "stopType" attribute was set to "FORCEFUL", when the "changeStateTo" attribute is equal to "STOPPED" and the "stopType" attribute is absent.

6.2.2.9 Type: TerminateAppRequest

6.2.2.9.1 Description

This data type represents request parameters of the "Terminate Application Request" operation. It shall comply with the provisions in clause 6.2.2.9.2, which aligns with the clause 6.3.1.7.

6.2.2.9.2 Attributes

The attributes of data type are specified in the table 6.2.2.9.2-1.

Table 6.2.2.9.2-1: Attributes of TerminateAppRequest

Attribute name	Cardinality	Data type	Description
terminationType	1	Enum (inlined)	Indicates whether forceful or graceful termination is requested. • FORCEFUL: it will shut down the application instance and release the resources immediately after accepting the request. See note. • GRACEFUL: it will first arrange to take the application instance out of service after accepting the request. Once the operation of taking the application instance out of service finishes or once the timer value specified in the "gracefulTerminationTimeout" attribute expires, it will shut down the application instance and release the resources.
	01	Integer	This attribute is only applicable in case of graceful termination. It defines the time to wait for the application instance to be taken out of service before shutting down the application and releasing the resources. The unit is seconds. If not given and the "terminationType" attribute is set to "GRACEFUL", it is expected to wait for the successful taking out of service of the application, no matter how long it takes, before shutting down the application and releasing the resources.
NOTE: If the application insta	ance is still in s	ervice, requesting	forceful termination can adversely impact service.

6.2.2.10 Type: AppInstSubscriptionInfo

6.2.2.10.1 Description

The data type represents a subscription to notification of application instance operational state change. It shall comply with provisions in clause 6.2.2.10.2.

6.2.2.10.2 Attributes

The attributes of data type are specified in the table 6.2.2.10.2-1.

Table 6.2.2.10.2-1: Attributes of ApplnstSubscriptionInfo

Attribute name	Cardinality	Data type	Description
id	1	String	Identifier of the subscription to application instance operational
			state change notification.
subscriptionType	1	String	Shall be set to "AppInstanceStateChangeSubscription".
appInstanceState	01	Enum (inlined)	Application instance state subscribed to:
			 NOT_INSTANTIATED: the application instance is not
			instantiated.
			STARTED: the application instance is up and running.
			STOPPED: the application instance stops operation.
appInstanceSubsc	01	AppInstanceSubsc	Criteria used to select application instances on which to send
riptionFilter		riptionFilter	notifications related to this subscription.
callbackUri	1	Uri	The URI of the endpoint for the subscription related notification
			to be sent to.
_links	1	Structure (inlined)	Links to resources related to this resource.
>self	1	LinkType	URI of this resource.

6.2.2.11 Type: ApplnstNotification

6.2.2.11.1 Description

This data type represents an application instance notification for informing the subscribers about operational state of application instance resources. It shall comply with provisions in clause 6.2.2.11.2.

6.2.2.11.2 Attributes

The attributes of data type are specified in the table 6.2.2.11.2-1.

Table 6.2.2.11.2-1: Attributes of ApplnstNotification

Attribute name	Cardinality	Data type	Description
id	1	String	Identifier of this notification. If a notification is sent multiple times due to multiple subscriptions, the "notificationId" attribute of all these notifications shall have the same value.
notificationType	1	String	Discriminator for the different notification types. Shall be set to "AppInstanceStateChangeSubscription" for this notification type.
appInstanceState	1	Enum (inlined)	Application instance state: NOT_INSTANTIATED: the application instance is not instantiated. STARTED: the application instance is up and running. STOPPED: the application instance stops operation.
subscriptionId	1	String	Identifier of the subscription related to this notification.
timeStamp	1	TimeStamp	Date and time of the notification generation.
appInstanceId	1	String	Identifier of application instance.
appPkgId	1	String	Identifier of the onboarded application package.
appDld	1	String	The application descriptor identifier identifies the application package and the application descriptor in a globally unique way.
appInstLocation	01	LocationInformatio n	Location of the MEC application instance. Shall be present if the application instance is instantiated and shall be absent otherwise.
_links	1	Structure (inlined)	Links to resources related to this notification.
>subscription	1	LinkType	A link to the related subscription.

6.2.2.12 Type: AppInstSubscriptionRequest

6.2.2.12.1 Description

The data type represents the input parameters of "subscription operation" to notification of application lifecycle management for the operational state change of application instance.

6.2.2.12.2 Attributes

The attributes of the data type are specified in the table 6.2.2.12.2-1.

Table 6.2.2.12.2-1: Attributes of ApplnstSubscriptionRequest

Name	Data type	Cardinality	Remarks
subscriptionType	String	1	Shall be set to "AppInstanceStateChangeSubscription".
callbackUri	Uri	1	The URI of the endpoint for the subscription related notification
			to be sent to.
appInstanceState	Enum (inlined)	01	Only send notifications for application instances that are in one of the states listed in this attribute. If this attribute is absent, match all states. Application states: NOT_INSTANTIATED: the application instance is not instantiated.
			 instantiated. STARTED: the application instance is up and running. STOPPED: the application instance stops operation.
appInstanceSubs	AppInstanceSubsc	01	Criteria used to filter application instances for which to send
criptionFilter	riptionFilter		notifications related to this subscription.

6.2.2.13 Type: AppLcmOpOcc

6.2.2.13.1 Description

This data type represents an application lifecycle management operation occurrence. It shall comply with the provisions in clause 6.2.2.13.2.

6.2.2.13.2 Attributes

The attributes of data type are specified in the table 6.2.2.13.2-1.

Table 6.2.2.13.2-1: Attributes of AppLcmOpOcc

Attribute name	Cardinality	Data type	Description
id	1	String	Identifier of the subscription to application LCM operation occurrence notification.
operationState	1	Enum (inlined)	Operation state: STARTING: the LCM operation starting. PROCESSING: the LCM operation is currently in execution. COMPLETED: the LCM operation has been completed. FAILED: The LCM operation has failed and it cannot be retried, as it is determined that such action will not succeed. FAILED_TEMP: The LCM operation has failed and execution has stopped, but the execution of the operation is not considered to be closed.
stateEnteredTime	1	TimeStamp	Date and time when the current state was entered.
startTime	1	TimeStamp	Date and time of the start of the operation.
IcmOperation	1	Enum (inlined)	Type of the actual LCM operation represented by this application instance LCM operation occurrence: INSTANTIATE. OPERATE. TERMINATE. This attribute is associated to the operationParams.

Attribute name	Cardinality	Data type	Description	
operationParams	01	InstantiateAp pRequest OR OperateApp Request OR TerminateAp pRequest	Input parameters of the LCM operation. This attribute shall be formatted according to the request data type of the related LCM operation. The following mapping between LCM operation and the data type of this attribute shall apply: INSTANTIATE: InstantiateAppRequest. OPERATE: OperateAppRequest. TERMINATE: TerminateAppRequest. This attribute shall be present if this data type is returned in a response to reading an individual resource. See note 2.	
isCancelPending	01	Boolean	If the application LCM operation occurrence operationState is in "PROCESSING" state and the operation is being cancelled, this attribute shall be set to true. Otherwise, it shall be set to false.	
cancelMode	01	CancelMode	The mode of a cancellation: GRACEFUL: Indicates ongoing resource management operations in the underlying system are being allowed to complete execution or timing out. FORCEFUL: Indicates ongoing resource management operations in the underlying system are being forcefully cancelled. Shall be present when isCancelPending equals true and shall be absent otherwise.	
_links	1	Structure (inlined)	Links to resources related to this resource.	
>self	1	LinkType	URI of this resource.	
>appInstance	1	LinkType	Link to the application instance that the operation applies to.	
NOTE 1: Void. NOTE 2: This object contains structured data, and shall comply with the provisions of clause 4 of IETF RFC 8259 [5].				

6.2.2.14 Type: AppLcmOpOccSubscriptionRequest

6.2.2.14.1 Description

This data type represents a subscription request to notification of application life cycle management operation occurrence. It shall comply with provisions in clause 6.2.2.14.2.

6.2.2.14.2 Attributes

The attributes of data type are specified in the table 6.2.2.14.2-1.

Table 6.2.2.14.2-1: Attributes of AppLcmOpOccSubscriptionRequest

Attribute name	Cardinality	Data type	Description
subscriptionType	1	String	Shall be set to "AppLcmOpOccStateChangeSubscription".
callbackUri	1	Uri	The URI of the endpoint for the subscription related notification to be sent to.
appLcmOpOccSub scriptionFilter	01		Subscription filter criteria to match specific application LCM operation occurrences.

6.2.2.15 Type: AppLcmOpOccSubscriptionInfo

6.2.2.15.1 Description

This data type represents a subscription to notifications of application life cycle management operation occurrence. It shall comply with provisions in clause 6.2.2.15.2.

6.2.2.15.2 Attributes

The attributes of data type are specified in the table 6.2.2.15.2-1.

Table 6.2.2.15.2-1: Attributes of AppLcmOpOccSubscriptionInfo

Attribute name	Cardinality	Data type	Description
id	1	String	Identifier of this subscription resource.
subscriptionType	1	String	Shall be set to "AppLcmOpOccStateChangeSubscription".
callbackUri	1	Uri	The URI of the endpoint for the subscription related notification to be sent to.
appLcmOpOccSu bscriptionFilter	01	AppLcmOpOccSub scriptionFilter	Criteria used to select application LCM operation occurrences on which to send notifications related to this subscription.
_links	1	Structure (inlined)	Links to resources related to this resource.
>self	1	LinkType	URI of this resource.

6.2.2.16 Type: AppLcmOpOccNotification

6.2.2.16.1 Description

This data type represents a notification related to state changes of an application LCM operation occurrence which informs the subscribers. It shall comply with provisions in clause 6.2.2.16.2.

6.2.2.16.2 Attributes

The attributes of data type are specified in the table 6.2.2.16.2-1.

Table 6.2.2.16.2-1: Attributes of AppLcmOpOccNotification

Attribute name	Cardinality	Data type	Description	
id	1	String	Identifier of this notification. If a notification is sent multiple times due to multiple subscriptions, the "notificationId" attribute of all these notifications shall have the same value.	
notificationType	1	String Discriminator for the different notification types. Shall be set to "AppLcmOpOccStateChangeSubscription" for this notification type.		
operationType	1	Enum (inlined) Type of the LCM operation represented by this application instance LCM operation occurrence.		
			Permitted values: • INSTANTIATE.	
			OPERATE. TERMINATE.	
operationState	1	Enum (inlined) Operation state:		
			 STARTING: the LCM operation starting. PROCESSING: the LCM operation is currently in execution. COMPLETED: the LCM operation has been completed. FAILED: The LCM operation has failed and it cannot be retried, as it is determined that such action will not succeed. FAILED_TEMP: The LCM operation has failed and execution has stopped, but the execution of the operation is not considered to be closed. 	

Attribute name	Cardinality	Data type	Description
subscriptionId	1	String	Identifier of the subscription to this notification.
timeStamp	1	TimeStamp	Date and time of the notification generation.
appLcmOpOccld	1	String	Identifier of application lifecycle management operation occurrence.
appInstanceId	1	String	Identifier of application instance.
_links	1	Structure (inlined)	Links to resources related to this notification.
>applnstance	1	LinkType	Link to the resource representing the application instance to which the notified change applies.
>subscription	1	LinkType	Link to the related subscription.
>appLcmOpOcc	1	LinkType	Link to the application lifecycle management operation occurrence that this notification is related to.

6.2.2.17 Type: MECHostInformation

6.2.2.17.1 Description

The data type represents the parameters of MEC host information.

6.2.2.17.2 Attributes

The attributes of the data type are specified in table 6.2.2.17.2-1.

Table 6.2.2.17.2-1: Attributes of MECHostInformation

Attribute name	Cardinality	Data type	Description	
hostName	01	String	Human-readable name of MEC host.	
hostld	1	•	Deployment-specific information to identify a MEC host. See note.	
NOTE: This information can be structured to cater for host identification schemes that are more complex than a simple identifier, e.g. when referring to the structure of an NFVI.				

6.2.2.18 Type: VimConnectionInfo

6.2.2.18.1 Description

The VimConnectionInfo data type specifies the connection information of VIM for managing the resources of the application instance.

6.2.2.18.2 Attributes

The attributes of VimConnectionInfo data type are specified in the table 6.2.2.18.2-1.

Table 6.2.2.18.2-1: Attributes of VimConnectionInfo

Attribute name	Cardinality	Data type	Description
id	1	String	The identifier of the VIM Connection. This identifier is managed by the MEO.
vimld	01	String	The identifier of the VIM instance. This identifier is managed by the MEO. Shall be present to address additional information about the VIM if
			such information has been configured into the MEPM by means outside the scope of the present document, and should be absent otherwise.

Attribute name	Cardinality	Data type	Description
vimType	1	String	Discriminator for the different types of the VIM information.
			The value of this attribute determines the structure of the "interfaceInfo" and "accessInfo" attributes, based on the type of the VIM.
			The set of permitted values is expected to change over time as new types or versions of VIMs become available.
interfaceInfo	01	KeyValuePairs	Information about the interface or interfaces to the VIM, if applicable, such as the URI of an interface endpoint to communicate with the VIM. The applicable keys are dependent on the content of vimType.
			Alternatively, such information may have been configured into the VNFM and bound to the vimId.
accessInfo	01	KeyValuePairs	Authentication credentials for accessing the VIM, and other access- related information such as tenants or infrastructure resource groups. The applicable keys are dependent on the content of vimType.
			If the VimConnectionInfo structure is part of an HTTP response message content, sensitive attributes that are children of this attributes (such as passwords) shall not be included.
			If the VimConnectionInfo structure is part of an HTTP request message content, sensitive attributes that are children of this attribute (such as passwords) shall be present if they have not been provisioned out of band.
extra	01	KeyValuePairs	VIM type specific additional information. The applicable structure, and whether or not this attribute is available, is dependent on the content of vimType.

6.2.2.19 Type: AppInstanceSubscriptionLinkList

6.2.2.19.1 Description

The data type represents a subscription link list of notification on application lifecycle management. It shall comply with provisions in clause 6.2.2.19.2.

6.2.2.19.2 Attributes

The attributes of data type are specified in the table 6.2.2.19.2-1.

Table 6.2.2.19.2-1: Attributes of SubscriptionLinkList

Attribute name	Cardinality	Data type	Description
_links	1	Structure (inlined)	List of hyperlinks related to the resource.
>self	1	LinkType	URI of this resource.
>subscriptions	0N	array (Structure (inlined))	A link list to the subscriptions.
>>href	1	Uri	The URI referring to the subscription.
>>subscriptionType	1	AppInstanceSubsc riptionType	Type of the subscription.

6.2.2.20 Referenced simple data types and enumerations

6.2.2.20.1 Introduction

This clause defines simple data types and enumerations.

6.2.2.20.2 Simple data types

The simple data type defined for this API are provided in table 6.2.2.20.2-1.

Table 6.2.2.20.2-1: Simple data types

Type name	Description
AppInstanceSubscriptionType	String representing the type of a subscription. Permitted values: "AppInstanceStateChangeSubscription": subscription to notifications relating application operational state change. "AppLcmOpOccStateChangeSubscription": subscription to notification relating application lifecycle management operation occurrence state change. "AppIdentifierCreationSubscription": subscription to notification relating application instance identifier creation. "AppIdentifierDeletionSubscription": subscription to notification relating application instance identifier deletion.

6.2.2.20.3 Enumeration

None defined.

6.2.2.21 Type: ConfigPlatformForAppRequest

6.2.2.21.1 Description

This data type represents the parameters for configuring the MEP to run an application instance. It shall comply with the provisions in clause 6.2.2.21.2.

6.2.2.21.2 Attributes

The attributes of data type are specified in the table 6.2.2.21.2-1.

Table 6.2.2.21.2-1: Attributes of ConfigPlatformForAppRequest

Attribute name	Cardinality	Data type	Description
appServiceRequired	0N	array(ServiceDependency)	Describes services a MEC application requires to run.
appServiceOptional	0N	array(ServiceDependency)	Describes services a MEC application may use if available.
appServiceProduced	0N	array(ServiceDescriptor)	Describes services a MEC application is able to produce to the platform or other MEC applications. Only relevant for service-producing apps.
appFeatureRequired	0N	array(FeatureDependency)	Describes features a MEC application requires to run.
appFeatureOptional	0N	array(FeatureDependency)	Describes features a MEC application may use if available.
transportDependencies	0N	array(TransportDependency)	Transports, if any, that this application requires to be provided by the platform. These transports will be used by the application to deliver services provided by this application. Only relevant for service-producing apps.
appTrafficRule	0N	array(TrafficRuleDescriptor)	Describes traffic rules the MEC application requires.
appDNSRule	0N	array(DNSRuleDescriptor)	Describes DNS rules the MEC application requires.
appLatency	01	LatencyDescriptor	Describes the maximum latency tolerated by the MEC application.
userContextTransferCapab ility	01	UserContextTransferCapabil ity	If the application supports the user context transfer capability, this attribute shall be included.

Attribute name	Cardinality	Data type	Description
appNetworkPolicy	01	''	If present, it represents the application
			network policy of carrying the application traffic.

6.2.2.22 Type: MepInformation

6.2.2.22.1 Description

The data type represents the parameters of MEC platform information. It shall comply with the provisions in clause 6.2.2.22.2.

6.2.2.22.2 Attributes

The attributes of the data type are specified in table 6.2.2.22.2-1.

Table 6.2.2.22.1: Attributes of MepInformation

Attribute name	Cardinality	Data type	Description
mepName	01	String	Human-readable name of MEC platform.
mepld	1	String	Deployment-specific identifier of MEC platform.

6.2.2.23 Type: AppTermCandsForCoord

6.2.2.23.1 Description

The AppTermCandsForCoord data type represents the parameters to provide candidates of applications to terminate in pre-emption situations for LCM coordination exchanges.

6.2.2.23.2 Attributes

The attributes of the data type are specified in table 6.2.2.23.2-1.

Table 6.2.2.23.2-1: Attributes of AppTermCandsForCoord

Attribute name	Cardinality	Data type	Description
terminationOptions	1N		Sets of application options for the MEO/MEAO to select from as candidates for termination. The MEO/MEAO shall select one or more of these alternate options to pass to the OSS when utilizing the LCM coordination exchange in pre-emption situations. For each option, the MEO/MEAO may select all, or a subset, of the candidate set's members.
>appInstIdTerminationCands	1N		List of application instance identifiers, constituting a candidate set for termination.

6.2.2.24 Void

6.2.2.25 Type: ApplnstldCreationSubscriptionRequest

6.2.2.25.1 Description

The data type represents the input parameters of "subscription operation" to notification of application instance identifier creation.

6.2.2.25.2 Attributes

The attributes of the data type are specified in the table 6.2.2.25.2-1.

Table 6.2.2.25.2-1: Attributes of ApplnstldCreationSubscriptionRequest

Name	Data type	Cardinality	Remarks	
subscriptionType	String	1	Shall be set to "AppIdentifierCreationSubscription".	
callbackUri	Uri	1	The URI of the endpoint for the subscription related notification to be sent to.	
appInstanceSubs criptionFilter	AppInstanceSubsc riptionFilter	01 Criteria used to filter application instances for which to send notifications related to this subscription. See note.		
NOTE: If present, the value of attribute "appInstSelectorType" in appInstanceSubscriptionFilter can only be set as				

6.2.2.26 Type: AppInstIdCreationSubscriptionInfo

6.2.2.26.1 Description

The data type represents a subscription to notification of application instance identifier creation. It shall comply with provisions in clause 6.2.2.26.2.

6.2.2.26.2 Attributes

The attributes of data type are specified in the table 6.2.2.26.2-1.

Table 6.2.2.26.2-1: Attributes of ApplnstldCreationSubscriptionInfo

Attribute name	Cardinality	Data type	Description
id	1	String	Identifier of the subscription to application instance operational state change notification.
subscriptionType	1	String	Shall be set to "AppIdentifierCreationSubscription".
callbackUri	1	Uri	The URI of the endpoint for the subscription related notification to be sent to.
appInstanceSubsc riptionFilter	01	AppInstanceSubsc riptionFilter	Criteria used to select application instances on which to send notifications related to this subscription.
_links	1	Structure (inlined)	Links to resources related to this resource.
>self	1	LinkType	URI of this resource.

6.2.2.27 Type: ApplnstanceIdentifierCreationNotification

6.2.2.27.1 Description

This data type represents a notification for informing the subscribers about the creation of a new "individual application instance" resource and the associated application instance identifier. It shall comply with provisions in clause 6.2.2.27.2.

6.2.2.27.2 Attributes

The attributes of data type are specified in the table 6.2.2.27.2-1.

Table 6.2.2.27.2-1: Attributes of ApplnstanceIdentifierCreationNotification

Attribute name	Cardinality	Data type	Description
id	1	String	Identifier of this notification. If a notification is sent multiple times due to multiple subscriptions, the "notificationId" attribute of all these notifications shall have the same value.
notificationType	1	String	Discriminator for the different notification types. Shall be set to "AppIdentifierCreationSubscription" for this notification type.
subscriptionId	1	String	Identifier of the subscription related to this notification.
timeStamp	1	TimeStamp	Date and time of the notification generation.
appInstanceId	1	String	The created application instance Identifier.
_links	1	Structure (inlined)	Links to resources related to this notification.
>subscription	1	LinkType	A link to the related subscription.
>appInstance	1	LinkType	Link to the resource representing the created application instance.

6.2.2.28 Type: AppInstIdDeletionSubscriptionRequest

6.2.2.28.1 Description

The data type represents the input parameters of "subscription operation" to notification of application instance identifier deletion.

6.2.2.28.2 Attributes

The attributes of the data type are specified in the table 6.2.2.28.2-1.

Table 6.2.2.28.2-1: Attributes of ApplnstldDeletionSubscriptionRequest

Name	Data type	Cardinality	Remarks
subscriptionType	String	1	Shall be set to "AppIdentifierDeletionSubscription".
callbackUri	Uri	1	The URI of the endpoint for the subscription related notification to be sent to.
1 1 1	AppInstanceSubsc riptionFilter	01	Criteria used to filter application instances for which to send notifications related to this subscription.

6.2.2.29 Type: AppInstIdDeletionSubscriptionInfo

6.2.2.29.1 Description

The data type represents a subscription to notification of application instance identifier deletion. It shall comply with provisions in clause 6.2.2.29.2.

6.2.2.29.2 Attributes

The attributes of data type are specified in the table 6.2.2.29.2-1.

Table 6.2.2.29.2-1: Attributes of ApplnstldDeletionSubscriptionInfo

Attribute name	Cardinality	Data type	Description
id	1	String	Identifier of the subscription to application instance operational
			state change notification.
subscriptionType	1	String	Shall be set to "AppIdentifierDeletionSubscription".
callbackUri	1	Uri	The URI of the endpoint for the subscription related notification
			to be sent to.
appInstanceSubsc	01	AppInstanceSubsc	Criteria used to select application instances on which to send
riptionFilter		riptionFilter	notifications related to this subscription.
_links	1	Structure (inlined)	Links to resources related to this resource.
>self	1	LinkType	URI of this resource.

6.2.2.30 Type: ApplnstanceIdentifierDeletionNotification

6.2.2.30.1 Description

This data type represents a notification for informing the subscribers about the deletion of an "individual application instance" resource and the associated application instance identifier. It shall comply with provisions in clause 6.2.2.30.2.

6.2.2.30.2 Attributes

The attributes of data type are specified in the table 6.2.2.30.2-1.

Table 6.2.2.30.2-1: Attributes of ApplnstanceIdentifierDeletionNotification

Attribute name	Cardinality	Data type	Description
id	1	String	Identifier of this notification. If a notification is sent multiple times
			due to multiple subscriptions, the "notificationId" attribute of all
			these notifications shall have the same value.
notificationType	1	String	Discriminator for the different notification types. Shall be set to
			"AppIdentifierDeletionSubscription" for this notification type.
subscriptionId	1	String	Identifier of the subscription related to this notification.
timeStamp	1	TimeStamp	Date and time of the notification generation.
appInstanceId	1	String	The deleted application instance Identifier.
_links	1	Structure (inlined)	Links to resources related to this notification.
>subscription	1	LinkType	A link to the related subscription.
>appInstance	1	LinkType	Link to the resource representing the deleted application
			instance.

6.2.2.31 Type: LocationInformation

6.2.2.31.1 Description

The LocationInformation data type represents the location information of the site hosting the MEC application instance. The location information can be represented as a country code, plus a civic address and/or geographical position.

6.2.2.31.2 Attributes

The attributes of LocationInformation are shown in table 6.2.2.31.2-1.

Table 6.2.2.31.2-1: Attributes of LocationInformation

Attribute name	Cardinality	Data type	Description
countryCode	1	String	The two-letter ISO 3166 [3] country code in capital letters where an instance is deployed.
civicAddress	01	Structure (inlined)	Provides the civic address of the site hosting the MEC application instance.
>civicAddressElement	1N	array(Structure (inlined))	Provides elements comprising a single civic address as described in section 3.4, with accompanying example in section 5 of IETF RFC 4776 [2].
>>caType	1	Integer	Describe the content type of caValue. The value of caType shall comply with section 3.4 of IETF RFC 4776 [2].
>>caValue	1	String	Content of civic address element corresponding to the caType. The format caValue shall comply with section 3.4 of IETF RFC 4776 [2].
geographicalPosition	01	String	Geographical position (i.e. latitude and longitude) where an instance is deployed. The content of this attribute shall follow the provisions for the "Point" geometry object as defined in IETF RFC 7946 [8].

NOTE: At least one of civicAddress or geographicalPosition shall be present. If both are present, they shall specify the same location, bound by the precision of the provided coordinates.

6.2.2.32 Type: CancelMode

6.2.2.32.1 Description

This data type represents the valid modes of cancelling an application LCM operation. It shall comply with the provisions in clause 6.2.2.32.2. In either mode, the server shall not start any new application LCM and resource management operations. If graceful cancellation is selected, the server shall wait for existing operations to complete or timeout. If forcefully cancellation is selected, the server shall cancel the ongoing application LCM and resource management operations and then wait for those cancellations to complete or timeout. In either mode, the server shall place the operation occurrence into the FAILED_TEMP state once the cancellation is completed.

6.2.2.32.2 Attributes

The attributes of data type are specified in the table 6.2.2.32.2-1.

Table 6.2.2.32.2-1: Attributes of CancelMode

Attribute name	Cardinality	Data type	Description
CancelMode	1	Enum (inlined)	Indicates the intervention action to be taken.
			 GRACEFUL: Indicates ongoing resource management operations in the underlying system are allowed to complete execution or time out.
			FORCED: Indicates ongoing resource management operations in the underlying system are to be cancelled without allowing them to complete execution or time out.

6.2.2.33 Type: McioInfo

6.2.2.33.1 Description

This data type represents the information about an MCIO representing the application instance realized by one or a set of OS containers.

6.2.2.33.2 Attributes

The attributes of McioInfo shall follow the definition in clause 8.3.3.33.2 of ETSI GS NFV-IFA 013 [15], with the following consideration:

• A VNF corresponds to MEC application, a VNFC instance corresponds to a MEC application instance.

6.2.3 Application package information model

6.2.3.1 Introduction

This clause defines data structures to be used by the APIs of application package management.

6.2.3.2 Type: CreateAppPkg

6.2.3.2.1 Description

The data type CreateAppPkg represents the parameters for creating a new application package resource. It shall comply with attributes in clause 6.2.3.2.2.

6.2.3.2.2 Attributes

The attributes of CreateAppPkg data type shall follow the specification in table 6.2.3.2.2-1.

Table 6.2.3.2.2-1: Attributes of CreateAppPkg

Attribute name	Cardinality	Data type	Description	
appPkgName	1	String	Name of the application package to be onboarded.	
appPkgVersion	1	String	Version of the application package to be onboarded.	
			The appPkgName with appPkgVersion can be used to uniquely	
			identify the application package.	
appProvider	01	String	The provider's name of the application package to be on-boarded.	
checksum	1	Checksum	Checksum of the application package to be on-boarded.	
userDefinedData	01	KeyValuePairs	User defined data for the application package to be on-boarded.	
appPkgPath	01	Uri	Address information of the application package to be on-boarded.	
			See note.	
NOTE: It is for further study how to convey appPkgPath, and align with ETSI GS NFV-SOL 005 [i.7].				

6.2.3.3 Type: AppPkgInfo

6.2.3.3.1 Description

The data type AppPkgInfo represents the parameters for an application package resource. It shall comply with provisions in clause 6.2.3.3.2.

6.2.3.3.2 Attributes

The attributes of AppPkgInfo data type are specified in the table 6.2.3.3.2-1.

Table 6.2.3.3.2-1: Attributes of AppPkgInfo

Attribute name	Cardinality	Data type	Description
id	1	String	Identifier of the application package resource. This
			identifier is allocated by the MEO.
appDld	01	String	The application descriptor identifier. It is managed by
			the application provider to identify the application
			package and the application descriptor in a globally
			unique way.
			It is copied from the AppD of the on-boarded application
			package.
			It shall be present after the application package content
			has been on-boarded and absent otherwise.
appProvider	01	String	The provider's name of the on-boarded application
			package.
			It is copied from the AppD of the on-boarded application
			package.
			It shall be present after the application package content has been on-boarded and absent otherwise.
appName	01	String	Name of the on-boarded application.
аррічаніе	01	String	It is copied from the AppD of the on-boarded application
			package.
			It shall be present after the application package content
			has been on-boarded and absent otherwise.
appSoftwareVersion	01	String	Software version of the application. This is updated
appoorting of ordion	0	Cunig	when there is any change to the software in the on-
			boarded application package.
			This information is copied from the AppD. It shall be
			present after the application package content has been
			on-boarded and absent otherwise.
appDVersion	01	String	Version of the application descriptor.
' '			It is copied from the AppD of the on-boarded application
			package.
			It shall be present after the application package content
			has been on-boarded and absent otherwise.
checksum	1	Checksum	Checksum of the on-boarded application package.

Attribute name	Cardinality	Data type	Description
signingCertificate	01	String	The singleton signing certificate if it is included as a file
			in the application package.
			This attribute shall not be present before the application
			package content is on-boarded.
softwareImages	0N	array(AppPkgSWImag	Information of application software image in application
		eInfo)	package. See note 1.
			This attribute shall not be present before the application
	ļ		package content is on-boarded.
additionalArtifacts	0N	array(AppPkgArtifactInf	Additional information of application package artifacts
		0)	that are not application software images. See note 2.
			This attribute shall not be present before the application
1 1 0 1	1	- /: I: D	package content is on-boarded.
onboardingState	1	Enum (inlined)	On-boarding state of application package:
			CREATED: The application package resource has
			been created.
			UPLOADING: The associated application package
			content is being uploaded.
			PROCESSING: The associated application
			package content is being processed, e.g.
			validation.
			ONBOARDED: The associated application
an arational Ctata	1	Faum (inlined)	package content is successfully onboarded.
operationalState	1	Enum (inlined)	Operational state of the on-boarded application
			package:
			ENABLED: the application package can be used for instantiation of new application instances.
			DISABLED: the application package cannot be
			used for further application instantiation requests.
usageState	1	Enum (inlined)	Usage state of the on-boarded instance of the
dsageotate	•	Litam (illimica)	application package:
			IN_USE: application instances instantiated from
			this package exist.
			NOT_IN_USE: No application instance instantiated
			from this package exist.
mecInfo	0N	array(String)	The MEC version that compatible with this application.
		3,	This information is copied from the AppD. It shall be
			present after the application package content has been
			on-boarded and absent otherwise.
userDefinedData	01	KeyValuePairs	User defined data for the application package.
onboardingFailureDet	01	ProblemDetails	Failure details of current on-boarding procedure. See
ails			ETSI GS MEC 009 [4].
_links	1	Structure (inlined)	Links to resources related to this resource.
>self	1	LinkType	Self referring URI.
>appD	1	LinkType	Link to the appD resource.
>appPkgContent	1	LinkType	Link to the "Onboarded application package content"
			resource.
>vnfPkgInfo	01	LinkType	Link to the corresponding VNF package resource at
			NFVO. See note 3.
			This attribute shall not be present before the application
	1		package content is on-boarded.
			tion data model is related to virtualisation method and not
specified in	the present do	cument.	

NOTE 3: This attribute applies only for the MEAO.

Table 6.2.3.3.2-2 provides the attribute mapping information between AppPkgInfo and VnfPkgInfo after on-boarding application package to VNF as a VNF package.

specified in the present document.

NOTE 2: The data type of additional information of application package artifacts is not specified in the present document.

Table 6.2.3.3.2-2: Attributes mapping between AppPkgInfo and VnfPkgInfo

AppPkgInfo Attribute	Map to VnfPkgInfo Attribute	Description
id	id	See note 1
appDld	vnfdld	See note 1
appProvider	vnfProvider	See note 2
appName	vnfProductName	See note 1
appSoftwareVersion	vnfSoftwareVersion	See note 1
appDVersion	vnfdVersion	See note 1
checksum	checksum	See note 4
signingCertificate	signingCertificate	See note 2
softwareImages	softwareImages	See note 1
additionalArtifacts	additionalArtifacts	See note 2
onboardingState	onboardingState	See note 3
operationalState	operationalState	See note 3
usageState	usageState	See note 3
mecInfo	vnfmInfo	See note 4
userDefinedData	userDefinedData	See note 2
onboardingFailureDetails	onboardingFailureDetails	See note 2
_links	_links	See note 4
>self	>self	See note 4
>appD	>vnfd	See note 5
>appPkgContent	>packageContent	See note 5
NOTE 1: MEAO maps those attribu	utes between AppPkgInfo and VnfPkgInfo	

- NOTE 1: MEAO maps those attributes between AppPkgInfo and VnfPkgInfo.
- NOTE 2: MEAO maps those attributes between AppPkgInfo and VnfPkgInfo if it is included in AppPkgInfo.
- NOTE 3: The state attributes of the MEC package info correspond to the states of the VNF package.
- NOTE 4: MEAO does not map those attributes between AppPkgInfo and VnfPkgInfo.
- NOTE 5: MEAO queries information from those URI in VnfPkgInfo and cache locally to those URI in AppPkgInfo.

6.2.3.4 Type: AppPkgSubscriptionInfo

6.2.3.4.1 Description

The data type represents a subscription to notification of application package management for the onboarding, or operational state change of application package. It shall comply with provisions in clause 6.2.3.4.2.

6.2.3.4.2 Attributes

The attributes of data type are specified in the table 6.2.3.4.2-1.

Table 6.2.3.4.2-1: Attributes of AppPkgSubscriptionInfo

Attribute name	Cardinality	Data type	Description
id	1	String	Identifier of the subscription to application package notification.
subscriptionType	1	AppPkgSubscriptio	Type of subscription.
		nType	
callbackUri	1	Uri	The URI of the endpoint for the subscription related notification
			to be sent to.
_links	1	Structure (inlined)	Links to resources related to this resource.
>self	1	LinkType	URI of this resource.

6.2.3.5 Type: AppPkgSubscriptionLinkList

6.2.3.5.1 Description

The data type represents a subscription link list of notification on application package management. It shall comply with provisions in clause 6.2.3.5.2.

6.2.3.5.2 Attributes

The attributes of data type are specified in the table 6.2.3.5.2-1.

Table 6.2.3.5.2-1: Attributes of AppPkgSubscriptionLinkList

Attribute name	Cardinality	Data type	Description
_links	1	Structure (inlined)	Links to resources related to this resource.
>self	1	LinkType	URI of this resource.
>subscriptions	0N	array (Structure (inlined))	A link list to the subscriptions to an application package.
>>href	1	Uri	The URI referring to the subscription.
>>subscriptionType	1	AppPkgSubscriptio nType	Type of the subscription.

6.2.3.6 Type: AppPkgNotification

6.2.3.6.1 Description

This data type represents an application package management notification for informing the subscribers about onboarding application package resources. The notification is triggered when a new application package is onboarded.

It shall comply with provisions in clause 6.2.3.6.2.

6.2.3.6.2 Attributes

The attributes of data type are specified in the table 6.2.3.6.2-1.

Table 6.2.3.6.2-1: Attributes of AppPkgNotification

Attribute name	Cardinality	Data type	Description
id	1	String	Identifier of this notification. If a notification is sent multiple times due to multiple subscriptions, the "notificationId" attribute of all these notifications shall have the same value.
notificationType	1	String	Discriminator for the different notification types: "AppPackageOnBoarded": notification of the new onboarded application package. "AppPackageEnabled": notification of the operational state change of onboarded application package. "AppPackageDisabled": notification of the onboarded application package disabled. "AppPackageDeleted": notification of the application package deleted.
subscriptionId	1	String	Identifier of the subscription to this notification.
timeStamp	1	TimeStamp	Date and time of the notification generation.
appPkgld	1	String	Identifier of the onboarded application package.
appDld	1	String	The application descriptor identifier identifies the application package and the application descriptor in a globally unique way.
operationalState	1	Enum (inlined)	Operational state of the application package:
_links	1	Structure (inlined)	Links to resources related to this notification.
>subscription	1	LinkType	A link to the related subscription.

6.2.3.7 Type: AppPkgSubscription

6.2.3.7.1 Description

The data type represents the input parameters of "subscription operation" to notification of application package management for the onboarding, or operational state change of application package.

6.2.3.7.2 Attributes

The attributes of data type are specified in the table 6.2.3.7.2-1.

Table 6.2.3.7.2-1: Attributes of AppPkgSubscription

Name	Data type	Cardinality	Remarks
callbackUri	Uri	1	The URI of the endpoint for the subscription related notification to be
			sent to.
subscriptionType	AppPkgSubsc	1	Type of the subscription.
	riptionType		
appPkgFilter	array(AppPkg	0N	The attribute-based filter is to filter application packages on which
	Filter)		the query applies.

6.2.3.8 Type: AppPkgInfoModifications

6.2.3.8.1 Description

The data type represents modifications of the "AppPkgInfo" data type that can be requested to perform "application package operation".

6.2.3.8.2 Attributes

The attributes of data type are specified in the table 6.2.3.8.2-1.

Table 6.2.3.8.2-1: Attributes of AppPkgInfoModifications

Name	Data type	Cardinality	Remarks
operationalState	Enum (inlined)	1	New value of the "operationalState" attribute of the "OnboardedAppPkgInfo" structure.
			Permitted values

6.2.3.9 Referenced simple data types and enumerations

6.2.3.9.1 Introduction

This clause defines simple data types and enumerations.

6.2.3.9.2 Simple data types

The simple data type defined for this API are provided in table 6.2.3.9.2-1.

Table 6.2.3.9.2-1: Simple data types

Type name	Description		
AppPkgSubscriptionType	String representing the type of a subscription. Permitted values: "AppPackageOnBoardingSubscription": subscription to notifications relating newly onboarded application packages. "AppPackageChangeSubscription": subscription to notifications relating onboarded application package operational state change or usage state		
	 change. "AppPackageDeletionSubscription": subscription to notification relating application package deletion. 		

6.2.3.9.3 Enumeration

None defined.

6.2.3.10 Type: AppPkgFilter

6.2.3.10.1 Description

This data type represents subscription filter criteria to match application package. The AppPkgFilter shall comply with provisions in clause 6.2.3.10.2.

6.2.3.10.2 Attributes

The attributes of the data type are specified in table 6.2.3.10.2-1.

Table 6.2.3.10.2-1: Attributes of AppPkgFilter

Attribute name	Cardinality	Data type	Description
appPkgInfold	01	String	Match the application package identifier which is allocated
			by the MEO. See note.
appDld	01	String	Match the application descriptor identifier which is allocated
			by the application provider. See note.
appProvider	01	String	Match the provider's name of the onboarded application.
appName	01	String	Match the name of the onboarded application.
appSoftwareVersion	01	String	Match the software version of the application package.
appDVersion	01	String	Match the version of the application descriptor.
operationalState	01	Enum (inlined)	Match particular operational state of the application package: • ENABLED: the application package can be used for instantiation of new application instances. • DISABLED: the application package cannot be used for further application instantiation requests. May be present if the "subscriptionType" attribute contains the value "AppPackageChangeSubscription", and shall be
usageState NOTE: The attribut	01	Enum (inlined)	absent otherwise. Match particular usage state of the application package: IN_USE: application instances instantiated from this package exist. NOT_IN_USE: No application instance instantiated from this package exist. May be present if the "subscriptionType" attribute contains the value "AppPackageChangeSubscription", and shall be absent otherwise. are alternatives to reference particular application package in a

filter. They should not be used both in the same filter instance, but one alternative should be chosen.

6.2.4 Granting information model

6.2.4.1 Introduction

This clause defines data types used in the granting resource.

6.2.4.2 Type: GrantRequest

6.2.4.2.1 Description

This type represents a grant request. Refer to clause 9.5.2.2 of ETSI GS NFV-SOL 003 [7].

6.2.4.2.2 Attributes

The attributes of the data type are specified in table 6.2.4.2.2-1.

Table 6.2.4.2.2-1: Attributes of GrantRequest

Attribute name	Cardinality	Data type	Description
appInstanceId	1	String	Identifier of the application instance which this grant request is related to. Shall also be provided for application instances that not yet exist but are planned to exist in the future, i.e. if the grant is requested for Instantiate.
appLcmOpOccId	1	String	The identifier of the application lifecycle management operation occurrence associated to the GrantRequest.
appDld	1	String	Identifier of the AppD that defines the application for which the LCM operation is to be granted.
operation	1	Enum (inlined)	The lifecycle management operation for which granting is requested: • INSTANTIATE. • OPERATE. • TERMINATE. See notes 1 and 2.
addResources	0N	array(ResourceDefin ition)	List of resource definitions in the AppD for resources to be added by the LCM operation which is related to this grant request, with one entry per resource.
tempResources	0N	array(ResourceDefin ition)	List of resource definitions in the AppD for resources to be temporarily instantiated during the runtime of the LCM operation which is related to this grant request. See note 3.
removeResources	0N	array(ResourceDefin ition)	Removed by the LCM operation which is related to this grant request, with one entry per resource.
updateResources	0N	array(ResourceDefin ition)	Provides the definitions of resources to be modified by the LCM operation which is related to this grant request, with one entry per resource.
additionalParams	01	KeyValuePairs	MEPM, specific to the application and the LCM operation.
_links	1	Structure (inlined)	Links to resources related to this request.
>appLcmOpOcc	1	LinkType	Related lifecycle management operation occurrence.
>appInstance	1	LinkType	Related application instance.

NOTE 1: Other application LCM operations can be executed by the MEPM without requesting granting.

NOTE 2: If the granting request is for Instantiate, addResources shall be present.

NOTE 3: The MEO will assume that the MEPM will be responsible to both allocate and release the temporary resource during the runtime of the LCM operation. This means, the resource can be allocated and consumed after the "start" notification for the LCM operation is sent by the MEPM, and the resource will be released before the "result" notification of the application LCM operation is sent by the MEPM.

6.2.4.3 Type: ResourceDefinition

6.2.4.3.1 Description

This type provides information of an existing or proposed resource used by the application. Refer to clause 9.5.3.2 of ETSI GS NFV-SOL 003 [7].

6.2.4.3.2 Attributes

The attributes of the data type are specified in table 6.2.4.3.2-1.

Table 6.2.4.3.2-1: Attributes of ResourceDefinition

Attribute name	Cardinality	Data type	Description
id	1	String	Identifier of this "ResourceDefinition" structure, unique at
			least within the scope of the "GrantRequest" structure.
type	1	Enum (inlined)	Type of the resource definition referenced. Permitted values:
vduld	01	String	Reference to the related VDU in the AppD applicable to this resource. Shall only be present if a VDU is applicable to this resource.
resourceTemplateId	1N	array(String)	Reference to a resource template in the AppD as follows: • If type="COMPUTE": VirtualComputeDescriptor, • If type="LINKPORT": AppExtCpd, • If type="STORAGE": VirtualStorageDescriptor, • If type="OSCONTAINER": osContainerDescriptor. Cardinality may be greater than "1" when Type ="OSCONTAINER" and multiple references to OsContainerDescriptor are present in the AppD. Cardinality shall be "1" otherwise.
resource	1	Structure (inlined)	Resource information for an existing resource. Shall be present for resources that are planned to be deleted or modified. Shall be absent otherwise.
>vimConnectionInfo	1	VimConnectionInfo	Specifies the connection information of VIM for the resources of the application instance.
>resourceld	1	String	Identifier of the resource in the scope of the VIM.
NOTE: This permi	tted value refle	ects the ETSI NFV inte	rpretation of the cloud native workloads.

6.2.4.4 Type: Grant

6.2.4.4.1 Description

This type represents a grant. Refer to clause 9.5.2.3 of ETSI GS NFV-SOL 003 [7].

6.2.4.4.2 Attributes

The attributes of the data type are specified in table 6.2.4.4.2-1.

Table 6.2.4.4.2-1: Attributes of Grant

Attribute name	Cardinality	Data type	Description
id	1	String	Identifier of the Grant.
appInstanceId	1	String	Identifier of the application instance which this Grant is related to.
appLcmOpOccld	1	String	The identifier of the application lifecycle management operation occurrence associated to the Grant.

Attribute name	Cardinality	Data type	Description
vimConnections	0N	map(VimConnection Info)	Provides information regarding VIM connections that are approved to be used by the MEPM to allocate resources, and provides parameters of these VIM connections. See note 1.
zones	0N	array(ZoneInfo)	Identifies resource zones where the resources are approved to be allocated by the MEPM.
zoneGroups	0N	array(ZoneGroupInf o)	Information about groups of resource zones that are related and that the MEO has chosen to fulfil a zoneGroup constraint in the Grant request.
addResources	0N	array(GrantInfo)	List of resources that are approved to be added, with one entry per resource.
tempResources	0N	array(GrantInfo)	List of resources that are approved to be temporarily instantiated during the runtime of the lifecycle operation, with one entry per resource.
removeResources	0N	array(GrantInfo)	List of resources that are approved to be removed, with one entry per resource.
updateResources	0N	array(GrantInfo)	List of resources that are approved to be modified, with one entry per resource.
vimAssets	01	Structure (inlined)	Information about assets for the application that are managed by the MEO in the VIM, such as software images. See note 2.
>softwareImages	0N	array(VimSoftwareI mage)	Mappings between software images defined in the AppD and software images managed in the VIM.
extVirtualLinks	0N	array(ExtVirtualLink Data)	Information about external VLs to connect the application instance to. See note 3.
additionalParams	01	KeyValuePairs	MEPM, specific to the application and the LCM operation.
_links	1	Structure (inlined)	Links to resources related to this request.
>appLcmOpOcc	1	LinkType	Related lifecycle management operation occurrence.
>appInstance	1	LinkType	Related application instance.

NOTE 1: This interface allows to signal the use of multiple VIMs per application. However, due to the partial support of this feature in the present release, it is recommended in the present document that the number of entries in the "vims" attribute in the Grant is not greater than 1.

NOTE 2: The further condition will be defined by ETSI GS NFV-SOL 003 [7].

NOTE 3: External VLs can be passed in the application lifecycle management operation requests such as Instantiate, and/or in the grant response. The MEO may choose to override in the grant response external VL instances that have been passed previously in the associated application lifecycle management request, if the lifecycle management request has originated from the MEO itself.

6.2.4.5 Type: GrantInfo

6.2.4.5.1 Description

This type contains information about a Compute, storage or network resource whose addition/update/deletion was granted. It shall comply with the provisions defined in table 6.2.4.5.2-1. Refer to clause 9.5.3.3 of ETSI GS NFV-SOL 003 [7].

6.2.4.5.2 Attributes

The attributes of the data type are specified in table 6.2.4.5.2-1.

Table 6.2.4.5.2-1: Definition of the GrantInfo data type

Attribute name	Data type	Cardinality	Description		
resourceDefinitionId	String	1	Identifier of the related "ResourceDefinition" structure from the related "GrantRequest" structure.		
vimConnectionId	String	01	Identifier of the VIM connection to be used to manage this resource.		
			Shall be present for new resources, and shall be absent for		
			resources that have already been allocated.		
zoneld	String	01	Reference to the identifier of the "ZoneInfo" structure in the "Grant"		
			structure defining the resource zone into which this resource is to		
			be placed. Shall be present for new resources if the zones concept		
			is applicable to them (typically, Compute resources), and shall be		
			absent for resources that have already been allocated.		
resourceGroupId	String	01	Identifier of the "infrastructure resource group", logical grouping of virtual resources assigned to a tenant within an Infrastructure		
			Domain, to be provided when allocating the resource.		
			If the VIM connection referenced by "vimConnectionId" applies to		
			multiple infrastructure resource groups, this attribute shall be		
			present for new resources.		
			If the VIM connection referenced by "vimConnectionId" applies to a		
			single infrastructure resource group, this attribute may be present		
			for new resources.		
			This attribute shall be absent for resources that have already been		
			allocated.		
containerNamespace	String	01	The value of the namespace in which the MCIOs of an application		
			with containerized components shall be deployed.		
			This attribute shall be present if the granted resources are		
			managed by a CISM. The attribute shall be absent if the granted		
			resources are not managed by a CISM. See note.		
mcioConstraints		0N	The constraint values to be assigned to MCIOs of an application		
	air		with containerized components.		
			The key in the key-value pair indicates the parameter name of the		
			MCIO constraint in the MCIO declarative descriptor and shall be		
			one of the possible enumeration values of the		
			"mcioConstraintsParams" attribute as specified in clause 7.1.6.2.2		
			of ETSI GS NFV-IFA 011 [1]. The value in the key-value pair		
			indicates the value to be assigned to the MCIO constraint.		
			This attribute shall be present if the granted resources are		
			managed by a CISM. The attribute shall be absent if the granted		
NOTE: This state of	o roflocto the	TOLNEY:	resources are not managed by a CISM. See note.		
NOTE: This attribute reflects the ETSI NFV interpretation of the cloud native workloads.					

6.2.4.6 Type: ZoneInfo

6.2.4.6.1 Description

This type provides information regarding a resource zone. Refer to clause 9.5.3.4 of ETSI GS NFV-SOL 003 [7].

6.2.4.6.2 Attributes

The attributes of the data type are specified in table 6.2.4.6.2-1.

Table 6.2.4.6.2-1: Definition of the ZoneInfo data type

Attribute name	Data type	Cardinality	Description
id	String	1	The identifier of this ZoneInfo instance, for the purpose of referencing it from other structures in the "Grant" structure.
zoneld	String	1	The identifier of the resource zone, as managed by the resource management layer (typically, the VIM).
vimConnectionId	String	01	Identifier of the connection to the VIM that manages the resource zone.
			The applicable "VimConnectionInfo" structure, which is referenced by vimConnectionId, can be obtained from the "vimConnectionInfo" attribute of the "AppInstanceInfo" structure.

6.2.4.7 Type: ZoneGroupInfo

6.2.4.7.1 Description

This type provides information regarding a resource zone group. A resource zone group is a group of one or more related resource zones which can be used in resource placement constraints. To fulfil such constraint, the MEO may decide to place a resource into any zone that belongs to a particular group. Refer to clause 9.5.3.5 of ETSI GS NFV-SOL 003 [7].

NOTE: A resource zone group can be used to support overflow from one resource zone into another, in case a particular deployment supports only non-elastic resource zones.

6.2.4.7.2 Attributes

The attributes of the data type are specified in table 6.2.4.7.2-1.

Table 6.2.4.7.2-1: Definition of the ZoneGroupInfo data type

Attribute name	Data type	Cardinality	Description
zoneld	array(Strin	1N	References of identifiers of "ZoneInfo" structures, each of which provides
	g)		information about a resource zone that belongs to this group.

6.2.4.8 Type: ExtVirtualLinkData

6.2.4.8.1 Description

This type represents an external VL. Refer to clause 4.4.1.11 of ETSI GS NFV-SOL 003 [7].

6.2.4.8.2 Attributes

It shall comply with the provisions defined in table 6.2.4.8.2-1.

Table 6.2.4.8.2-1: Definition of the ExtVirtualLinkData data type

Attribute name	Data type	Cardinality	Description
id	String	1	The identifier of the external VL instance. The identifier is
			assigned by the MEC entity that manages this VL instance.
vimConnectionId	String	01	Identifier of the VIM connection to manage this resource.
resourceld	String	1	The identifier of the resource in the scope of the VIM.
extCps	array(AppExtCpD ata)	1N	External CPs of the application instance to be connected to this external VL.
extLinkPorts	array(ExtLinkPort Data)	0N	Externally provided link ports to be used to connect external connection points to this external VL. If this attribute is not present, the MEPM shall create the link ports on the external VL.

6.2.4.9 Type: ExtLinkPortData

6.2.4.9.1 Description

This type represents an externally provided link port to be used to connect an external connection point to an external VL. Refer to clause 5.5.3.9a of ETSI GS NFV-SOL 003 [7].

6.2.4.9.2 Attributes

It shall comply with the provisions defined in table 6.2.4.9.2-1.

Table 6.2.4.9.2-1: Definition of the ExtLinkPortData data type

Attribute name	Data type	Cardinality	Description
id	String		Identifier of this link port as provided by the entity that has created the link port.
resourceHandle	ResourceHandle	1	Reference to the virtualised resource realizing this link port.

6.2.4.10 Type: ResourceHandle

6.2.4.10.1 Description

This type represents the information that allows addressing a virtualised resource that is used by an application instance. Information about the resource is available from the VIM. Refer to clause 4.4.1.7 of ETSI GS NFV-SOL 003 [7].

6.2.4.10.2 Attributes

It shall comply with the provisions defined in table 6.2.4.10.2-1.

Table 6.2.4.10.2-1: Definition of the ResourceHandle data type

Attribute name	Data type	Cardinality	Description
vimConnectionId	String	01	Identifier of the VIM connection to manage the resource. The applicable "VimConnectionInfo" structure, which is referenced by vimConnectionId, can be obtained from the "vimConnectionInfo" attribute of the "Applnstance" structure.
resourceld	String	1	Identifier of the resource in the scope of the VIM or the CISM or the resource provider. See note 2.
vimLevelResourceType	String	01	Type of the resource in the scope of the VIM. See note 1.

- NOTE 1: The value set of the "vimLevelResourceType" attribute is within the scope of the VIM and can be used as information that complements the ResourceHandle. This value set is different from the value set of the "type" attribute in the ResourceDefinition.
- NOTE 2: When the container infrastructure service is a Kubernetes® instance the resourceld shall be populated in the following way:
 - For a compute MCIO, it is the instance identifier that Kubernetes® assigns, which is unique cluster wide per resource type.
 - For a storage MCIO modelled as a persistent volume claim, it is the name of the persistent volume claim, i.e. the value of the 'claimName' field in the Kubernetes® manifest, or a compound name built by Kubernetes® if the persistent volume claim is defined inline in another template instead of in its own manifest.
 - For a network MCIO representing a NetworkAttachmentDefinition, a Service or an Ingress, it is the value of the 'metadata.name' field in Kubernetes[®] manifest.

6.2.4.11 Type: VimSoftwareImage

6.2.4.11.1 Description

This type contains a mapping between a software image definition in the AppD and the corresponding software image managed by the MEO in the VIM which is needed during compute resource instantiation. Refer to clause 9.5.3.10 of ETSI GS NFV-SOL 003 [7].

6.2.4.11.2 Attributes

It shall comply with the provisions defined in table 6.2.4.11.2-1.

Table 6.2.4.11.2-1: Definition of the VimSoftwareImage data type

Attribute name	Data type	Cardinality	Description		
vimConnectionId	String	01	Identifier of the VIM connection to access the software image referenced in this structure.		
appDSoftwareImageId	String	1	Identifier which references the software image descriptor in the AppD.		
vimSoftwareImageId String 1		1	Identifier of the software image in the resource management layer (i.e. VIM). See note.		
NOTE: For an OS container image, the value of this attribute is a string concatenating the name and tag of the					
image in the CIR separated by a colon ':' with no spaces, e.g. "dbImage:001".					

6.2.4.12 Type: AppExtCpData

6.2.4.12.1 Description

This type represents configuration information for external CPs created from a CPD. Refer to clause 4.4.1.10 of ETSI GS NFV-SOL 003 [7].

6.2.4.12.2 Attributes

It shall comply with the provisions defined in table 6.2.4.12.2-1.

Table 6.2.4.12.2-1: Definition of the AppExtCpData data type

Attribute name	Data type	Cardinality	Description
cpdld	String	1	The identifier of the CPD in the AppD.
cpConfig	map(AppExtCpCo	1N	List of instance data that need to be configured on the CP
	nfig)		instances created from the respective CPD.

6.2.4.13 Type: AppExtCpConfig

6.2.4.13.1 Description

This type represents an externally provided link port or network address information per instance of an external connection point. In case a link port is provided, the MEPM shall use that link port when connecting the external CP to the external VL. In case a link port is not provided, the MEPM shall create a link port on the external VL, and use that link port to connect the external CP to the external VL. Refer to clause 4.4.1.10a of ETSI GS NFV-SOL 003 [7].

6.2.4.13.2 Attributes

This type shall comply with the provisions defined in table 6.2.4.13.2-1.

Table 6.2.4.13.2-1: Definition of the AppExtCpConfig data type

Attribute name	Data type	Cardinality Description			
cpInstanceId String		01	Identifier of the external CP instance to which this set of		
	_		configuration parameters is requested to be applied.		
			Shall be present if this instance has already been created.		
linkPortId	PortId String 0		Identifier of a pre-configured link port to which the external CP will		
			be associated. See note.		
cpProtocolData	ProtocolData array(CpProtocol 0N		Parameters for configuring the network protocols on the link port		
	Data) that connects the CP to a VL. See note.		that connects the CP to a VL. See note.		
NOTE: The following conditions apply to the attributes "linkPortId" and " cpProtocolData":					
1) Th	The "linkPortId" and "cpProtocolData" attributes shall both be absent for the deletion of an existing				
ex	external CP instance addressed by cplnstanceld.				
2) At	least one of these attributes shall be present for a to-be-created external CP instance or an existing				

- At least one of these attributes shall be present for a to-be-created external CP instance or an existing external CP instance.
- 3) If the "linkPortId" attribute is absent, the MEPM shall create a link port.
- 4) If the "cpProtocolData" attribute is absent, the "linkPortId" attribute shall be provided referencing a precreated link port, and the MEPM can use means outside the scope of the present document to obtain the pre-configured address information for the connection point from the resource representing the link port.
- 5) If both "cpProtocolData" and "linkportId" are provided, the API consumer shall ensure that the cpProtocolData can be used with the pre-created link port referenced by "linkPortId".

6.2.4.14 Type: CpProtocolData

6.2.4.14.1 Description

This type represents network protocol data. Refer to clause 4.4.1.10b of ETSI GS NFV-SOL 003 [7].

6.2.4.14.2 Attributes

This type shall comply with the provisions defined in table 6.2.4.14.2-1.

Table 6.2.4.14.2-1: Definition of the CpProtocolData data type

Attribute name	Data type	Cardinality	Description
layerProtocol	Enum (inlined)	1	Identifier of layer(s) and protocol(s).
			Permitted values: IP_OVER_ETHERNET.
			See note.
ipOverEthernet	IpOverEthernetAddressData	01	Network address data for IP over Ethernet to assign to the extCP instance. Shall be present if layerProtocol is equal to "IP_OVER_ETHERNET", and shall be absent otherwise.
docume			ypes of layer and protocol in future versions of the present rrent version of the present document, only IP over

6.2.4.15 Type: IpOverEthernetAddressData

6.2.4.15.1 Description

This type represents network address data for IP over Ethernet. Refer to clause 4.4.1.10c of ETSI GS NFV-SOL 003 [7].

6.2.4.15.2 Attributes

It shall comply with the provisions defined in table 6.2.4.15.2-1.

Table 6.2.4.15.2-1: Definition of the IpOverEthernetAddressData data type

Attribute name	Data type	Cardinality	Description
macAddress	String	01	MAC address. If this attribute is not present, it shall be
			chosen by the VIM. See note 1.
ipAddresses	array(Structure	0N	List of IP addresses to assign to the CP instance.
	(inlined))		Each entry represents IP address data for fixed or
			dynamic IP address assignment per subnet.
			If this attribute is not present, no IP address shall be
			assigned. See note 1.
>type	Enum (inlined)	1	The type of the IP addresses.
			Permitted values: IPV4, IPV6.
>fixedAddresses	array(String)	0N	Fixed addresses to assign (from the subnet defined by
	, o,		"subnetId" if provided). See note 2.
>numDynamicAddresses	Integer	01	Number of dynamic addresses to assign (from the
			subnet defined by "subnetId" if provided). See note 2.
>addressRange	Structure (inlined)	01	An IP address range to be used, e.g. in case of egress
			connections.
			In case this attribute is present, IP addresses from the
			range will be used. See note 2.
>>minAddress	String	1	Lowest IP address belonging to the range.
>>maxAddress	String	1	Highest IP address belonging to the range.
>subnetId	String	01	Subnet defined by the identifier of the subnet resource
			in the VIM.
			In case this attribute is present, IP addresses from
			that subnet will be assigned; otherwise, IP addresses
			not bound to a subnet will be assigned.
NOTE 1: At least one of "	macAddress" or "ipAd	ldresses" shall	
			esses" or "ipAddressRange" shall be present.

6.2.5.1 Introduction

6.2.5

This clause defines common data structures used by other information models.

Common information model

6.2.5.2 Type: LinkType

6.2.5.2.1 Description

This data type represents a type of link.

6.2.5.2.2 Attributes

The attributes of LinkType are specified in the table 6.2.5.2.2-1.

Table 6.2.5.2.2-1: Attributes of LinkType

Attribute name	Cardinality	Data type	Description
href	1	Uri	URI referring to a resource.

6.2.5.3 Type: KeyValuePairs

6.2.5.3.1 Description

This data type represents a list of key-value pairs. The order of the pairs in the list is not significant. In JSON, a set of key-value pairs is represented as an object. It shall comply with the provisions defined in clause 4 of IETF RFC 8259 [5]. In the following example, a list of key-value pairs with four keys ("aString", "aNumber", "anArray" and "anObject") is provided to illustrate that the values associated with different keys can be of different type.

EXAMPLE:

```
{
    "aString" : "ETSI ISG MEC",
    "aNumber" : 0.01,
    "anArray" : [1,2,3],
    "anObject" : {"organization" : "ETSI", "ISG" : "MEC"}}
```

6.2.5.4 Type: TimeStamp

6.2.5.4.1 Description

This data type represents the time stamp as Unix-time since January 1, 1970, 00:00:00 UTC.

The TimeStamp shall comply with provisions in clause 6.2.5.4.2.

6.2.5.4.2 Attributes

The attributes of data type are specified in the table 6.2.5.4.2-1.

Table 6.2.5.4.2-1: Attributes of TimeStamp

Attribute name	Cardinality	Data type	Description
seconds	1	Uint32	The seconds part of the Time. Time is defined as Unix-time since
			January 1, 1970, 00:00:00 UTC.
nanoSeconds	1	Uint32	The nanoseconds part of the Time. Time is defined as Unix-time since
			January 1, 1970, 00:00:00 UTC.

6.2.5.5 Void

6.2.5.6 Type: Checksum

6.2.5.6.1 Description

This type represents the checksum of an application package.

6.2.5.6.2 Attributes

It shall comply with the provisions defined in table 6.2.5.6.2-1.

Table 6.2.5.6.2-1: Definition of the Checksum data type

Attribute name	Data type	Cardinality	Description
algorithm	String	1	Name of the algorithm used to generate the checksum, as defined in
			ETSI GS NFV-SOL 004 [18]. For example, SHA-256, SHA-512.
hash	String	1	The hexadecimal value of the checksum.

6.2.6 Application registration information model

6.2.6.1 Type: AppInstRegistrationSubscriptionRequest

6.2.6.1.1 Description

The data type represents the input parameters of "subscription operation" to notification of application instance registration or registration update.

6.2.6.1.2 Attributes

The attributes of the data type are specified in the table 6.2.6.1.2-1.

Table 6.2.6.1.2-1: Attributes of ApplnstRegistrationSubscriptionRequest

Name	Data type	Cardinality	Remarks
subscriptionType	String	1	Shall be set to "AppInstRegistrationSubscription".
callbackUri	Uri	1	The URI of the endpoint for the subscription related notification to be sent to.
appInstRegistration SubscriptionFilter	AppInstRegistratio nSubscriptionFilter		Criteria used to filter application instances registrations for which to send notifications related to this subscription.

6.2.6.2 Type: ApplnstDeregistrationSubscriptionRequest

6.2.6.2.1 Description

The data type represents the input parameters of "subscription operation" to notification of application instance deregistration.

6.2.6.2.2 Attributes

The attributes of the data type are specified in the table 6.2.6.1.2-1.

Table 6.2.6.2.2-1: Attributes of ApplnstDeregistrationSubscriptionRequest

Name	Data type	Cardinality	Remarks
subscriptionType	String	1	Shall be set to "AppInstDeregistrationSubscription".
callbackUri	Uri	1	The URI of the endpoint for the subscription related notification to be sent to.
appInstRegistration SubscriptionFilter	AppInstRegistratio nSubscriptionFilter		Criteria used to filter application instances registrations for which to send notifications related to this subscription.

6.2.6.3 Type: ApplnstRegistrationNotification

6.2.6.3.1 Description

This data type represents a notification for informing the subscribers about the creation or update of a "individual application instance registration" resource at an MEP and the associated application information. It shall comply with provisions in clause 6.2.6.1.2.

6.2.6.3.2 Attributes

The attributes of data type are specified in the table 6.2.6.3.2-1.

Table 6.2.6.3.2-1: Attributes of ApplnstRegistrationNotification

Attribute name	Cardinality	Data type	Description
id	1	String	Identifier of this notification. If a notification is sent multiple times due to multiple subscriptions, the "notificationId" attribute of all these notifications shall have the same value.
notificationType	1	String	Discriminator for the different notification types. Shall be set to "AppInstRegistrationSubscription" for this notification type.
subscriptionId	1	String	Identifier of the subscription related to this notification.
timeStamp	1	TimeStamp	Date and time of the notification generation.
appInfo	01	AppInfo	Information provided by a MEC application instance as part of an application registration request/update to a MEC platform.
_links	1	Structure (inlined)	Links to resources related to this notification.
>subscription	1	LinkType	A link to the related subscription.
>appRegistration	1	LinkType	Link to the resource representing the information of the registered application instance.

6.2.6.4 Type: ApplnstDeregistrationNotification

6.2.6.4.1 Description

This data type represents a notification for informing the subscribers about the deletion of a "individual application instance registration" resource at a MEP and the associated application information. It shall comply with provisions in clause 6.2.6.4.2.

6.2.6.4.2 Attributes

The attributes of data type are specified in the table 6.2.6.4.2-1.

Table 6.2.6.4.2-1: Attributes of ApplnstDeregistrationNotification

Attribute name	Cardinality	Data type	Description
id	1	String Identifier of this notification. If a notification is sent multiple due to multiple subscriptions, the "notificationId" attribute of these notifications shall have the same value.	
notificationType	1	String	Discriminator for the different notification types. Shall be set to "AppInstDeregistrationSubscription" for this notification type.
subscriptionId	1	String	Identifier of the subscription related to this notification.
timeStamp	1	TimeStamp	Date and time of the notification generation.
appInstanceId	1	String	The application instance identifier associated with application information resource that has been deleted at a MEC platform.
_links	1	Structure (inlined)	Links to resources related to this notification.
>subscription	1	LinkType	A link to the related subscription.
>appRegistration	1	LinkType	Link to the resource representing the deleted information of the registered application instance.

6.2.6.5 Type: AppInstRegistrationSubscriptionFilter

6.2.6.5.1 Description

This data type represents subscription filter criteria to match application instance. The AppInstRegistrationSubscriptionFilter shall comply with provisions in clause 6.2.2.5.2.

6.2.6.5.2 Attributes

The attributes of the data type are specified in table 6.2.2.5.2-1.

Table 6.2.6.5.2-1: Attributes of ApplnstRegistrationSubscriptionFilter

Attribute name	Cardinality	Data type	Description
isInsByMec	01	Boolean	If TRUE, only match application instances that are
			instantiated by the MEC management.
			Default to FALSE if absent.

6.2.6.6 Type: Applnfo

6.2.6.6.1 Description

This type represents the information provided by the MEC application instance to a MEP as part of the "application registration request" and "application registration update" messages.

6.2.6.6.2 Attributes

The attributes of AppInfo shall follow the definition in clause 7.1.2.6 of ETSI GS MEC 011 [17].

6.3 Interfaces

6.3.1 Application lifecycle management interface

6.3.1.1 Description

This interface allows the OSS to invoke lifecycle management operations towards the MEO/MEAO or allows the MEO to invoke lifecycle management operations towards the MEPM or allows the MEAO to invoke lifecycle management operations towards the NFVO.

The following operations are defined:

- Create application instance identifier.
- Application instantiation.
- Application instance terminate.
- Delete application instance identifier.
- Query application instance information.
- Change application instance state.
- Query application lifecycle operation Status.
- Subscribe to notifications relating to application lifecycle management.

An identifier (i.e. lifecycleOperationOccurrenceId) is generated for each application lifecycle operation occurrence, except for query application instance information, create application instance identifier, delete application instance identifier, query application lifecycle operation status and subscribe to notifications relating to application lifecycle management.

6.3.1.2 Create application instance identifier operation

6.3.1.2.1 Description

This operation creates an application instance identifier, and an associated instance of an AppInstanceInfo, identified by that identifier, in the NOT_INSTANTIATED state without instantiating the application or doing any additional lifecycle operation(s). It allows returning right away an application instance identifier that may be used in subsequent lifecycle operations, like the application instantiation operation.

Table 6.3.1.2.1-1 lists the information flow exchanged between the MEPM and the MEO, between the MEO and the OSS, between the MEAO and the OSS, or between the MEAO and the MEPM-V.

Table 6.3.1.2.1-1: Create application instance identifier operation

Message	Requirement	Direction
CreateAppInstanceIdentifierRequest	Mandatory	MEO → MEPM, OSS → MEO,
	-	OSS → MEAO, MEAO → MEPM-V
CreateAppInstanceIdentifierResponse	Mandatory	$MEPM \rightarrow MEO, MEO \rightarrow OSS,$
	-	MEAO → OSS, MEPM-V → MEAO

6.3.1.2.2 Input parameters

The input parameters sent when invoking the operation shall follow the indications provided in table 6.3.1.2.2-1.

Table 6.3.1.2.2-1: Create application instance identifier operation input parameters

Attribute name	Cardinality	Data type	Description	
appDld 1 Strin		String	Identifier that identifies the application package that will be	
			instantiated. The application package is identified by the appDId	
			of the application descriptor included in the package.	
appInstanceName	01	String	Human-readable name of the application instance to be created.	
appInstanceDescription	01	String	Human-readable description of the application instance to be	
			created.	
appPlacementInfo 01 MepInform		MepInform	Describes the information of selected MEC platform for the	
ation application instance to associate. See note.				
NOTE: This field applies to Mm3* reference point only.				

6.3.1.2.3 Output parameters

The output parameters returned by the operation shall follow the indications provided in table 6.3.1.2.3-1.

Table 6.3.1.2.3-1: Create application instance identifier operation output parameters

Attribute name	Cardinality	Data type	Description
appInstanceId	1	String	The application instance identifier just created.

6.3.1.2.4 Operation results

In case of success, an instance of an AppInstanceInfo, in the NOT_INSTANTIATED state, has been created and may be used in subsequent lifecycle operations and the corresponding AppInstanceIdentifierCreationNotification has been sent. In case of failure, appropriate error information is returned.

6.3.1.3 Application instantiation operation

6.3.1.3.1 Definition

This operation instantiates a MEC application instance.

Table 6.3.1.3.1-1 lists the information flow for application instantiation.

Table 6.3.1.3.1-1: Instantiate application instance operation

Message	Requirement	Direction
InstantiateAppRequest	Mandatory	OSS → MEO,
		MEO → MEPM,
		OSS → MEAO.
InstantiateAppResponse	Mandatory	MEO → OSS,
	-	MEPM → MEO,
		MEAO → OSS.

6.3.1.3.2 Input parameters

The input parameters for this operation are shown in table 6.3.1.3.2-1.

Table 6.3.1.3.2-1: Instantiate application instance operation input parameters

Attribute name	Cardinality	Data type	Description
appInstanceld	1	String	Identifier of the application instance created by
			"Create application instance identifier" operation.
virtualComputeDescriptor	01	VirtualComputeDescriptor	Describes CPU and memory requirements, as
			well as optional additional requirements, such as
			disk and acceleration related capabilities, of the
			single VM used to realize the MEC application
			instance to be created. See note 1 and note 5.
osContainerDescriptor	0N	OsContainerDescriptor	Describes CPU, memory requirements and limits,
			and software images of the OS Containers
			realizing this MEC application corresponding to
			OS Containers sharing the same host and same
			network namespace.
			See notes 1, 5 and 6.
virtualStorageDescriptor	0N	VirtualStorageDescriptor	Defines descriptors of virtual storage resources to
			be used by the MEC application instance to be
			created. See note 1.
selectedMECHostInfo	1N	MECHostInformation	Describes the information of selected MEC host
			for the MEC application instance. See note 2.
IocationConstraints	01	LocationConstraints	Defines the location constraints for the MEC
			application instance to be created. See note 4.
vimConnectionInfo	0N	VimConnectionInfo	Information about VIM connections to be used for
			managing the resources for the application
			instance, or refer to external/externally-managed
			virtual links.
			This attribute shall only be supported and may be
			present if application-related resource
			management in direct mode is applicable.
			See note 2.
appTermCandsForCoord	01	AppTermCandsForCoord	Provides sets of applications as termination
			candidate alternatives that the MEO/MEAO shall
			select from when utilizing the coordinate LCM
			operation exchange in pre-emption situations
			(see step 3 in clause 5.3.1). If this attribute is
			omitted, the MEO/MEAO shall make its own
			selection for the coordinate LCM operation
			exchange. See note 4.

NOTE 1: The same field of AppD will be override by the value of the field in this table.

NOTE 2: This field applies to Mm3 reference point only.

NOTE 3: Void.

NOTE 4: This field applies to Mm1 reference point only.

NOTE 5: Only one of virtualComputeDescriptor or osContainerDescriptor shall be present. NOTE 6: This attribute reflects the ETSI NFV interpretation of the cloud native workloads.

6.3.1.3.3 Output parameters

The output parameters returned by the operation shall follow the indications provided in table 6.3.1.3.3-1.

Table 6.3.1.3.3-1: Instantiate application instance operation output parameters

Attribute name	Cardinality	Data type	Description
lifecycleOperationOccurrenceId	1	String	The identifier of the application lifecycle operation
			occurrence.

6.3.1.3.4 Operation results

In case of success, the MEC application instance has been instantiated, initially configured, and Lifecycle Change Notifications have been sent accordingly. In case of failure, appropriate error information is returned in lifecycle change notification.

The responder shall first return the lifecycleOperationOccurrenceId and second send the "start" Lifecycle Change Notification before additional notifications or messages as part of this operation are issued, or operations towards the VIM are invoked.

On successful as well as unsuccessful completion of the operation, the responder shall send the "result" Lifecycle Change Notification.

6.3.1.4 Change application instance operational state operation

6.3.1.4.1 Description

This operation enables requesting to change the state of a MEC application instance, including starting and stopping the application instance.

- NOTE 1: These operations are complementary to instantiating and terminating a MEC application instance.
- NOTE 2: In the present document, only starting and stopping the MEC application instance(s) are supported. Extension of this operation to support other MEC application state changes is left for future specification.

A MEC application instance may be in the following operational states:

- STARTED: the MEC application instance is up and running.
- STOPPED: the MEC application instance has been shut down.

In the operational state STOPPED, the virtualisation container, where the MEC application instance run, are shut down but not terminated. In addition, if the workflow requires a graceful stop, as part of this process, the MEC platform will interact with the MEC application instance to gracefully stop the MEC application. Once a MEC application is instantiated, i.e. all instantiation steps have been completed, the MEC application instance is in the operational state STARTED.

Figure 6.3.1.4.1-1 illustrates the application instance operational state diagram. The desired change of operational state is indicated as an input in the OperateAppInstanceRequest message.

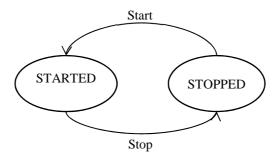


Figure 6.3.1.4.1-1: Change application instance operational state diagram

It depends on the MEC application capabilities, and is declared in the AppD, whether this operation is supported for a particular MEC application.

Table 6.3.1.4.1-1 lists the information flow exchanged between the initiator and the responder.

Table 6.3.1.4.1-1: Change application instance state operation

Message	Requirement	Direction
OperateAppInstanceRequest	Mandatory	OSS → MEO,
		$MEO \rightarrow MEPM$,
		OSS → MEAO,
		MEAO → MEPM-V.
OperateAppInstanceResponse	Mandatory	MEO → OSS,
		$MEPM \rightarrow MEO$,
		MEAO → OSS,
		MEPM-V → MEAO.

6.3.1.4.2 Input parameters

The input parameters sent when invoking the operation shall follow the indications provided in table 6.3.1.4.2-1.

Table 6.3.1.4.2-1: Change application instance state operation input parameters

Attribute name	Cardinality	Data type	Description		
appInstanceId	1	String	Identifier of the MEC application instance.		
changeStateTo	1	Enum (inlined)	The desired operational state to change the MEC application instance to. Permitted values are: STARTED, STOPPED.		
stopType	01	Enum (inlined)	Signals whether forceful or graceful stop is requested. Allowed values are: FORCEFUL and GRACEFUL.		
			In case of FORCEFUL stop, the MEC application is stopped immediately. Note that if the MEC application is still in service, this may adversely impact network service, and therefore, operator policies apply to determine if FORCEFUL stop is allowed in the particular situation.		
			In case of GRACEFUL stop, the MEC system gives time to the MEC application for application level stop (e.g. via Mp1 interaction). Once this was successful, or after a timeout, the MEC system stops the MEC application.		
			If the MEC application does not support Mp1, the stopType shall be set to FORCEFUL.		
gracefulStopTimeout	01	Integer	The time interval to wait for the application instance to stop service during graceful stop, before stopping the application instance.		
			If not given, it is expected that the MEC system waits for the successful application level stop, no matter how long it takes, before stopping the MEC application (see note).		
			Minimum timeout or timeout range are specified by the application vendor defined in the AppD.		
			Not relevant in case of forceful stop.		
NOTE: This implies that no application instance stop will be attempted if application level stopping fails or hangs.					

6.3.1.4.3 Output parameters

The output parameters returned by the operation shall follow the indications provided in table 6.3.1.4.3-1.

Table 6.3.1.4.3-1: Change application instance state operation output parameters

Attribute name	Cardinality	Data type	Description
lifecycleOperationOccurrenceId	1	String	The identifier of the MEC application lifecycle operation
			occurrence.

6.3.1.4.4 Operation results

In case of success, the state of the MEC application instance has been changed. In case of failure, appropriate error information is provided in the "result" Lifecycle Change Notification.

The producer shall first return the lifecycleOperationOccurrenceId and second send the "start" Lifecycle Change Notification before additional notifications or messages as part of this operation are issued, or operations towards the VIM are invoked.

On successful as well as unsuccessful completion of the operation, the MEPM shall send the "result" Lifecycle Change Notification.

6.3.1.5 Query application instance information operation

6.3.1.5.1 Description

This operation provides information about application instances. The applicable application instances may be chosen based on filtering criteria, and the information may be restricted to selected attributes.

Table 6.3.1.5.1-1 lists the information flow exchanged between: the OSS and the MEO; the MEO and MEPM; the OSS and the MEAO; the MEAO and MEPM-V.

Table 6.3.1.5.1-1: Query application instance information operation

Message	Requirement	Direction
QueryAppInstanceInfoRequest	Mandatory	OSS → MEO,
		$MEO \rightarrow MEPM$,
		OSS → MEAO,
		MEAO → MEPM-V.
QueryAppInstanceInfoResponse	Mandatory	MEO → OSS,
		$MEPM \rightarrow MEO$,
		MEAO → OSS,
		MEPM-V \rightarrow MEAO.

6.3.1.5.2 Input parameters

The input parameters sent when invoking the operation shall follow the indications provided in table 6.3.1.5.2-1.

Table 6.3.1.5.2-1: Query application instance information operation input parameters

Attribute name	Cardinality	Data type	Description	
filter	1	Filter	Filter to select the application instance(s) about which information is	
			queried. See note.	
attributeSelector	0N	String	Provides a list of attribute names. If present, only these attributes will be returned for the application instance(s) matching the filter. If absent, the complete information will be returned for the application instance(s) matching the filter.	
NOTE: See table 7.4.1.3.2-1 for the attribute-based filter and selector.				

6.3.1.5.3 Output parameters

The output parameters returned by the operation shall follow the indications provided in table 6.3.1.5.3-1.

Table 6.3.1.5.3-1: Query application instance information operation output parameters

Attribute name	Cardinality	Data type	Description	
appInstanceInfo	0N		The information about the selected application instance(s) that are returned. If attributeSelector is present, only the attributes listed in attributeSelector will be returned for the selected application instance(s). See note.	
NOTE: The lower cardinality is 0 since there may be no matches to the provided filter.				

6.3.1.5.4 Operation results

In case of success, information related to the application instances that match the filter is returned. In case of failure, appropriate error information is returned.

6.3.1.6 Query application lifecycle operation status

6.3.1.6.1 Description

This operation provides the status of an application lifecycle management operation.

Table 6.3.1.6.1-1 lists the information flow exchanged between: the OSS and the MEO; the MEO and MEPM; the OSS and the MEAO; the MEAO and MEPM-V.

Table 6.3.1.6.1-1: Query application lifecycle operation status operation

Message	Requirement	Direction
QueryAppLcmOperationStatusRequest	Mandatory	OSS → MEO,
		MEO → MEPM,
		OSS → MEAO,
		MEAO → MEPM-V.
QueryAppLcmOperationStatusResponse	Mandatory	MEO → OSS,
		$MEPM \rightarrow MEO$,
		MEAO → OSS,
		MEPM-V → MEAO.

6.3.1.6.2 Input parameters

The input parameters sent when invoking the operation shall follow the indications provided in table 6.3.1.6.2-1.

Table 6.3.1.6.2-1: Query application lifecycle operation status operation input parameters

Attribute name	Cardinality	Data type	Description
lifecycleOperationOccurrenceId	1	String	Identifier of the application lifecycle operation occurrence.

6.3.1.6.3 Output parameters

The output parameters returned by the operation shall follow the indications provided in table 6.3.1.6.3-1.

Table 6.3.1.6.3-1: Query application lifecycle operation status operation output parameters

Attribute name	Cardinality	Data type	Description
operationStatus	1	Enum (inlined)	Indicates the operation status (which includes, for example,
			PROCESSING, SUCCESSFULLY_DONE, FAILED and
			operation-specific states).

6.3.1.6.4 Operation results

In success of the operation, the status of the queried operation will be returned. In case of failure, appropriate error code will be returned.

6.3.1.7 Application instance terminate operation

6.3.1.7.1 Description

This operation terminates a MEC application instance.

A MEC application instance may be terminated gracefully or forcefully. Graceful termination means that the MEC Platform Manager gives time to the MEC application for application level termination, and after the MEC application has terminated in application level, the MEC system releases the resources used by the MEC application. Forceful termination means that the MEC Platform Manager immediately shuts down the MEC application and releases the resources. A time interval is specified for graceful termination, after the timer specified by the time interval expires, the MEC Platform Manager will shut down the MEC application and release the resources. The graceful termination requires that the MEC application supports Mp1 reference point.

Table 6.3.1.7.1-1 lists the information flow exchanged between the initiator and the responder.

MessageRequirementDirectionTerminateAppInsRequestMandatoryOSS \Rightarrow MEO,
MEPM,
OSS \Rightarrow MEAO,
MEAO \Rightarrow MEPM-V.TerminateAppInsResponseMandatoryMEO \Rightarrow OSS,
MEPM \Rightarrow MEO,
MEAO \Rightarrow OSS,
MEPM-V \Rightarrow MEAO.

Table 6.3.1.7.1-1: Terminate application instance operation

6.3.1.7.2 Input parameters

The input parameters sent when invoking the operation shall follow the indications provided in table 6.3.1.7.2-1.

Table 6.3.1.7.2-1: Terminate application instance operation input parameters

Attribute name	Cardinality	Data type	Description
appInstanceId	1	String	Identifier of the MEC application instance to be terminated.
terminationType	1	Enum (inlined)	Signals whether FORCEFUL or GRACEFUL termination is requested.
			In case of FORCEFUL termination, the MEC application is shut down immediately, and resources are released. Note that if the MEC application is still in service, this may adversely impact user experience.
			In case of GRACEFUL termination, the MEC system gives time to the MEC application for application level termination (e.g. via Mp1 interaction). Once this was successful, or after a timeout, the MEC system shuts down the MEC application and releases the resources.
			If the MEC application does not support Mp1, the terminationType shall be set to FORCEFUL termination.

Attribute name	Cardinality	Data type	Description
gracefulTerminationTimeout	01	Integer	The time interval given to MEC application for application level termination during graceful termination, before shutting down the MEC application and releasing the resources.
			If not given, it is expected that the MEC system waits for the successful application level termination, no matter how long it takes, before shutting down the MEC application and releasing the resources (see note).
			Minimum timeout or timeout range are specified by the application vendor defined in the AppD.
			Not relevant in case of forceful termination.
•	This implies that no MEC application shutdown and resource release will be attempted if taking the MEC application out of service fails or hangs.		

6.3.1.7.3 Output parameters

The output parameters returned by the operation shall follow the indications provided in table 6.3.1.7.3-1.

Table 6.3.1.7.3-1: Terminate application instance operation output parameters

Attribute name	Cardinality	Data type	Description
lifecycleOperationOccurrenceId	1	String	The identifier of the MEC application lifecycle operation
			occurrence.

6.3.1.7.4 Operation results

In case of success, the MEC application instance has been terminated, resources used by the MEC application instance have been released. In case of failure, appropriate error information is returned.

6.3.1.8 Delete application instance identifier operation

6.3.1.8.1 Description

This operation deletes an application instance identifier and the associated instance of an AppInstanceInfo in the NOT_INSTANTIATED state.

Table 6.3.1.8.1-1 lists the information flow exchanged between:

- the OSS and the MEO;
- the MEO and MEPM;
- the OSS and the MEAO;
- the MEAO and MEPM-V.

Table 6.3.1.8.1-1: Delete application instance Identifier operation

Message	Requirement	Direction
DeleteAppInstanceIdentifierRequest	,	MEO → MEPM, OSS → MEO,
		OSS → MEAO, MEAO → MEPM-V.
DeleteAppInstanceIdentifierResponse		MEPM → MEO, MEO→ OSS, MEAO → OSS, MEPM-V → MEAO.

6.3.1.8.2 Input parameters

The input parameters sent when invoking the operation shall follow the indications provided in table 6.3.1.8.2-1.

Table 6.3.1.8.2-1: Delete application instance Identifier operation input parameters

Attribute name	Cardinality	Data type	Description
appInstanceId	1	String	Application instance identifier to be deleted.

6.3.1.8.3 Output parameters

No output parameter.

6.3.1.8.4 Operation results

In case of success, the application instance identifier and the associated instance of the AppInstanceInfo has been deleted and is no longer used; and the corresponding AppInstanceIdentifierDeletionNotification has been sent. If the application instance was not terminated (i.e. the application instance is in INSTANTIATED state), the operation shall be rejected.

In case of failure, appropriate error information is returned.

6.3.1.9 Subscribe to application lifecycle management notifications

6.3.1.9.1 Description

This operation allows a subscriber to subscribe to notifications relating to MEC application lifecycle management, including notification of operational state changes, application LCM operation occurrence state change, as well as notification on the creation/deletion of an application instance identifier, with its associated application instance.

6.3.1.9.2 Subscribe

6.3.1.9.2.1 Description

The subscribes with a filter to the notifications related to MEC application lifecycle management operational state changes, application LCM operation occurrence state change, as well as creation/deletion of MEC application instance identifiers and the associated application instances.

Table 6.3.1.9.2.1-1 lists the information flow exchanged between: the OSS and the MEO; the MEO and MEPM; the OSS and the MEAO; the MEAO and MEPM-V.

Table 6.3.1.9.2.1-1: Subscribe operation

Message	Requirement	Direction
SubscribeRequest	Mandatory	OSS →MEO,
_	_	MEO → MEPM,
		OSS → MEAO,
		MEAO → MEPM-V.
SubscribeResponse	Mandatory	MEO →OSS,
-	_	$MEPM \rightarrow MEO$,
		MEAO → OSS,
		MEPM-V \rightarrow MEAO.

6.3.1.9.2.2 Input parameters

The input parameters of a subscribe request shall follow the information in table 6.3.1.9.2.2-1.

Table 6.3.1.9.2.2-1: Subscribe operation input parameters

Attribute name	Cardinality	Data type	Description
subscriptionType	1	AppInstanceSubscriptionType	Match particular notification types. See clause 6.2.2.20.2.
appInstanceSubsc riptionFilter	01	AppInstanceSubscriptionFilter	If present, this attribute contains filter criteria that selects one or more application instances on which to receive notifications. See note.
appInstanceState	01	Enum (inlined)	Match particular application instance operational states for the notifications of ApplnstNotification.
			Only send notifications for application instances that are in one of the states listed in this attribute. If this attribute is absent, match all states.
			Application states: NOT_INSTANTIATED: the application instance is not instantiated. STARTED: the application instance is up and running. STOPPED: the application instance stops operation.
			May be present if the "subscriptionType" attribute contains the value "AppInstanceStateChangeSubscription", and shall be absent otherwise.
operationTypes	0N	Enum (inlined)	Match particular application lifecycle operation types for the notifications of AppLcmOpOccNotification.
			Type of the LCM operation represented by this application instance LCM operation occurrence.
			Permitted values:
			INSTANTIATE.OPERATE.TERMINATE.
			May be present if the "subscriptionType" attribute contains the value "AppLcmOpOccStateChangeSubscription", and shall be absent otherwise.

Attribute name	Cardinality	Data type	Description
operationStates	0N	Enum (inlined)	Match particular LCM operation state values as reported in notifications of AppLcmOpOccNotification.
			Type of the LCM operation state represented by this application instance LCM operation occurrence.
			Permitted values:
			STARTING.PROCESSING.COMPLETED.FAILED.FAILED_TEMP.
			May be present if the "subscriptionType" attribute contains the value "AppLcmOpOccStateChangeSubscription", and shall be absent otherwise.

application instance information object instances, selecting the application instances in the filter is not possible.

6.3.1.9.2.3 Output parameters

The output parameters returned in the response to a subscribe request shall follow the indications in table 6.3.1.9.2.3-1.

Table 6.3.1.9.2.3-1: Subscribe operation output parameters

Attribute name	Cardinality	Data type	Description
subscriptionId	1	String	Identifier of the subscription realized.

6.3.1.9.2.4 Operation results

After a successful subscription, the subscriber (such as OSS or MEO) will be registered to receive notifications related to MEC application lifecycle management operational state changes, application LCM operation occurrence state change, as well as creation/deletion of application instance identifiers, with their associated application instances.

The result of the subscribe request shall indicate if the subscription has been successful or not with a standard success/error result. For a particular subscription, only notifications matching the filter will be delivered to the subscriber.

6.3.1.9.3 Notify

6.3.1.9.3.1 Description

The notify operation notifies a subscriber about events related to application lifecycle management operational state changes, application LCM operation occurrence state change, as well as events related to the creation/deletion of application instance identifiers, with their associated application instances.

This operation distributes notifications to subscribers, and is a one-way operation issued only by the producer. In order to receive notifications, a consumer (such as OSS or MEO) has to perform an explicit subscribe operation beforehand.

Table 6.3.1.9.3.1-1 lists the information flow exchanged between: the OSS and the MEO; the MEO and MEPM; the OSS and the MEAO; the MEAO and MEPM-V.

Table 6.3.1.9.3.1-1: Notify operation

Message	Requirement	Direction
Notify	Mandatory	MEPM → MEO,
	-	MEO → OSS,
		MEAO → OSS,
		MEPM-V → MEAO.

The following notifications may be sent by this operation:

- AppInstNotification. See clause 6.2.2.11
- AppLcmOpOccNotification. See clause 6.2.2.16
- AppInstanceIdentifierCreationNotification. See clause 6.2.2.27
- AppInstanceIdentifierDeletionNotification. See clause 6.2.2.30

6.3.1.9.4 Query subscription

6.3.1.9.4.1 Definition

The query operation enables a subscriber (such as OSS or MEO) to query subscription(s) for application instance operational state change notification.

Table 6.3.1.9.4.1-1 lists the information flow exchanged between: the OSS and the MEO; the MEO and MEPM; the OSS and the MEAO; the MEAO and MEPM-V.

Table 6.3.1.9.4.1-1: Query subscription operation

Message	Requirement	Direction
QuerySubscriptionRequest	Mandatory	OSS → MEO,
		MEO → MEPM,
		OSS → MEAO,
		MEAO → MEPM-V.
QuerySubscriptionResponse	Mandatory	MEO → OSS,
		MEPM → MEO,
		MEAO → OSS,
		MEPM-V → MEAO.

6.3.1.9.4.2 Input parameters

The input parameters shall follow the information in table 6.3.1.9.4.2-1.

Table 6.3.1.9.4.2-1: Query subscription operation input parameters

Attribute name	Cardinality	Data type	Description
n/a			

6.3.1.9.4.3 Output parameters

The output parameters returned by the operation shall follow the information in table 6.3.1.9.4.3-1.

Table 6.3.1.9.4.3-1: Query subscription operation output parameters

Attribute name	Cardinality	Data type	Description
appInstSubscriptionLinkList	1	AppInstanceSubscription	A list of subscriptions to application instances.
		LinkList	

6.3.1.9.4.4 Operation results

The result of this operation shall indicate whether the query request is success or not. If successful, the information of subscription(s) shall be delivered to the requester (such as OSS or MEO).

6.3.1.9.5 Delete subscription operation

6.3.1.9.5.1 Definition

The delete operation deletes subscription(s) to application lifecycle management notification.

Table 6.3.1.9.5.1-1 lists the information flow exchanged between: the OSS and the MEO; the MEO and MEPM; the OSS and the MEAO; the MEAO and MEPM-V.

Table 6.3.1.9.5.1-1: Delete subscription operation

Message	Requirement	Direction
DeleteSubscriptionRequest	Mandatory	OSS → MEO,
		MEO → MEPM,
		OSS → MEAO,
		MEAO → MEPM-V.
DeleteSubscriptionResponse	Mandatory	MEO → OSS,
	-	$MEPM \rightarrow MEO$,
		MEAO → OSS,
		MEPM-V → MEAO.

6.3.1.9.5.2 Input parameters

The input parameters of this operation shall follow the information in table 6.3.1.9.5.2-1.

Table 6.3.1.9.5.2-1: Delete subscription operation input parameters

Attribute name	Cardinality	Data type	Description
subscriptionId	1N	String	The identifier(s) of application instance subscription(s).

6.3.1.9.5.3 Output parameters

The output parameters returned by the operation shall follow the information in table 6.3.1.9.5.3-1.

Table 6.3.1.9.5.3-1: Delete subscription operation output parameters

Attribute name	Cardinality	Data type	Description
n/a			

6.3.1.9.5.4 Operation results

The result of this operation shall indicate whether the delete request is success or not.

6.3.1.10 Configure platform for application instance operation

6.3.1.10.1 Description

This operation allows MEAO to send configuration information to MEPM-V. The configuration information includes the traffic rules, DNS rules, the required and optional services, and services produced by the application instance, etc. This operation may trigger MEPM-V to send the configuration information to the MEP to prepare it for running an application instance.

Table 6.3.1.10.1-1 lists the information flow exchanged between the MEAO and MEPM-V.

Table 6.3.1.10.1-1: Configure platform for application instance operation

Message	Requirement	Direction
ConfigPlatformForAppInstanceRequest	Mandatory	MEAO → MEPM-V
ConfigPlatformForAppInstanceResponse	Mandatory	MEPM-V → MEAO

6.3.1.10.2 Input parameters

The input parameters sent when invoking the operation shall follow the indications provided in table 6.3.1.10.2-1.

Table 6.3.1.10.2-1: Configure platform for application instance operation input parameters

Attribute name	Cardinality	Data type	Description
appInstanceId	1	String	The identifier of application instance (i.e. VNF
			instance identifier returned from NFVO after
			instantiation).
configurationParameters	1	ConfigPlatformForAppR	The platform configuration information
		equest	associated to the application instance.

6.3.1.10.3 Output parameters

The output parameters returned by the operation shall follow the indications provided in table 6.3.1.10.3-1.

Table 6.3.1.10.3-1: Configure platform for application instance operation output parameters

Attribute name	Cardinality	Data type	Description
lifecycleOperationOccurrenceId	1	String	The identifier of the application lifecycle operation
			occurrence.

6.3.1.10.4 Operation results

In case of success, the configuration information for the MEC application in the MEP(VNF) has been updated according to the input parameters specified in the operation. In case of failure, appropriate error information is returned.

The responder shall first return the lifecycleOperationOccurrenceId and second send the "start" Lifecycle Change Notification before additional notifications or messages as part of this operation are issued, or operations towards MEP(VNF) are invoked.

On successful as well as unsuccessful completion of the operation, the responder shall send the "result" Lifecycle Change Notification.

6.3.2 Void

6.3.3 Application package management interface

6.3.3.1 Fetch onboarded application package operation

6.3.3.1.1 Definition

This operation enables the OSS or the MEPM to fetch onboarded application package. Table 6.3.3.1.1-1 lists the information flow exchanged between the MEO and the MEPM, the OSS and the MEO, or the OSS and the MEAO.

Table 6.3.3.1.1-1: Fetch onboarded package operation

Message	Requirement	Direction
FetchAppPackageRequest	Mandatory	OSS → MEO,
	-	$MEPM \rightarrow MEO$,
		OSS → MEAO.
FetchAppPackageResponse	Mandatory	MEO → OSS,
	_	MEO → MEPM,
		MEAO → OSS.

6.3.3.1.2 Input parameters

The input parameters sent when invoking the operation shall follow the indications provided in table 6.3.3.1.2-1.

Table 6.3.3.1.2-1: Fetch onboarded package operation input parameters

Attribute name	Cardinality	Data type	Description
appPkgId	1	String	Identifier of the onboarded application package to be fetched.

6.3.3.1.3 Output parameters

The output parameters returned by the operation shall follow the indications provided in table 6.3.3.1.3-1.

Table 6.3.3.1.3-1: Fetch onboarded package operation output parameters

Attribute name	Cardinality	Data type	Description
appPackage	01	Binary	The application package.

6.3.3.1.4 Operation results

After success operation, the MEO/MEAO has provided to the requester a copy of the requested application package.

6.3.3.2 Query application package information operation

6.3.3.2.1 Definition

This interface allows the OSS or the MEPM to query information about the Application Package. Table 6.3.3.2.1-1 lists the information flow exchanged between the MEO and the MEPM, between the OSS and the MEO, or between the OSS and the MEAO.

Table 6.3.3.2.1-1: Query application package operation

Message	Requirement	Direction
QueryAppPkgInfoRequest	Mandatory	OSS → MEO,
	-	MEPM → MEO,
		OSS → MEAO.
QueryAppPkgInfoResponse	Mandatory	MEO → OSS,
		MEO → MEPM,
		MEAO → OSS.

6.3.3.2.2 Input parameters

The input parameters sent when invoking the operation shall follow the indications provided in table 6.3.3.2.2-1.

Table 6.3.3.2.2-1: Query application package operation input parameters

Attribute name	Cardinality	Data type	Description	
filter	1	Filter	Filter defining the application packages on which the query applies, based on attributes of the application package. It may also be used to specify one or more application packages to be queried by providing their identifiers. See note.	
attributeSelector	0N	String	It provides a list of attribute names of the application package. If present, only these attributes will be returned for the application package matching the filter. If absent, the complete application package will be returned.	
NOTE: See table 7.3.1.3.2-1 for the attribute-based filter and selector.				

6.3.3.2.3 Output parameters

The output parameters returned by the operation shall follow the indications provided in table 6.3.3.2.3-1.

Table 6.3.3.2.3-1: Query application package operation output parameters

Attribute name	Cardinality	Data type	Description	
queryResult	0N	AppPkgInfo	Details of the application packages matching the attribute filter. If an	
			attribute selector is present, only the attributes listed in attribute elector	
			will be returned for the selected entities.	

6.3.3.2.4 Operation results

After successful operation, the MEO/MEAO has queried the internal application package information objects. The result of the operation indicates if it has been successful or not with a standard success/error result. For a particular query, information about the application package that the consumer has access to and that are matching the filter shall be returned.

6.3.3.3 Subscribe operation

6.3.3.3.1 Definition

This operation enables the OSS or MEPM to subscribe with a filter for the notifications related to events of application packages sent by the MEO. Table 6.3.3.3.1-1 lists the information flow exchanged between the OSS and MEO, the MEO and MEPM, or the OSS and MEAO.

Table 6.3.3.3.1-1: Subscribe operation

Message	Requirement	Direction
SubscribeRequest	Mandatory	OSS → MEO,
		$MEPM \rightarrow MEO$,
		OSS → MEAO.
SubscribeResponse	Mandatory	MEO → OSS,
		MEO → MEPM,
		MEAO → OSS.

6.3.3.3.2 Input parameters

The input parameters sent when invoking the operation shall follow the indications provided in table 6.3.3.3.2-1.

Table 6.3.3.3.2-1: Subscribe operation input parameters

Attribute name	Cardinality	Data type	Description
inputFilter	1		Input filter for selecting the application package(s) and the related events notifications to subscribe to. This filter may contain information about specific types of events to subscribe to, or attributes of the application package.

6.3.3.3.3 Output parameters

The output parameters returned by the operation shall follow the indications provided in table 6.3.3.3.3-1.

Table 6.3.3.3-1: Subscribe operation output parameters

Attribute name	Cardinality	Data type	Description
subscriptionId	1	String	Identifier of the subscription realized.

6.3.3.3.4 Operation results

After successful subscription, the OSS or MEPM is registered to receive notifications related to events of application packages sent by the MEO/MEAO. The result of the operation shall indicate if the subscription has been successful or not with a standard success/error result. For a particular subscription, only notifications matching the filter will be delivered to the OSS or MEPM.

6.3.3.4 Notify application package operation

6.3.3.4.1 Definition

This operation distributes notifications to subscribers and can only be invoked as an operation by the MEO/MEAO.

In order to receive notifications, the OSS or MEPM shall have a subscription.

The following notifications shall be notified/sent to subscribers by this operation:

- AppPackageOnBoardingNotification.
- AppPackageStateChangeNotification.

The format of both notification is the AppPkgNotification type specified in clause 6.2.3.6.2.

Table 6.3.3.4.1-1: Notify operation

Message	Requirement	Direction
Notify	Mandatory	MEO →OSS,
		MEO → MEPM,
		MEAO → OSS.

6.3.3.5 Onboarding operation

6.3.3.5.1 Definition

This operation will onboard an application package in the MEO or through MEAO to NFVO, for the latter case, if necessary, the MEAO converts the application package to the VNF package according to the VNF package format as described in clause 5.6.2.

Table 6.3.3.5.1-1 lists the information flow exchanged between the OSS and the MEO, or between the OSS and MEAO.

Table 6.3.3.5.1-1: Onboard application package operation

Message	Requirement	Direction
OnboardAppPkgRequest	,	OSS → MEO, OSS → MEAO.
OnboardAppPkgResponse	,	MEO → OSS, MEAO → OSS.

6.3.3.5.2 Input parameters

The input parameters sent when invoking the operation shall follow the indications provided in table 6.3.3.5.2-1.

Table 6.3.3.5.2-1: Onboard application package operation input parameters

Attribute name	Cardinality	Data type	Description	
appPkgId	1		Identifier of the application instance created by "Create application package identifier" operation.	
appPkgContent	1	String	A file that represents the application package.	

6.3.3.5.3 Output parameters

The output parameters returned by the operation shall follow the indications provided in table 6.3.3.5.3-1.

Table 6.3.3.5.3-1: Onboard application package operation output parameters

Attribu	ute name	Cardinality	Data type	Description
appPkgld		1	String	Identifier of the on-boarded the Application package.
appDld		01		Identifier that identifies the application descriptor in a globally unique way. See note.
NOTE:	This identifier, which is managed by the application provider, identifies the application package and the AppD in a globally unique way.			

6.3.3.5.4 Operation results

The result of the operation indicates whether the on-boarding of the application package has been successful or not with a standard success/error result.

The appDId of onboarded application package will only be returned when the operations has been successful.

Once on-boarded, the application package will be known to and validated by the MEO or NFVO. It will be in "Enabled, Not in use" state, allowing its use for application lifecycle management. For details of state model of application, refer to clause A.2.

6.3.3.6 Enable operation

6.3.3.6.1 Definition

This operation will enable a previously disabled application package, allowing again its use for instantiation of new application instances. The "In use/Not in use" sub-state shall not change as a result of the operation.

Table 6.3.3.6.1-1 lists the information flow exchanged between the OSS and the MEO, or between the OSS and the MEAO.

Table 6.3.3.6.1-1: Enable application package operation

Message	Requirement	Direction
EnableAppPkgRequest	Mandatory	OSS → MEO,
	-	$OSS \rightarrow MEAO$.
EnableAppPkgResponse	Mandatory	MEO → OSS,
, ,	-	MEAO → OSS.

6.3.3.6.2 Input parameters

The input parameters sent when invoking the operation shall follow the indications provided in table 6.3.3.6.2-1.

Table 6.3.3.6.2-1: Enable application package operation input parameters

Attribute name	Cardinality	Data type	Description
appPkgld	1	String	Identifier of the on-boarded application package.

6.3.3.6.3 Output parameters

No output parameter.

6.3.3.6.4 Operation results

The result of the operation indicates if it has been successful or not with a standard success/error result.

If the application was already enabled, this operation will return an error.

6.3.3.7 Disable operation

6.3.3.7.1 Definition

This operation will disable a previously enabled application package, preventing any further use for instantiation of new network application instance with this application package. The "In use/Not in use" sub-state shall not change as a result of the operation. After an application package is disabled successfully, the state of this application package is "disabled, not in use" or "disabled, in use", see clause A.2 for the state of the application package.

Table 6.3.3.7.1-1 lists the information flow exchanged between the OSS and the MEO, or between the OSS and the MEAO.

Table 6.3.3.7.1-1: Disable application package operation

Message	Requirement	Direction
DisableAppPkgRequest	Mandatory	OSS → MEO,
		OSS → MEAO.
DisableAppPkgResponse	Mandatory	MEO → OSS,
		MEAO → OSS.

6.3.3.7.2 Input parameters

The input parameters sent when invoking the operation shall follow the indications provided in table 6.3.3.7.2-1.

Table 6.3.3.7.2-1: Disable application package operation input parameters

Attribute name	Cardinality	Data type	Description
onboardedAppPkgId	1	String	Identifier of the on-boarded application package.

6.3.3.7.3 Output parameters

No output parameter.

6.3.3.7.4 Operation results

The result of the operation indicates if it has been successful or not with a standard success/error result.

If the application package was already disabled, this operation will return an error.

6.3.3.8 Void

6.3.3.9 Delete operation

6.3.3.9.1 Definition

This operation will delete one application package.

An application package shall only be deleted when it is disabled and there is no instantiated application instance using it

Table 6.3.3.9.1-1 lists the information flow exchanged between the OSS and the MEO, or between the OSS and the MEAO.

Table 6.3.3.9.1-1: Delete application package operation

Message	Requirement	Direction
DeleteAppPkgRequest	Mandatory	OSS → MEO, OSS → MEAO.
DeleteAppPkgResponse	Mandatory	MEO → OSS, MEAO → OSS.

6.3.3.9.2 Input parameters

The input parameters sent when invoking the operation shall follow the indications provided in table 6.3.3.9.2-1.

Table 6.3.3.9.2-1: Delete application package operation input parameters

Attribute name	Cardinality	Data type	Description	
appPkgId	1	String	Identifier of information held by the MEO/MEAO about the specific	
			on-boarded application package, which is to be deleted. This identifier	
			was allocated by the MEO/MEAO.	

6.3.3.9.3 Output parameters

No output parameter.

6.3.3.9.4 Operation results

The result of the operation indicates if it has been successful or not with a standard success/error result.

6.3.3.10 Abort application package deletion operation

This operation is no longer supported.

6.3.3.11 Query subscription operation

6.3.3.11.1 Definition

This operation enables the OSS or MEPM to query subscription(s) for events of application packages sent by the OSS or MEO. Table 6.3.3.11.1-1 lists the information flow exchanged between the OSS and the MEO, the MEO and the MEPM, or the OSS and the MEAO.

Table 6.3.3.11.1-1: Query subscription operation

Message	Requirement	Direction
QuerySubscriptionRequest	Mandatory	OSS → MEO,
	· ·	MEPM → MEO,
		OSS → MEAO.
QuerySubscriptionResponse	Mandatory	MEO → OSS,
	-	MEO → MEPM,
		MEAO → OSS.

6.3.3.11.2 Input parameters

The input parameters sent when invoking the operation shall follow the indications provided in table 6.3.3.11.2-1.

Table 6.3.3.11.2-1: Query subscription operation input parameters

Attribute name	Cardinality	Data type	Description
n/a			

6.3.3.11.3 Output parameters

The output parameters returned by the operation shall follow the indications provided in table 6.3.3.11.3-1.

Table 6.3.3.11.3-1: Query subscription operation output parameters

Attribute name	Cardinality	Data type	Description
appPkgSubscriptionInfo	0 N	AppPkgSubscriptionInfo	A list of application package subscriptions

6.3.3.11.4 Operation results

The result of this operation shall indicate whether the query request is success or not. If successful query, the information of subscription(s) shall be delivered to the requester OSS or MEPM.

6.3.3.12 Create application package identifier operation

6.3.3.12.1 Definition

This operation creates an application package identifier, and an associated instance of an AppPkgInfo, identified by that identifier, in the CREATED state without on-boarding the application package or doing any additional package management operation(s). It allows returning right away an application package identifier that may be used in subsequent application package management operations, like the on-boarding operation.

Table 6.3.3.12.1-1 lists the information flow exchanged between the OSS and the MEO, or between the OSS and MEAO.

Table 6.3.3.12.1-1: Create application package identifier operation

Message	Requirement	Direction
CreateAppPkgIdentifierRequest		OSS → MEO,
		OSS → MEAO.
CreateAppPkgIdentifierResponse	Mandatory	MEO → OSS,
		MEAO → OSS.

6.3.3.12.2 Input parameters

The input parameters sent when invoking the operation shall follow the indications provided in table 6.3.3.12.2-1.

Table 6.3.3.12.2-1: Create application package identifier operation input parameters

Attribute name	Cardinality	Data type	Description
createAppPkg	1	CreateAppPkg	Represents the parameters for creating a new application package
			identifier.

6.3.3.12.3 Output parameters

The output parameters returned by the operation shall follow the indications provided in table 6.3.3.12.3-1.

Table 6.3.3.12.3-1: Create application package identifier operation output parameters

Attribute name	Cardinality	Data type	Description
appPkgId	1	String	The application package identifier just created.

6.3.3.12.4 Operation results

In case of success, an instance of an AppPkgInfo, in the CREATED state, has been created and may be used in subsequent application package management operations. In case of failure, appropriate error information is returned.

6.3.4 Granting interface

6.3.4.1 Introduction

This interface allows the MEPM to obtain from the MEO permission and configuration parameters for an application lifecycle operation. Further, this interface allows to retrieve the granting result.

6.3.4.2 Granting request

6.3.4.2.1 Definition

The MEPM sends the granting request for permission on an operation of application instance. Table 6.3.4.2.1-1 lists the information flow for the granting request.

Table 6.3.4.2.1-1: Granting request

Message	Requirement	Direction
Granting request	Mandatory	MEPM → MEO
Granting response	Mandatory	MEO → MEPM

6.3.4.2.2 Input parameters

The input parameters for the granting request is shown in table 6.3.4.2.2-1.

Table 6.3.4.2.2-1: Input parameters of granting request

Attribute name	Cardinality	Data type	Description
grantRequest	1	GrantRequest	The parameters for the granting request.

6.3.4.2.3 Output parameters

The output parameters shall follow the indications in table 6.3.4.2.3-1.

Table 6.3.4.2.3-1: Output parameters of granting request

Attribute name	Cardinality	Data type	Description
grant	1	Grant	Result of the granting request

6.3.4.2.4 Operation results

In case of success, the MEO returns the granting result in the grant message.

6.3.5 LCM Coordination interface

6.3.5.1 Description

LCM Coordination interfaces enable the MEO/MEAO to request the OSS, or NFV management entities to request MEC management entities, to coordinate MEC application LCM operations.

The following operations are defined:

- CoordinateAppLcmOperation produced by OSS on Mm1;
- CoordinateLcmOperation produced by MEAO on Mv1;
- CoordinateLcmOperation produced by MEPM-V on Mv2.

Further, standardized coordination actions are defined.

6.3.5.2 Coordinate application lifecycle operation produced by OSS

6.3.5.2.1 Description

This operation enables a MEO/MEAO to request the coordination of an LCM operation with management operations executed in the OSS on an application instance. The operation shall follow the definition in clause 6.1 of ETSI GS NFV-IFA 013 [15], where the coordination action used within that is defined in clause 6.3.5.5.2 of the present document.

6.3.5.3 Coordinate application lifecycle operation produced by MEAO

6.3.5.3.1 Description

This operation enables a NFVO to request the coordination of an LCM operation with a MEAO on an NS instance in which the target MEC application has been instantiated as a VNF instance.

The operation shall follow the definition in clause 6.1 of ETSI GS NFV-IFA 013 [15], with the following consideration:

• The OSS in ETSI GS NFV-IFA 013 [15] corresponds to the MEAO in the present document.

6.3.5.4 Coordinate application lifecycle operation produced by MEPM-V

6.3.5.4.1 Description

This operation enables a VNFM to request the coordination of an LCM operation with a MEPM-V on MEC application that has been instantiated as a VNF instance.

The operation shall follow the definition in clause 8.3 of ETSI GS NFV-IFA 008 [16], with the following consideration:

• The EM in ETSI GS NFV-IFA 008 [16] corresponds to the MEPM-V in the present document.

6.3.5.5 Standardized coordination actions

6.3.5.5.1 Introduction

The clauses below define standardized LCM coordination actions.

6.3.5.5.2 Select application instances to terminate

This action allows to obtain information from the OSS to select a number of applications that can be terminated in order to allow the instantiation of a new, typically higher-priority application during a resource shortage.

The coordination action shall follow the provisions defined in tables 6.3.5.5.2-1, 6.3.5.5.2-2 and 6.3.5.5.2-3.

Table 6.3.5.5.2-1: Definitions

Attribute	Definition
coordinationActionName	"urn:etsi:mec:coord:select-apps-to-terminate"
operationStage	This attribute shall not be present.

Table 6.3.5.5.2-2: Input parameters

Attribute name	Cardinality	Data type	Description
appInstanceId	1	String	The identifier of an application to be instantiated
			in a resource shortage situation.
terminationOptions	1N	array(Structure(inline))	Suggested application instance termination
			options for the OSS to select between.
>appInstIdTerminationCands	1N	array(String)	List of application instance identifiers all of which
			are suggested for termination as part of the
			actual termination option.

Table 6.3.5.5.2-3: Output parameters

Attribute name	Cardinality	Data type	Description
terminateApps	0N	array(Structure(inline))	List of application instances for termination.
>applnstanceId	1	String	The application instance identifier.
>terminationType	01	Enum (inlined)	Indicates whether forceful or graceful termination is to be performed (see note 1). If absent, graceful termination shall be assumed by the MEO/MEAO using its default timeout period. • FORCEFUL • GRACEFUL
>gracefulTerminationTim eout	01	Integer	Shall be absent if termination type indicates forceful termination and may be present otherwise. It defines the time to wait for the application instance to be taken out of service before shutting down the application and releasing the resources (see note 2). The unit is seconds.

NOTE 1: See clause 6.2.2.9 for further description relating to this attribute. Requesting forceful termination can adversely impact service and is therefore not recommended.

NOTE 2: If specified, the timeout overrides the default timeout period at the MEO/MEAO. Setting the default timeout is out of scope of the present document.

6.3.6 Application registration interface

6.3.6.1 Description

This interface allows the MEPM to provide registered application instance information to the MEO or to the MEAO, including the application instance identifier assigned by the MEPM.

The following operations are defined:

• Subscribe to notifications relating to application instance registrations.

6.3.6.2 Subscribe to application lifecycle management notifications

6.3.6.2.1 Description

This operation allows a subscriber to subscribe to notifications from the MEPM relating to application registrations at the MEP.

6.3.6.2.2 Subscribe

6.3.6.2.2.1 Description

The subscriber subscribes with a filter to the notifications related to MEC application registrations.

Table 6.3.6.2.2.1-1 lists the information flow exchanged between: the MEPM and MEO or the MEPM and MEAO.

Table 6.3.6.2.2.1-1: Subscribe operation

Message	Requirement	Direction
SubscribeRequest	Mandatory	MEO → MEPM,
		MEAO → MEPM.
SubscribeResponse	Mandatory	MEPM → MEO,
	-	MEPM → MEAO

6.3.6.2.2.2 Input parameters

The input parameters of a subscribe request shall follow the information in table 6.3.6.2.2.2-1.

Table 6.3.6.2.2.2-1: Subscribe operation input parameters

Attribute name	Cardinality	Data type	Description
subscriptionType	1	AppInstRegistrationSubscripti	Match particular notification types:
		onType	 AppInstRegistrationSubscription
			 AppInstDeregistrationSubscription
appInstanceSub	01	AppInstRegistrationSubscripti	If present, this attribute contains filter criteria that
scriptionFilter		onFilter	selects the management type of application instances
			on which to receive notifications.

6.3.6.2.2.3 Output parameters

The output parameters returned in the response to a subscribe request shall follow the indications in table 6.3.6.1.2.3-1.

Table 6.3.6.1.2.3-1: Subscribe operation output parameters

Attribute name	Cardinality	Data type	Description
subscriptionId	1	String	Identifier of the subscription realized.

6.3.6.2.2.4 Operation results

After a successful subscription, the subscriber will be registered to receive notifications related to MEC application instance registrations.

The result of the subscribe request shall indicate if the subscription has been successful or not with a standard success/error result. For a particular subscription, only notifications matching the filter will be delivered to the subscriber.

6.3.6.2.3 Notify

6.3.6.2.3.1 Description

The notify operation notifies a subscriber about events related to application instance registrations.

This operation distributes notifications to subscribers, and is a one-way operation issued only by the producer. In order to receive notifications, a consumer has to perform an explicit subscribe operation beforehand.

Table 6.3.6.2.3.1-1 lists the information flow exchanged between: the MEPM and MEO or the MEPM and MEAO.

Table 6.3.6.2.3.1-1: Notify operation

Message	Requirement	Direction
Notify	Mandatory	MEPM → MEO,
		MEPM → MEAO.

The following notifications may be sent by this operation:

- AppInstRegistrationNotification. See clause 6.2.6.2.
- AppInstDeregistrationNotification. See clause 6.2.6.3.

6.3.6.2.4 Query subscription

6.3.6.2.4.1 Definition

The query operation enables a subscriber to query subscription(s) for application instance operational state change notification.

Table 6.3.6.2.4.1-1 lists the information flow exchanged between: the MEO and MEPM or the MEPM and MEAO.

Table 6.3.6.2.4.1-1: Query subscription operation

Message	Requirement	Direction
QuerySubscriptionRequest	Mandatory	MEO → MEPM,
		MEAO → MEPM.
QuerySubscriptionResponse	Mandatory	MEPM → MEO,
	-	MEPM → MEAO.

6.3.6.2.4.2 Input parameters

The input parameters shall follow the information in table 6.3.6.2.4.2-1.

Table 6.3.6.2.4.2-1: Query subscription operation input parameters

Attribute name	Cardinality	Data type	Description
n/a			

6.3.6.2.4.3 Output parameters

The output parameters returned by the operation shall follow the information in table 6.3.6.2.4.3-1.

Table 6.3.6.2.4.3-1: Query subscription operation output parameters

Attribute name	Cardinality	Data type	Description
appInstRegistrationSubscri	1	AppInstanceRegistration	A list of subscriptions to application instance
ptionLinkList		SubscriptionLinkList	registrations.

6.3.6.2.4.4 Operation results

The result of this operation shall indicate whether the query request is success or not. If successful, the information of subscription(s) shall be delivered to the requester.

6.3.6.2.5 Delete subscription operation

6.3.6.2.5.1 Definition

The delete operation deletes subscription(s) to notification application instance registrations.

Table 6.3.6.2.5.1-1 lists the information flow exchanged between: the MEO and MEPM or the MEAO and MEPM.

Table 6.3.6.2.5.1-1: Delete subscription operation

Message	Requirement	Direction
DeleteSubscriptionRequest	Mandatory	MEO → MEPM,
		MEAO → MEPM.
DeleteSubscriptionResponse	Mandatory	MEPM → MEO,
	-	MEPM → MEAO.

6.3.6.2.5.2 Input parameters

The input parameters of this operation shall follow the information in table 6.3.6.2.5.2-1.

Table 6.3.6.2.5.2-1: Delete subscription operation input parameters

Attribute name	Cardinality	Data type	Description
subscriptionId	1N		The identifier(s) of application instance registration
			subscription(s).

6.3.6.2.5.3 Output parameters

The output parameters returned by the operation shall follow the information in table 6.3.6.2.5.3-1.

Table 6.3.6.2.5.3-1: Delete subscription operation output parameters

Attribute name	Cardinality	Data type	Description
n/a			

6.3.6.2.5.4 Operation results

The result of this operation shall indicate whether the delete request is success or not.

6.3.7 Interface definitions variant for MEC federation

The MEO/MEAO may support to receive an application package management operation request or an application lifecycle management operation request with a target system identifier information for MEC Federation and forward the operation request to the associated MEC Federator. If a target system identifier is included in the operation request from OSS on Mm1, and the target system identifier equals to the system identifier of the current MEC system, or if the target system identifier is not present, the MEO/MEAO will process the received operation request locally. Otherwise, it will forward the corresponding operation request to the MEC federator for further processing (e.g. forwarding to an external MEC system in the MEC Federation).

7 API definitions

7.1 Introduction

This clause defines the RESTFul resources and operations over reference point Mm1 and Mm3 APIs for:

- application package management; and
- application life cycle management.

7.2 Global definitions and resource structure

All resource URIs of APIs shall have the following root:

{apiRoot}/{apiName}/{apiVersion}/

Where:

- The "apiRoot" consists of the scheme ("https"), host and optional port, and an optional prefix string. It can be discovered using the service registry.
- The "apiName" shall be set to "app_pkgm" for application package management interface, or "app_lcm" for application life cycle management interface.
- The "apiVersion" shall be set to "v1" for the present document. All resource URIs in the sub-clauses below is defined relative to the above root URI.

The API shall support HTTP over TLS as defined in clause 6.22 of ETSI GS MEC 009 [4].

The content format JSON shall be supported. The JSON format shall be signalled by the content type "application/json".

This API shall use OAuth 2.0, as defined in clause 6.16 of ETSI GS MEC 009 [4]. This OAuth 2.0 authorization procedure shall occur only on TLS-protected connections.

Due to the specific structure how application packages are identified, there are two resource sub-trees with identical structure provided which only differ in the identifier per individual application package resource. Application packages can be identified by a MEO-managed/MEAO-managed identifier known as appPkgId which is assigned during the application package onboarding process, or by an identifier known as appDId defined by the application vendor during application package creation. The set of packages identified by the appDId is a subset of the application packages identified by the appPkgId, containing all those packages that have completed their onboarding process and are available for use by the MEPM.

For any given appDId value, there shall be at most one associated appPkgId value in the whole resource tree visible to the MEPM.

Figure 7.2-1 illustrates the resource URI structure of application package management on the reference point of Mm1or Mm3.

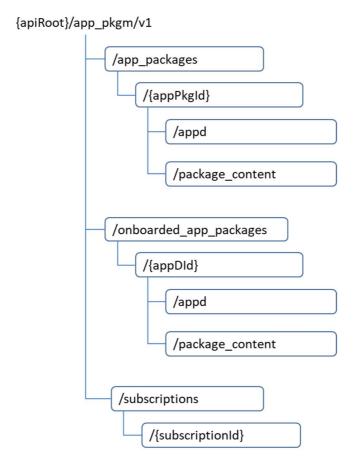


Figure 7.2-1: The resource URI structure of application package management

Figure 7.2-2 illustrates the resource URI structure of application life cycle management interface on the reference point of Mm1 or Mm3.

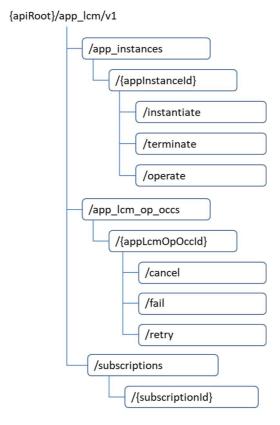


Figure 7.2-2: The resource URI structure of application life cycle management

Figure 7.2-3 illustrates the resource URI structure of granting on Mm3.

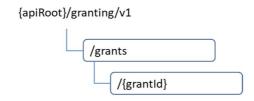


Figure 7.2-3: The resource URI structure of granting

Figure 7.2-4 illustrates the resource URI structure of application life cycle management interface on the reference point of Mm3*.

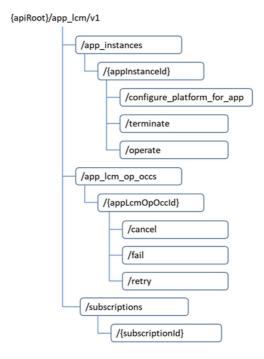


Figure 7.2-4: The resource URI structure of application life cycle management on Mm3*

Table 7.2-1 summarizes the resources and associated HTTP methods for application package management API over the Mm1 reference point.

Table 7.2-1: Overview of resources and methods of MEO's/MEAO's application package management on Mm1

Resource name	Resource URI	HTTP Method	Description
Application packages	/app_packages	POST	Create a new resource for on-boarding application package.
	/app_packages /onboarded_app_packages	GET	Query on-boarded application package information.
Individual application	/app_packages/{appPkgId}	GET	Read information of an individual on-boarded application package.
package	/onboarded_app_packages/{appDId}	PATCH	Enable or disable an individual on-boarded application package.
		DELETE	Delete an individual on-boarded application package.
Application descriptor	/app_packages/{appPkgld}/appd /onboarded_app_packages/{appDld}/ appd	GET	Read application descriptor of an onboarded application package.
Application package content	/app_packages/{appPkgId}/package_content /onboarded_app_packages/{appDId}/package_content	GET	Fetch an on-boarded application package.
	/app_packages/{appPkgId}/package_ content	PUT	Upload an application package by providing the content of application package.
Subscriptions	/subscriptions	POST	Subscribe to notification related to on-boarding and/or changes of application packages. Query multiple subscriptions
Individual subscription	/subscriptions/{subscriptionId}	GET	Read resource of an individual subscription.

Resource	Resource URI	HTTP Method	Description
name			
		DELETE	Terminate an individual
			subscription.
Notification	(client provided)	POST	Notify application package
endpoint			on-boarding or change.

Table 7.2-2 summarizes the resources and associated HTTP methods for application life cycle management APIs over the Mm1 reference point.

Table 7.2-2: Overview of resources and methods of MEO's/MEAO's application life cycle management on Mm1

Resource name	Resource URI	HTTP Method	Description
Application instances	/app_instances	POST	Create an application instance resource.
		GET	Query multiple application instance resources.
Individual	/app_instances/{appInstanceId}	GET	Read an application instance resource.
application		DELETE	Delete individual application instance
instance			resource.
Instantiate application instance task	/app_instances/{appInstanceId}/instantiate	POST	Instantiate the application instance.
Terminate application instance task	/app_instances/{appInstanceId}/terminate	POST	Terminate the application instance.
Operate application instance task	/app_instances/{appInstanceId}/operate	POST	Start or stop the application instance.
Application LCM operation occurrences	/app_lcm_op_occs	GET	Query multiple application lifecycle operation occurrences.
Individual application LCM operation occurrence	/app_lcm_op_occs/{appLcmOpOccld}	GET	Read the operation state of the individual application lifecycle operation occurrence.
Application LCM operation cancel	/app_lcm_op_occs/{appLcmOpOccld}/cancel	POST	Cancel an ongoing individual application LCM operation.
Application LCM operation fail	/app_lcm_op_occs/{appLcmOpOccld}/fail	POST	Finally fail an ongoing individual application LCM operation.
Application LCM operation retry	/app_lcm_op_occs/{appLcmOpOccld}/retry	POST	Retry an ongoing individual application LCM operation.
Subscriptions	/subscriptions	POST	Subscribe to notifications related to application instances' lifecycle change.
		GET	Query multiple subscriptions.
Individual subscription	/subscriptions/{subscriptionId}	GET	Read an individual subscription resource.
		DELETE	Terminate an individual subscription.
Notification endpoint	(client provided)	POST	Notify about application instance's lifecycle change.

Table 7.2-3 summarizes the resources and associated HTTP methods for MEO's application package management APIs over Mm3 reference points.

Table 7.2-3: Overview of resources and methods of MEO's application package management on Mm3

Resource name	Resource URI	HTTP Method	Description
Application packages	/app_packages /onboarded_app_packages	GET	Query information about multiple on-boarded application packages.
Individual application package	/app_packages/{appPkgld} /onboarded_app_packages/{appDld}	GET	Read information about individual on-boarded application package.
Application package content	/app_packages/{appPkgld}/package_content /onboarded_app_packages/{appDld}/package_content	GET	Fetch an on-boarded application package.
Application descriptor	/app_packages/{appPkgld}/appd /onboarded_app_packages/{appDld}/appd	GET	Read the application descriptor of the on-boarded application package.
Subscriptions	/subscriptions	POST	Subscribe to notification related to on-boarding and/or changes of application packages.
Individual subscription	/subscriptions/{subscriptionId}	GET GET DELETE	Query multiple subscriptions. Read an individual subscription. Terminate an individual
'			subscription.
Notification endpoint	(client provided)	POST	Notify application package on-boarding or change.

Table 7.2-4 summarizes the resources and associated HTTP methods for MEPM's application life cycle management API over Mm3 reference points.

Table 7.2-4: Overview of resources and methods of MEPM's application life cycle management on Mm3

Resource name	Resource URI	HTTP Method	Description
Application	/app_instances	POST	Create an application instance
instances			resource
		GET	Query multiple application instances
Individual	/app_instances/{appInstanceId}	GET	Read application instance
application		DELETE	Delete individual application instance
instance			• •
Instantiate	/app_instances/{appInstanceId}/instantiate	POST	Instantiate an application instance
application			
instance task			
Terminate	/app_instances/{appInstanceId}/terminate	POST	Terminate an application instance
application			
instance task			
Operate	/app_instances/{appInstanceId}/operate	POST	Start or stop an application instance
application			
instance task			
Application LCM	/app_lcm_op_occs	GET	Query multiple application lifecycle
operation			operation occurrences
occurrences			
Individual	/app_lcm_op_occs/{appLcmOpOccld}	GET	Read an individual application lifecycle
application LCM			management operation occurrence
operation			
occurrence			
Application LCM	/app_lcm_op_occs/{appLcmOpOccld}/canc	POST	Cancel an ongoing individual
operation cancel	el		application LCM operation
Application LCM	/app_lcm_op_occs/{appLcmOpOccld}/fail	POST	Finally fail an ongoing individual
operation fail			application LCM operation

Resource name	Resource URI	HTTP Method	Description
Application LCM	/app_lcm_op_occs/{appLcmOpOccld}/retry	POST	Retry an ongoing individual application
operation retry			LCM operation
Subscriptions	/subscriptions	POST	Subscribe to notifications related to
			application instance's lifecycle change
		GET	Query multiple subscriptions
Individual	/subscriptions/{subscriptionId}	GET	Query an individual subscription
subscription		DELETE	Terminate an individual subscription
Notification	(client provided)	POST	Notify about application instance's
endpoint			lifecycle change

Table 7.2-5 summarizes the resources and associated HTTP methods for MEO's application life cycle management API over Mm3 reference points.

Table 7.2-5: Overview of resources and methods of MEO's application life cycle management on Mm3

Resource name	Resource URI	HTTP Method	Description
Grants	/grants	POST	Request a grant for a particular application LCM operation
Individual grant	/grants/{grantId}	GET	Read the status of grant for the application LCM operation

Table 7.2-6 summarizes the resources and associated HTTP methods for MEPM-V's application life cycle management API over Mm3* reference points.

Table 7.2-6: Overview of resources and methods of MEPM-V's application life cycle management on Mm3*

Resource name	Resource URI	HTTP Method	Description
Application	/app_instances	POST	Create an application instance
instances			resource
		GET	Query multiple application instances
Individual	/app_instances/{appInstanceId}	GET	Read application instance
application		DELETE	Delete individual application instance
instance			
Configure	/app_instances/{appInstanceId}/configure_p	POST	Providing configuration information in
application	latform_for_app		AppD to the MEPM-V, intended to
instance task			configure the MEP to run an
			application instance which is
			instantiated from the AppD
Terminate	/app_instances/{appInstanceId}/terminate	POST	Terminate an application instance at
application			application level
instance task			
Operate	/app_instances/{appInstanceId}/operate	POST	Start or stop an application instance at
application			application level
instance task			
Application LCM	/app_lcm_op_occs	GET	Query multiple application lifecycle
operation			operation occurrences
occurrences			
Individual	/app_lcm_op_occs/{appLcmOpOccId}	GET	Read an individual application lifecycle
application LCM			management operation occurrence
operation			
occurrence			
Application LCM	/app_lcm_op_occs/{appLcmOpOccld}/canc	POST	Cancel an ongoing individual
operation cancel	el		application LCM operation
Application LCM	/app_lcm_op_occs/{appLcmOpOccld}/fail	POST	Finally fail an ongoing individual
operation fail			application LCM operation
Application LCM	/app_lcm_op_occs/{appLcmOpOccld}/retry	POST	Retry an ongoing individual application
operation retry			LCM operation
Subscriptions	/subscriptions	POST	Subscribe to notifications related to
			application instance's lifecycle change
		GET	Query multiple subscriptions
Individual	/subscriptions/{subscriptionId}	GET	Query an individual subscription
subscription		DELETE	Terminate an individual subscription

Resource name	Resource URI	HTTP Method	Description
Notification	(client provided)	POST	Notify about application instance's
endpoint			lifecycle change

7.3 Resources of application package management on Mm1 and Mm3

7.3.1 Resource: application packages

7.3.1.1 Description

This resource is used to represent application packages of data type "AppPkgInfo" specified in clause 6.2.

7.3.1.2 Resource definition

The possible resource URIs are:

- Resource URI: {apiRoot}/app_pkgm/v1/app_packages/
- Resource URI: {apiRoot}/app_pkgm/v1/onboarded_app_packages/

Resource URI variables for this resource are defined in table 7.3.1.2-1.

Table 7.3.1.2-1: Resource URI variables for the resource

Name	Definition
apiRoot	See clause 7.2

7.3.1.3 Resource methods

7.3.1.3.1 POST

The POST method is used to create a resource for on-boarding an application package to a MEO/MEAO, which refers to the procedure of "onboarding operation" as described in clause 6.3.3.5. The POST method is also used to create a resource for on-boarding an application package from OSS through MEAO to NFVO as described in clause 5.6.2.

The POST method is supported on Mm1 only and applicable to resource URI:{apiRoot}/app_pkgm/v1/app_packages/.

This method shall comply with the URI request and response data structures, and response codes, as specified in tables 7.3.1.3.1-1 and 7.3.1.3.1-2.

Table 7.3.1.3.1-1: URI query parameters of POST method on the resource

Name	Data type	Cardinality	Remarks
n/a			

Table 7.3.1.3.1-2: Data structures supported by POST request/response on this resource

Request	Data type	Cardinality	Remarks			
message	CreateAppPkg	1		d is used to create a new resource for onboarding		
content	_			kage onto a MEO/MEAO.		
	Data type	Cardinality	Response codes	Remarks		
	AppPkgInfo	1	201 Created	Indicates a successful request. The response message content shall contain a representation of the application package resource defined in clause 6.2.		
				The HTTP response includes a "Location" HTTP header that contains the URI of the created resource.		
	ProblemDetails	01	400 Bad Request	It is used to indicate that incorrect parameters were passed to the request.		
				In the returned ProblemDetails structure, the "detail" attribute should convey more information about the error.		
	ProblemDetails	01	401 Unauthorized	It is used when the client did not submit credentials.		
Response				In the returned ProblemDetails structure, the "detail" attribute should convey more information about the error.		
message content	ProblemDetails	1	403 Forbidden	The operation is not allowed given the current status of the resource. More information shall be provided in the "detail"		
				attribute of the "ProblemDetails" structure.		
	ProblemDetails	01	404 Not Found	It is used when a client provided a URI that cannot be mapped to a valid resource URI.		
				In the returned ProblemDetails structure, the "detail" attribute should convey more information about the error.		
	ProblemDetails	01	406 Not Acceptable	It is used to indicate that the server cannot provide the any of the content formats supported by the client.		
				In the returned ProblemDetails structure, the "detail" attribute should convey more information about the error.		
	ProblemDetails	01	429 Too Many Requests	It is used when a rate limiter has triggered.		
			,,,,,,,	In the returned ProblemDetails structure, the "detail" attribute should convey more information about the error.		

7.3.1.3.2 GET

This GET method queries information relating to on-boarded application packages in the MEO/MEAO matching the filtering criteria. It refers to the procedure of "query operation" of application package as described in clause 6.3.3.2. This GET method also queries information relating to on-boarded application packages in the NFVO matching the filtering criteria by the OSS through MEAO to NFVO.

The GET method is supported on Mm1 and Mm3.

This method shall comply with the URI request and response data structures, and response codes, as specified in tables 7.3.1.3.2-1 and 7.3.1.3.2-2.

Table 7.3.1.3.2-1: URI query parameters of GET method on the resource

Attribute name	Cardinality	Description			
filter	01	Attribute-based filtering parameters according to ETSI GS MEC 009 [4]. The API producer shall support receiving filtering parameters as part of the URI query string. All attribute names that appear in the AppPkgInfo and in data types referenced from it shall be supported in attribute-based filtering parameters. See clause 6.19 in ETSI GS MEC 009 [4] for details.			
all_fields	01	Include all complex attributes in the response. See clause 6.18 in ETSI GS MEC 009 [4] for details. The API producer shall support this parameter.			
fields	01	Complex attributes of AppPkgInfo to be included into the response. See clause 6.18 in ETSI GS MEC 009 [4] for details. The API producer should support this parameter.			
exclude_fields	01	Complex attributes of AppPkgInfo to be excluded from the response. See clause 6.18 in ETSI GS MEC 009 [4] for details. The API producer should support this parameter.			
exclude_default	01	Indicates to exclude the following complex attributes of AppPkgInfo from the response. The following attributes shall be excluded from the AppPkgInfo structure in the response message content if this parameter is provided, or none of the parameters "all_fields", "fields", "exclude_fields", "exclude_default" are provided: • checksum; • softwareImages; • additionalArtifacts			
		additionalArtifacts.			

Table 7.3.1.3.2-2: Data structures supported by GET request/response on this resource

Request	Data type	Cardinality	Remarks		
message content	n/a				
	Data type	Cardinality	Response codes	Remarks	
	AppPkgInfo	0N	200 OK	Indicate the success of request. The response message content shall contain a list of representations of the "individual application package" resources that match the attribute filter.	
	ProblemDetails	01	400 Bad Request	It is used to indicate that incorrect parameters were passed to the request.	
				In the returned ProblemDetails structure, the "detail" attribute should convey more information about the error.	
	ProblemDetails	1	400 Bad Request	Error: Invalid attribute-based filtering expression.	
Response message				In the returned ProblemDetails structure, the "detail" attribute shall convey more information about the error.	
content	ProblemDetails	1	400 Bad Request	Error: Invalid attribute selector.	
				In the returned ProblemDetails structure, the "detail" attribute shall convey more information about the error.	
	ProblemDetails	01	401 Unauthorized	It is used when the client did not submit credentials.	
				In the returned ProblemDetails structure, the "detail" attribute should convey more information about the error.	
	ProblemDetails	1	403 Forbidden	The operation is not allowed given the current status of the resource.	
				More information shall be provided in the "detail" attribute of the "ProblemDetails" structure.	

	Data type	Cardinality	Response codes	Remarks
	ProblemDetails	01	404 Not Found	It is used when a client provided a URI that cannot be mapped to a valid resource URI.
				In the returned ProblemDetails structure, the "detail" attribute should convey more information about the error.
Response message content	ProblemDetails	01	406 Not Acceptable	It is used to indicate that the server cannot provide the any of the content formats supported by the client.
				In the returned ProblemDetails structure, the "detail" attribute should convey more information about the error.
	ProblemDetails	01	429 Too Many Requests	It is used when a rate limiter has triggered.
				In the returned ProblemDetails structure, the "detail" attribute should convey more information about the error.

7.3.1.3.3 PUT

Not supported.

7.3.1.3.4 DELETE

Not supported.

7.3.1.3.5 PATCH

Not supported.

7.3.2 Resource: individual application package

7.3.2.1 Description

This resource is used to represent an individual application package of data type "AppPkgInfo" specified in clause 6.2.

7.3.2.2 Resource definition

The possible resource URIs are:

 $\bullet \qquad Resource\ URI:\ \{apiRoot\}/app_pkgm/v1/app_packages/\{appPkgId\}$

• Resource URI: {apiRoot}/app_pkgm/v1/onboarded_app_packages/{appDId}

Resource URI variables for this resource are defined in table 7.3.2.2-1.

Table 7.3.2.2-1: Resource URI variables for the resource

Name	Definition
apiRoot	See clause 7.2
appPkgld	Identifier of an individual application package resource

7.3.2.3 Resource methods

7.3.2.3.1 POST

7.3.2.3.2 GET

This GET method is used to query the information related to individual application package resources.

The GET method is supported on Mm1 and Mm3.

This method shall comply with the URI request and response data structures, and response codes, as specified in tables 7.3.2.3.2-1 and 7.3.2.3.2-2.

Table 7.3.2.3.2-1: URI query parameters of GET method on the resource

Name	Data type	Cardinality	Remarks
n/a			

Table 7.3.2.3.2-2: Data structures supported by GET request/response on this resource

Request	Data type	Cardinality	Remarks		
message content	n/a				
	Data type	Cardinality	Response codes	Remarks	
	AppPkgInfo	1	200 OK	Indicates the success of request. The response message content shall contain a representation of the resource.	
	ProblemDetails	01	400 Bad Request	It is used to indicate that incorrect parameters were passed to the request.	
				In the returned ProblemDetails structure, the "detail" attribute should convey more information about the error.	
	ProblemDetails	01	401 Unauthorized	It is used when the client did not submit credentials.	
				In the returned ProblemDetails structure, the "detail" attribute should convey more information about the error.	
Response	ProblemDetails	1	403 Forbidden	The operation is not allowed given the current status of the resource.	
message content				More information shall be provided in the "detail" attribute of the "ProblemDetails" structure.	
	ProblemDetails	01	404 Not Found	It is used when a client provided a URI that cannot be mapped to a valid resource URI.	
				In the returned ProblemDetails structure, the "detail" attribute should convey more information about the error.	
	ProblemDetails	01	406 Not Acceptable	It is used to indicate that the server cannot provide the any of the content formats supported by the client.	
				In the returned ProblemDetails structure, the "detail" attribute should convey more information about the error.	
	ProblemDetails	01	429 Too Many Requests	It is used when a rate limiter has triggered.	
				In the returned ProblemDetails structure, the "detail" attribute should convey more information about the error.	

7.3.2.3.3 PUT

7.3.2.3.4 DELETE

This DELETE method realizes the procedure of "delete operation" of application package resource in MEO/MEAO or the procedure of "delete operation" of application package resource in NFVO by OSS through MEAO as described in clause 6.3.3.9.

The DELETE method is supported on Mm1 only.

This method shall comply with the URI request and response data structures, and response codes, as specified in tables 7.3.2.3.4-1 and 7.3.2.3.4-2, which refer to table 6.3.3.9.2-1.

Table 7.3.2.3.4-1: URI query parameters supported by the DELETE method on this resource

Name	Data type	Cardinality	Remarks
n/a			

Table 7.3.2.3.4-2: Data structures supported by the DELETE request/response on this resource

Request	Data type	Cardinality		Remarks
message content	n/a			
	Data type	Cardinality	Response codes	Remarks
	n/a		204 No Content	Upon successful deletion of application package resource, the response message content shall be empty.
	ProblemDetails	01	400 Bad Request	It is used to indicate that incorrect parameters were passed to the request.
				In the returned ProblemDetails structure, the "detail" attribute should convey more information about the error.
	ProblemDetails	01	401 Unauthorized	It is used when the client did not submit credentials.
				In the returned ProblemDetails structure, the "detail" attribute should convey more information about the error.
Response	ProblemDetails	1	403 Forbidden	The operation is not allowed given the current status of the resource.
message content				More information shall be provided in the "detail" attribute of the "ProblemDetails" structure.
	ProblemDetails	01	404 Not Found	It is used when a client provided a URI that cannot be mapped to a valid resource URI.
				In the returned ProblemDetails structure, the "detail" attribute should convey more information about the error.
	ProblemDetails	01	406 Not Acceptable	It is used to indicate that the server cannot provide the any of the content formats supported by the client.
				In the returned ProblemDetails structure, the "detail" attribute should convey more information about the error.
	ProblemDetails	01	429 Too Many Requests	It is used when a rate limiter has triggered.
			Toquosis	In the returned ProblemDetails structure, the "detail" attribute should convey more information about the error.

7.3.2.3.5 PATCH

This PATCH method updates the operational state of an individual application package resource used by the procedure of "enable operation" as described in clause 6.3.3.6, "disable operation" as described in clause 6.3.3.7.

The PATCH method is supported on Mm1 only.

This method shall comply with the URI query parameters, request and response data structures, and response codes, as specified in tables 7.3.2.3.5-1 and 7.3.2.3.5-2.

Table 7.3.2.3.5-1: URI query parameters of PATCH method on the resource

Name	Data type	Cardinality	Remarks
n/a			

Table 7.3.2.3.5-2: Data structures supported by PATCH request/response on this resource

Request	Data type	Cardinality		Remarks
message content	AppPkgInfoMod ifications	1	Parameters for app	olication package information modification.
	Data type	Cardinality	Response Codes	Remarks
	AppPkgInfoMod ifications	1	200 OK	Shall be returned when the operation has been completed successfully.
	ProblemDetails	01	400 Bad Request	It is used to indicate that incorrect parameters were passed to the request.
				In the returned ProblemDetails structure, the "detail" attribute should convey more information about the error.
	ProblemDetails	01	401 Unauthorized	It is used when the client did not submit credentials.
				In the returned ProblemDetails structure, the "detail" attribute should convey more information about the error.
Response message content	ProblemDetails	1	403 Forbidden	The operation is not allowed given the current status of the resource. More information shall be provided in the "detail"
				attribute of the "ProblemDetails" structure.
	ProblemDetails	01	404 Not Found	It is used when a client provided a URI that cannot be mapped to a valid resource URI.
				In the returned ProblemDetails structure, the "detail" attribute should convey more information about the error.
	ProblemDetails	01	406 Not Acceptable	It is used to indicate that the server cannot provide the any of the content formats supported by the client.
				In the returned ProblemDetails structure, the "detail" attribute should convey more information about the error.

	Data type	Cardinality	Response Codes	Remarks
Response message content	ProblemDetails	1	409 Conflict	 Shall be returned upon the following errors: The operation cannot be executed currently, due to a conflict with the state of the resource. Typically, this is due to any of the following scenarios:
	ProblemDetails	01	429 Too Many Requests	It is used when a rate limiter has triggered.
				In the returned ProblemDetails structure, the "detail" attribute should convey more information about the error.

7.3.3 Resource: subscriptions

7.3.3.1 Description

This resource is used to represent subscriptions to notifications about application package changes. The subscriber can use this resource to subscribe to notifications related to the application package management.

7.3.3.2 Resource definition

The possible resource URIs are:

• Resource URI: {apiRoot}/app_pkgm/v1/subscriptions.

Resource URI variables for this resource are defined in table 7.3.3.2-1.

Table 7.3.3.2-1: Resource URI variables for the resource

Name	Definition
apiRoot	See clause 7.2

7.3.3.3 Resource methods

7.3.3.3.1 POST

The POST method is used to subscribe to notifications about on-boarding an application package, or about operational state changes of on-boarded application package, which is mapped to the procedure of "subscription operation" as described in clause 6.3.3.3.

The POST method for subscriptions is supported on Mm1 and Mm3.

This method shall comply with the URI request and response data structures, and response codes, as specified in the table 7.3.3.3.1-1.

Table 7.3.3.3.1-1: Data structures supported by POST request/response on this resource

Deguest	Data type	Cardinality		Remarks
Request message	AppPkgSubscription	1		ers of "subscribe operation" to notifications about
content				application package management for the
	D-1- (0		erational state change of application package. Remarks
	Data type	Cardinality	Response codes	Remarks
	AppPkgSubscription Info	1	201 Created	Upon success, a response message content representing the created subscription shall be returned.
	ProblemDetails	01	400 Bad Request	It is used to indicate that incorrect parameters were passed to the request.
				In the returned ProblemDetails structure, the "detail" attribute should convey more information about the error.
	ProblemDetails	01	401 Unauthorized	It is used when the client did not submit credentials.
				In the returned ProblemDetails structure, the "detail" attribute should convey more information about the error.
Response message	ProblemDetails	1	403 Forbidden	The operation is not allowed given the current status of the resource.
content				More information shall be provided in the "detail" attribute of the "ProblemDetails" structure.
	ProblemDetails	01	404 Not Found	It is used when a client provided a URI that cannot be mapped to a valid resource URI.
				In the returned ProblemDetails structure, the "detail" attribute should convey more information about the error.
	ProblemDetails	01	406 Not Acceptable	It is used to indicate that the server cannot provide the any of the content formats supported by the client.
				In the returned ProblemDetails structure, the "detail" attribute should convey more information about the error.
	ProblemDetails	01	429 Too Many Requests	It is used when a rate limiter has triggered.
				In the returned ProblemDetails structure, the "detail" attribute should convey more information about the error.

7.3.3.3.2 GET

This GET method is used to retrieve the information of subscriptions to individual application package resource in MEO or MEAO. Upon success, the response contains the list of links to the subscriptions that are present for the requestor.

The GET method is supported on Mm1 and Mm3.

This method shall comply with the URI query parameters, request and response data structures, and response codes, as specified in tables 7.3.3.3.2-1 and 7.3.3.3.2-2.

Table 7.3.3.3.2-1: URI query parameters supported by the GET method on this resource

Name	Data type	Cardinality	Remarks
n/a			

Table 7.3.3.3.2-2: Data structures supported by the GET request/response on this resource

Request	Data type	Cardinality		Remarks
message content	n/a			
	Data type	Cardinality	Response codes	Remarks
	AppPkgSubscri ptionLinkList	1	200 OK	Upon success, a response message content containing a list of zero or more subscriptions shall be returned.
	ProblemDetails	01	400 Bad Request	It is used to indicate that incorrect parameters were passed to the request.
				In the returned ProblemDetails structure, the "detail" attribute should convey more information about the error.
	ProblemDetails	01	401 Unauthorized	It is used when the client did not submit credentials.
				In the returned ProblemDetails structure, the "detail" attribute should convey more information about the error.
Response	ProblemDetails	1	403 Forbidden	The operation is not allowed given the current status of the resource.
message content				More information shall be provided in the "detail" attribute of the "ProblemDetails" structure.
	ProblemDetails	01	404 Not Found	It is used when a client provided a URI that cannot be mapped to a valid resource URI.
				In the returned ProblemDetails structure, the "detail" attribute should convey more information about the error.
	ProblemDetails	01	406 Not Acceptable	It is used to indicate that the server cannot provide the any of the content formats supported by the client.
				In the returned ProblemDetails structure, the "detail" attribute should convey more information about the error.
	ProblemDetails	01	429 Too Many Requests	It is used when a rate limiter has triggered.
				In the returned ProblemDetails structure, the "detail" attribute should convey more information about the error.

7.3.3.3.3 PUT

Not supported.

7.3.3.3.4 DELETE

Not Supported.

7.3.3.3.5 PATCH

Not Supported.

7.3.4 Resource: individual subscription

7.3.4.1 Description

This resource is used to represent an individual subscription to notifications about application package changes, which is mapped to the procedure of "subscription operation" as described in clause 6.3.3.3.

7.3.4.2 Resource definition

The possible resource URIs are:

• Resource URI: {apiRoot}/app_pkgm/v1/subscriptions/{subscriptionId}.

Resource URI variables for this resource are defined in table 7.3.4.2-1.

Table 7.3.4.2-1: Resource URI variables for the resource

Name	Definition
apiRoot	See clause 7.2.
subscriptionId	Identifier of an individual subscription to notifications about application package changes.

7.3.4.3 Resource methods

7.3.4.3.1 POST

Not supported.

7.3.4.3.2 GET

This GET method is used to retrieve the individual subscription information to the application package resource in MEO or MEAO.

The GET method is supported on Mm1 and Mm3.

This method shall comply with the URI query parameters, request and response data structures, and response codes, as specified in tables 7.3.4.3.2-1 and 7.3.4.3.2-2.

Table 7.3.4.3.2-1: URI query parameters supported by the GET method on this resource

Name	Data type	Cardinality	Remarks
n/a			

Table 7.3.4.3.2-2: Data structures supported by GET request/response on this resource

Request	Data type	Cardinality	Remarks			
message content	n/a					
	Data type	Cardinality	Response codes	Remarks		
	AppPkgSubscri ptionInfo	1	200 OK	Upon success, a response message content containing a representation of the resource shall be returned.		
	ProblemDetails	01	400 Bad Request	It is used to indicate that incorrect parameters were passed to the request.		
				In the returned ProblemDetails structure, the "detail" attribute should convey more information about the error.		
	ProblemDetails	01	401 Unauthorized	It is used when the client did not submit credentials.		
				In the returned ProblemDetails structure, the "detail" attribute should convey more information about the error.		
Response	ProblemDetails	1	403 Forbidden	The operation is not allowed given the current status of the resource.		
message content				More information shall be provided in the "detail" attribute of the "ProblemDetails" structure.		
	ProblemDetails	01	404 Not Found	It is used when a client provided a URI that cannot be mapped to a valid resource URI.		
				In the returned ProblemDetails structure, the "detail" attribute should convey more information about the error.		
	ProblemDetails	01	406 Not Acceptable	It is used to indicate that the server cannot provide the any of the content formats supported by the client.		
				In the returned ProblemDetails structure, the "detail" attribute should convey more information about the error.		
	ProblemDetails	01	429 Too Many Requests	It is used when a rate limiter has triggered.		
			,	In the returned ProblemDetails structure, the "detail" attribute should convey more information about the error.		

7.3.4.3.3 PUT

Not supported.

7.3.4.3.4 DELETE

This DELETE method is used to delete the individual subscription to notifications about application package changes in MEO or MEAO.

The DELETE method is supported on Mm1 and Mm3.

This method shall comply with the URI request and response data structures, and response codes, as specified in tables 7.3.4.3.4-1 and 7.3.4.3.4-2.

Table 7.3.4.3.4-1: URI query parameters supported by DELETE method on this resource

Name	Data type	Cardinality	Remarks
n/a			

Table 7.3.4.3.4-2: Data structures supported by DELETE request/response on this resource

Request	Data type	Cardinality		Remarks
message content	n/a			
	Data type	Cardinality	Response codes	Remarks
	n/a		204 No Content	The subscription resource was deleted successfully. The response message content shall be empty.
	ProblemDetails	01	401 Unauthorized	It is used when the client did not submit credentials.
				In the returned ProblemDetails structure, the "detail" attribute should convey more information about the error.
Response	ProblemDetails	1	403 Forbidden	The operation is not allowed given the current status of the resource.
message content				More information shall be provided in the "detail" attribute of the "ProblemDetails" structure.
	ProblemDetails	01	404 Not Found	It is used when a client provided a URI that cannot be mapped to a valid resource URI.
				In the returned ProblemDetails structure, the "detail" attribute should convey more information about the error.
	ProblemDetails	01	429 Too Many Requests	It is used when a rate limiter has triggered.
			·	In the returned ProblemDetails structure, the "detail" attribute should convey more information about the error.

7.3.4.3.5 PATCH

Not supported.

7.3.5 Resource: notification endpoint

7.3.5.1 Description

This resource is used to represent a notification endpoint, which is mapped to the procedure of "notify application package operation" as described in clause 6.3.3.3. The API producer can use this resource to send notifications related to application package management events to a subscribed API consumer.

7.3.5.2 Resource definition

The resource of callback URI is provided by the subscriber when subscribing to the notification.

Resource URI variables for this resource are defined in table 7.3.5.2-1.

Table 7.3.5.2-1: Resource URI variables for the resource

Name	Definition
n/a	

7.3.5.3 Resource methods

7.3.5.3.1 POST

The POST method delivers a notification from the application package management resource in MEO or MEAO to the subscriber.

The POST method is supported on Mm1 and Mm3.

This method shall follow the provisions specified in tables 7.3.5.3.1-1 and 7.3.5.3.1-2 for URI parameters, request and response data structures, and response codes.

Table 7.3.5.3.1-1: URI query parameters supported by POST method on this resource

Name	Data type	Cardinality	Remarks
n/a			

Table 7.3.5.3.1-2: Data structures supported by POST request/response on this resource

Request	Data type	Cardinality		Remarks
message	AppPkgNotificat	1	A notification of an	application package for on-boarding or operational
content	ion		state change.	
	Data type	Cardinality	Response codes	Remarks
	n/a		204 No Content	The notification was delivered successfully. The response message content shall be empty.
	ProblemDetails	01	401 Unauthorized	It is used when the client did not submit credentials.
				In the returned ProblemDetails structure, the "detail" attribute should convey more information about the error.
Response	ProblemDetails	1	403 Forbidden	The operation is not allowed given the current status of the resource.
message content				More information shall be provided in the "detail" attribute of the "ProblemDetails" structure.
	ProblemDetails	01	404 Not Found	It is used when a client provided a URI that cannot be mapped to a valid resource URI.
				In the returned ProblemDetails structure, the "detail" attribute should convey more information about the error.
	ProblemDetails	01	429 Too Many Requests	It is used when a rate limiter has triggered.
				In the returned ProblemDetails structure, the "detail" attribute should convey more information about the error.

7.3.5.3.2 GET

Not supported.

7.3.5.3.3 PUT

Not supported.

7.3.5.3.4 DELETE

Not supported.

7.3.5.3.5 PATCH

7.3.6 Resource: application descriptor

7.3.6.1 Description

This resource represents an application descriptor "AppD" contained in an on-boarded application package. The client can use this resource to obtain the content of the AppD specified in clause 6.2 over either the Mm1 or Mm3 reference point.

7.3.6.2 Resource definition

The possible resource URIs are:

- Resource URI: {apiRoot}/app_pkgm/v1/app_packages/{appPkgId}/appd
- Resource URI: {apiRoot}/app_pkgm/v1/onboarded_app_packages/{appDId}/appd

Resource URI variables for this resource are defined in table 7.3.6.2-1.

Table 7.3.6.2-1: Resource URI variables for the resource

Name	Definition
apiRoot	See clause 7.2.
appPkgld	Identifier of an on-boarded individual application package.

7.3.6.3 Resource methods

7.3.6.3.1 POST

This method is not supported. When this method is requested on this resource, the "405 Method Not Allowed" response is returned.

7.3.6.3.2 GET

This GET method reads the content of the AppD of on-boarded individual application package resources. The format of the AppD is left for future specification.

The selection of the format is controlled by the "Accept" HTTP header passed in the GET request:

- If the "Accept" header contains only "text/plain" (with appropriate indication of character set) and the AppD is implemented as a single file, the file shall be returned; otherwise, an error message shall be returned.
- If the "Accept" header contains only "application/zip", the single file or the multiple files that make up the AppD shall be returned embedded in a ZIP file.
- If the "Accept" header contains both "text/plain" (with appropriate indication of character set) and "application/zip", it is up to the MEO or MEAO to choose the format to return for a single-file AppD; for a multi-file AppD, a ZIP file shall be returned.

The default format of the ZIP file can be referred to ETSI GS NFV-SOL 004 [18] where only the YAML files representing the AppD, and information needed to navigate the ZIP file and to identify the file that is the entry point for parsing the AppD (such as TOSCA-meta or manifest files or naming conventions) are included.

The GET method is supported on Mm1 and Mm3.

This method shall comply with the URI request and response data structures, and response codes, as specified in tables 7.3.6.3.2-1 and 7.3.6.3.2-2.

Table 7.3.6.3.2-1: URI query parameters of GET method on the resource

Attribute name	Cardinality	Description
filter	01	Attribute-based filtering parameters according to ETSI GS MEC 009 [4].
		The API producer shall support receiving filtering parameters as part of the URI query
		string.
		All attribute names that appear in the AppD and in data types referenced from it shall
		be supported in attribute-based filtering parameters. See clause 6.19 in ETSI
		GS MEC 009 [4] for detail.
all_fields	01	Include all complex attributes in the response. See clause 6.18 in ETSI
		GS MEC 009 [4] for details. The API producer shall support this parameter.
fields	01	Complex attributes of AppD to be included into the response.
		See clause 6.18 in ETSI GS MEC 009 [4] for details. The API producer should support
		this parameter.
exclude_fields	01	Complex attributes of AppD to be excluded from the response.
		See clause 6.18 in ETSI GS MEC 009 [4] for details. The API producer should support
		this parameter.
exclude_default	01	Indicates to exclude the following complex attributes of AppD from the response.
		The following attributes shall be excluded from the AppPkgInfo structure in the
		response message content if this parameter is provided, or none of the parameters
		"all_fields", "fields", "exclude_fields", "exclude_default" are provided:
		- virtualComputeDescriptor;
		- swlmageDescriptor;
		- virtualStorageDescriptor;
		- appExtCpd;
		 terminateAppInstanceOpConfig;
		- changeAppInstanceStateOpConfig.

Table 7.3.6.3.2-2: Data structures supported by GET request/response on this resource

Request	Data type	Cardinality		Remarks
message content	n/a			
	Data type	Cardinality	Response codes	Remarks
	AppD	1	200 OK	Indicates the success of request, and the content of the AppD is returned.
Response				The response message content shall contain a copy of the file representing the AppD or a ZIP file that contains the file or multiple files representing the AppD.
				The "Content-Type" HTTP header shall be set according to the format of the returned file, which is selected according to "Accept" HTTP header options passed in the request.
message content	ProblemDetails	01	400 Bad Request	It is used to indicate that the request contained either: • incorrect parameters; or • an invalid attribute-based filtering expression; or • an invalid attribute selector. In the returned ProblemDetails structure, the "detail" attribute should convey more information about the
	ProblemDetails	01	401 Unauthorized	specific error. It is used when the client did not submit credentials. In the returned ProblemDetails structure, the "detail" attribute should convey more information about the error.

	Data type	Cardinality	Response codes	Remarks
	ProblemDetails	1	403 Forbidden	The operation is not allowed given the current status of the resource.
				More information shall be provided in the "detail" attribute of the "ProblemDetails" structure.
	ProblemDetails	01	404 Not Found	It is used when a client provided a URI that cannot be mapped to a valid resource URI.
Response message				In the returned ProblemDetails structure, the "detail" attribute should convey more information about the error.
content	ProblemDetails	01	406 Not Acceptable	It is used to indicate that the server cannot provide the any of the content formats supported by the client.
				In the returned ProblemDetails structure, the "detail" attribute should convey more information about the error.
	ProblemDetails	01	429 Too Many Requests	It is used when a rate limiter has triggered.
				In the returned ProblemDetails structure, the "detail" attribute should convey more information about the error.

7.3.6.3.3 PUT

This method is not supported. When this method is requested on this resource, the "403 Forbidden" response is returned.

7.3.6.3.4 DELETE

This method is not supported. When this method is requested on this resource, the "405 Method Not Allowed" response is returned.

7.3.6.3.5 PATCH

Not supported.

7.3.7 Resource: application package content

7.3.7.1 Description

This resource represents an individual application package identified by the application package identifier, or application descriptor identifier. The client can use this resource to upload or fetch the content of the application package.

7.3.7.2 Resource definition

The possible resource URIs are:

- Resource URI: {apiRoot}/app_pkgm/v1/app_packages/{appPkgId}/package_content
- Resource URI: {apiRoot}/app_pkgm/v1/onboarded_app_packages/{appDId}/package_content

Resource URI variables for this resource are defined in table 7.3.7.2-1.

Table 7.3.7.2-1: Resource URI variables for the resource

Name	Definition					
apiRoot	See clause 7.2					
appPkgId	Identifier of an individual application package					
appDld	Identifier of an application descriptor copied from the on-boarded application package					

7.3.7.3 Resource methods

7.3.7.3.1 POST

Not supported.

7.3.7.3.2 GET

The GET method is used to fetch the on-boarded application package content identified by appPkgId or appDId. The client can use this resource to fetch the content of the application package.

The GET method is supported on Mm1 and Mm3.

This method shall comply with the URI query parameters, request and response data structures, and response codes, as specified in tables 7.3.7.3.2-1 and 7.3.7.3.2-2.

Table 7.3.7.3.2-1: URI query parameters of GET method on the resource

Name	Data type	Cardinality	Remarks
n/a			

Table 7.3.7.3.2-2: Data structures supported by GET request/response on this resource

Data type Cardinality Re			Remarks				
	n/a		The request may co	ontain a "Range" HTTP header to obtain single			
Request			range of bytes from	the application package file. This can be used to			
message			continue an aborted transmission.				
content							
			If the MEO or MEAO does not support range requests, it should re				
			the whole file with a	a 200 OK response instead.			
	Data type	Cardinality	Response	Remarks			
			codes				
	n/a	1	200 OK	On success, a copy of the on-boarded application			
				package is returned in the response message			
				content.			
				The "Content-Type" HTTP header shall be set			
				according to the type of the file, i.e. to			
				"application/zip" for an application package.			
Response	n/a	1	206 Partial	On success, if the MEO or MEAO supports range			
message			Content	requests, a single consecutive byte range from the			
content				content of the application package file shall be			
Contont				returned.			
				The response message content shall contain the			
				requested part of the application package file.			
				The "Content-Range" HTTP header shall be			
				provided according to IETF RFC 9110 [6].			
				The "Content-Type" HTTP header shall be set as			
				defined above for the "200 OK" response.			

	Data type	Cardinality	Response codes	Remarks
	ProblemDetails	01	400 Bad Request	It is used to indicate that incorrect parameters were passed to the request. In the returned ProblemDetails structure, the "detail" attribute should convey more information about the error.
	ProblemDetails	01	401 Unauthorized	It is used when the client did not submit credentials. In the returned ProblemDetails structure, the "detail" attribute should convey more information about the error.
	ProblemDetails	1	403 Forbidden	The operation is not allowed given the current status of the resource. More information shall be provided in the "detail" attribute of the "ProblemDetails" structure.
Response message content	ProblemDetails	01	404 Not Found	It is used when a client provided a URI that cannot be mapped to a valid resource URI. In the returned ProblemDetails structure, the "detail" attribute should convey more information about the error.
	ProblemDetails	01	406 Not Acceptable	It is used to indicate that the server cannot provide the any of the content formats supported by the client. In the returned ProblemDetails structure, the "detail" attribute should convey more information about the error.
	ProblemDetails	01	416 Range Not Satisfiable	Shall be returned upon the following error: The byte range passed in the "Range" header did not match any available byte range in the application package file (e.g. "access after end of file"). The response message content may contain a ProblemDetails structure.
	ProblemDetails	01	429 Too Many Requests	It is used when a rate limiter has triggered. In the returned ProblemDetails structure, the "detail" attribute should convey more information about the error.

7.3.7.3.3 PUT

This PUT method uploads the content of application package.

The PUT method is supported on Mm1 only and applicable to resource URI: {apiRoot}/app_pkgm/v1/app_packages/{appPkgId}/package_content.

This method shall comply with the URI query parameters, request and response data structures, and response codes, as specified in tables 7.3.7.3.3-1 and 7.3.7.3.3-2.

Table 7.3.7.3.3-1: URI query parameters of PUT method on this resource

Name	Data type	Cardinality	Remarks
n/a			

Table 7.3.7.3.3-2: Data structures supported by PUT request/response on this resource

Request	Data type	Cardinality		Remarks		
message	n/a			ent shall contain a ZIP file that represents the		
content			application packag			
	Data type	Cardinality	Response	" HTTP header shall be set to "application/zip". Remarks		
	Data type	Caramanty	Codes	Kemarks		
	n/a		202 Accepted	The application package has been accepted for		
				uploading, but the processing has not been		
				completed. It is expected to take some time for		
				processing.		
				The response message content shall be empty.		
	ProblemDetails	01	400 Bad Request	It is used to indicate that incorrect parameters were		
				passed to the request.		
				In the returned ProblemDetails structure, the "detail"		
				attribute should convey more information about the		
				error.		
	ProblemDetails	01	401 Unauthorized	It is used when the client did not submit credentials.		
				In the returned ProblemDetails structure, the "detail"		
				attribute should convey more information about the		
				error.		
	ProblemDetails	1	403 Forbidden	The operation is not allowed given the current status		
				of the resource.		
				More information shall be provided in the "detail"		
				attribute of the "ProblemDetails" structure.		
Response	ProblemDetails	01	404 Not Found	It is used when a client provided a URI that cannot		
message				be mapped to a valid resource URI.		
content				In the returned ProblemDetails structure, the "detail"		
				attribute should convey more information about the		
	Desir la se Dataila	0.4	400 N-4	error.		
	ProblemDetails	01	406 Not Acceptable	It is used to indicate that the server cannot provide the any of the content formats supported by the		
			7.000 10.00	client.		
				In the returned ProblemDetails structure, the "detail" attribute should convey more information about the		
				error.		
	ProblemDetails	1	409 Conflict	The operation cannot be executed currently, due to		
				a conflict with the state of the resource.		
				Typically, this is due to the fact that the onboarding		
				state of the application package resource is not CREATED.		
				The response message content shall contain a		
				ProblemDetails structure, in which the "detail" attribute shall convey more information about the		
				error.		
	ProblemDetails	01	429 Too Many	It is used when a rate limiter has triggered.		
			Requests			
				In the returned ProblemDetails structure, the "detail"		
				attribute should convey more information about the error.		
		1	I	011011		

7.3.7.3.4 DELETE

7.3.7.3.5 PATCH

Not supported.

7.4 Resources of application lifecycle management on Mm1

7.4.1 Resource: application instances

7.4.1.1 Description

This resource represents application instances of data type "AppInstanceInfo" specified in clause 6.2. The consumer can use this resource to request resource allocation for application instance and query the information of resource.

7.4.1.2 Resource definition

The possible resource URIs are:

Resource URI: {apiRoot}/app_lcm/v1/app_instances.

Resource URI variables for this resource are defined in table 7.4.1.2-1.

Table 7.4.1.2-1: Resource URI Variables for the resource

Name	Definition
apiRoot	See clause 7.2

7.4.1.3 Resource methods

7.4.1.3.1 POST

The POST method is used to create an application instance resource, which refers to the procedure of "creating application instance resource operation" described in clause 6.3.

This method shall comply with the URI request and response data structures, and response codes, as specified in tables 7.4.1.3.1-1 and 7.4.1.3.1-2.

Table 7.4.1.3.1-1: URI query parameters of POST method on the resource

Name	Data type	Cardinality	Remarks
n/a			

Table 7.4.1.3.1-2: Data structures supported by POST request/response on this resource

Request	Data type	Cardinality		Remarks
message content	CreateAppInstance Request	1	The POST method resource.	d is used to create an application instance
	Data type	Cardinality	Response codes	Remarks
	ApplnstanceInfo	1	201 Created	An application instance identifier and the related resource has been created successfully.
Response				The response message content shall contain a representation of the created resource.
message content				The HTTP response shall include a "Location" HTTP header that contains the resource URI of the created application instance.
	ProblemDetails	01	400 Bad Request	It is used to indicate that incorrect parameters
				were passed to the request.
				In the returned ProblemDetails structure, the "detail" attribute should convey more information about the error.
	Data type	Cardinality	Response codes	Remarks
	ProblemDetails	01	401 Unauthorized	It is used when the client did not submit credentials.
				In the returned ProblemDetails structure, the "detail" attribute should convey more information about the error.
	ProblemDetails	1	403 Forbidden	The operation is not allowed given the current status of the resource. More information shall be provided in the "detail" attribute of the "ProblemDetails" structure.
Response message	ProblemDetails	01	404 Not Found	It is used when a client provided a URI that cannot be mapped to a valid resource URI.
content				In the returned ProblemDetails structure, the "detail" attribute should convey more information about the error.
	ProblemDetails	01	406 Not Acceptable	It is used to indicate that the server cannot provide any of the content formats supported by the client. In the returned ProblemDetails structure, the "detail" attribute should convey more information about the error.
	ProblemDetails	01	429 Too Many Requests	It is used when a rate limiter has triggered. In the returned ProblemDetails structure, the "detail" attribute should convey more information about the error.

7.4.1.3.2 GET

The GET method retrieves information about the application instances resources. This refers to the procedure of "query application instance information operation" as described in clause 6.3.1.5.

This method shall comply with the URI request and response data structures, and response codes, as specified in tables 7.4.1.3.2-1 and 7.4.1.3.2-2.

Table 7.4.1.3.2-1: URI query parameters of GET method on the resource

Name	Cardinality	Description
filter	01	Attribute-based filtering parameters according to ETSI GS MEC 009 [4]. The API producer shall support receiving filtering parameters as part of the URI query string. All attribute names that appear in the ApplinstanceInfo and in data types referenced
11.6.11		from it shall be supported in attribute-based filtering parameters. See clause 6.19 in ETSI GS MEC 009 [4] for details.
all_fields	01	Include all complex attributes in the response. See clause 6.18 in ETSI GS MEC 009 [4] for details. The API producer shall support this parameter.
fields	01	Complex attributes to be included into the response. See clause 6.18 in ETSI GS MEC 009 [4] for details. The API producer should support this parameter.
exclude_fields	01	Complex attributes to be excluded from the response. See clause 6.18 in [4] for details. The API producer should support this parameter.
exclude_default	01	Indicates to exclude the following complex attributes from the response. See clause 6.18 in ETSI GS MEC 009 [4] for details. The API producer shall support this parameter. The following attributes shall be excluded from the AppInstanceInfo structure in the response message content if this parameter is provided, or none of the parameters "all_fields", "fields", "exclude_fields", "exclude_default" are provided: - vimConnectionInfo;
		instantiate;terminate;operate.

Table 7.4.1.3.2-2: Data structures supported by GET request/response on this resource

Request	Data type	Cardinality		Remarks
message content	n/a	0	The method is to q	query the information of application instances.
	Data type	Cardinality	Response codes	Remarks
	ApplnstanceInfo	0N	200 OK	Information about zero or more application instances was queried successfully.
				The response message content shall contain in an array the representations of zero or more application instances.
	ProblemDetails	01	400 Bad Request	It is used to indicate that incorrect parameters were passed to the request.
				In the returned ProblemDetails structure, the "detail" attribute should convey more information about the error.
	ProblemDetails	01	401 Unauthorized	It is used when the client did not submit credentials.
				In the returned ProblemDetails structure, the "detail" attribute should convey more information about the error.
Response message content	ProblemDetails	1	403 Forbidden	The operation is not allowed given the current status of the resource.
				More information shall be provided in the "detail" attribute of the "ProblemDetails" structure.
	ProblemDetails	01	404 Not Found	It is used when a client provided a URI that cannot be mapped to a valid resource URI.
				In the returned ProblemDetails structure, the "detail" attribute should convey more information about the error.
	ProblemDetails	01	406 Not Acceptable	It is used to indicate that the server cannot provide the any of the content formats supported by the client.
				In the returned ProblemDetails structure, the "detail" attribute should convey more information about the error.
	ProblemDetails	01	429 Too Many Requests	It is used when a rate limiter has triggered.
				In the returned ProblemDetails structure, the "detail" attribute should convey more information about the error.

7.4.1.3.3 PUT

Not supported.

7.4.1.3.4 DELETE

Not supported.

7.4.1.3.5 PATCH

7.4.2 Resource: individual application instance

7.4.2.1 Description

This method is to retrieve information about an individual application instance. The client can use this resource to read the information of, or delete the individual application instance.

7.4.2.2 Resource definition

The possible resource URIs are:

• Resource URI: {apiRoot}/app_lcm/v1/app_instances/{appInstanceId}.

Resource URI Variables for this resource are defined in table 7.4.2.2-1.

Table 7.4.2.2-1: Resource URI Variables for the resource

Name	Definition	
apiRoot	See clause 7.2	
applnstanceld	dentifier of an individual application instance	

7.4.2.3 Resource methods

7.4.2.3.1 POST

Not supported.

7.4.2.3.2 GET

The GET method retrieves the information of an individual application instance via reading an individual application instance resource, which is used by the procedure of "query application instance information operation" as described in clause 6.3.1.5.

This method shall comply with the URI request and response data structures, and response codes, as specified in tables 7.4.2.3.2-1 and 7.4.2.3.2-2.

Table 7.4.2.3.2-1: URI query parameters of GET method on the resource

Name	Data type	Cardinality	Remarks
n/a			

Table 7.4.2.3.2-2: Data structures supported by GET request/response on this resource

Request	Data type	Cardinality		Remarks
message content	n/a	0		
Contone	Data type	Cardinality	Response codes	Remarks
Response message	ApplnstanceInfo	1	200 OK	Information about an individual application instance was read successfully. The response message content shall contain a representation of the read resource.
content	ProblemDetails	01	400 Bad Request	It is used to indicate that incorrect parameters were passed to the request. In the returned ProblemDetails structure, the "detail" attribute should convey more information about the error.

	Data type	Cardinality	Response codes	Remarks
	ProblemDetails	01	401 Unauthorized	It is used when the client did not submit credentials.
				In the returned ProblemDetails structure, the "detail" attribute should convey more information about the error.
	ProblemDetails	1	403 Forbidden	The operation is not allowed given the current status of the resource.
				More information shall be provided in the "detail" attribute of the "ProblemDetails" structure.
Response	ProblemDetails	01	404 Not Found	It is used when a client provided a URI that cannot be mapped to a valid resource URI.
message content				In the returned ProblemDetails structure, the "detail" attribute should convey more information about the error.
	ProblemDetails	01	406 Not Acceptable	It is used to indicate that the server cannot provide the any of the content formats supported by the client.
				In the returned ProblemDetails structure, the "detail" attribute should convey more information about the error.
	ProblemDetails	01	429 Too Many Requests	It is used when a rate limiter has triggered.
				In the returned ProblemDetails structure, the "detail" attribute should convey more information about the error.

7.4.2.3.3 PUT

Not supported.

7.4.2.3.4 DELETE

The DELETE method deletes an individual application instance resource, which refers to the procedure of "delete application instance identifier operation" as described in clause 6.3.1.8.

The method shall comply with the URI request and response data structures, and response codes, as specified in tables 7.4.2.3.4-1 and 7.4.2.3.4-2.

Table 7.4.2.3.4-1: URI query parameters supported by the DELETE method on this resource

Name	Data type	Cardinality	Remarks
n/a			

Table 7.4.2.3.4-2: Data structures supported by the DELETE request/response on this resource

Request	Data type	Cardinality	Remarks			
message content	n/a					
	Data type	Cardinality	Response codes	Remarks		
	n/a		204 No content	The application instance resource and the associated application instance identifier were deleted successfully.		
	ProblemDetails	1	409 Conflict	The response message content shall be empty. The operation cannot be executed currently, due to a conflict with the state of the resource.		
				Typically, this is due to the fact that the application instance resource is in INSTANTIATED state.		
				The response message content shall contain a ProblemDetails structure, in which the "detail" attribute shall convey more information about the error.		
	ProblemDetails	01	400 Bad Request	It is used to indicate that incorrect parameters were passed to the request.		
				In the returned ProblemDetails structure, the "detail" attribute should convey more information about the error.		
Response	ProblemDetails	01	401 Unauthorized	It is used when the client did not submit credentials.		
message content				In the returned ProblemDetails structure, the "detail" attribute should convey more information about the error.		
	ProblemDetails	1	403 Forbidden	The operation is not allowed given the current status of the resource.		
				More information shall be provided in the "detail" attribute of the "ProblemDetails" structure.		
	ProblemDetails	01	404 Not Found	It is used when a client provided a URI that cannot be mapped to a valid resource URI.		
				In the returned ProblemDetails structure, the "detail" attribute should convey more information about the error.		
	ProblemDetails	01	406 Not Acceptable	It is used to indicate that the server cannot provide the any of the content formats supported by the client.		
				In the returned ProblemDetails structure, the "detail" attribute should convey more information about the error.		
	ProblemDetails	01	429 Too Many Requests	It is used when a rate limiter has triggered.		
				In the returned ProblemDetails structure, the "detail" attribute should convey more information about the error.		

7.4.2.3.5 PATCH

7.4.3 Resource: subscriptions

7.4.3.1 Description

This resource represents subscriptions to notifications of related to an application instance. The subscriber can use this resource to subscribe to notifications related to the application instance related changes, such as application instance operational state change or application LCM operation occurrence state change, as well as creation/deletion of MEC application instance identifiers and the associated application instances.

When this resource represents a subscription to notifications regarding application instance operational state changes, it shall follow the data type of "AppInstSubscriptionRequest" as specified in clause 6.2.2.12. The notifications related to this subscription shall follow the data type of "AppInstNotification" as specified in clause 6.2.2.11.

When this resource represents a subscription to the notifications regarding to application instance LCM operation occurrence state change, it shall follow the data type of "AppLcmOpOccSubscriptionRequest" as specified in clause 6.2.2.14. The notifications related to this subscription shall follow the data type of "AppLcmOpOccNotification" as specified in clause 6.2.2.16.

When this resource represents a subscription to the notifications regarding to creation of application instance identifier, it shall follow the data type of "AppInstIdCreationSubscriptionRequest" as specified in clause 6.2.2.25. The notifications related to this subscription shall follow the data type of "AppInstanceIdentifierCreationNotification" as specified in clause 6.2.2.27.

When this resource represents a subscription to the notifications regarding to deletion of application instance identifier, it shall follow the data type of "AppInstIdDeletionSubscriptionRequest" as specified in clause 6.2.2.28. The notifications related to this subscription shall follow the data type of "AppInstanceIdentifierDeletionNotification" as specified in clause 6.2.2.30.

7.4.3.2 Resource definition

The possible resource URIs are:

• Resource URI: {apiRoot}/app_lcm/v1/subscriptions.

Resource URI Variables for this resource are defined in table 7.4.3.2-1.

Table 7.4.3.2-1: Resource URI variables for the resource

Name	Definition
apiRoot	See clause 7.2

7.4.3.3 Resource methods

7.4.3.3.1 POST

The POST method is to subscribe to the notification of application instance related change, which is mapped to the procedure of "subscription operation".

This method shall comply with the URI query parameters, request and response data structures, and response codes, as specified in tables 7.4.3.3.1-1 and 7.4.3.3.1-2.

Table 7.4.3.3.1-1: URI query parameters supported by the POST method on this resource

Name	Data type	Cardinality	Remarks
n/a			

Table 7.4.3.3.1-2: Data structures supported by the POST request/response on this resource

	Data type	Cardinality		Remarks		
Request message content	{SubscriptionRequest}	1	The subscription request message content contains the data type of the specific subscription to application instance state change event that is to be created: • ApplnstSubscriptionRequest • AppLcmOpOccSubscriptionRequest • AppInstIdCreationSubscriptionRequest • AppInstIdDeletionSubscriptionRequest			
	Data type	Cardinality	Response codes	Remarks		
	{SubscriptionInfo}	1	201 Created	Upon success, a response message content representing the created subscription is returned. The response message content shall contain a representation of the created SubscriptionInfo with the appropriate data type: • ApplnstSubscriptionInfo • AppLcmOpOccSubscriptionInfo • ApplnstIdCreationSubscriptionInfo • ApplnstIdDeletionSubscriptionInfo The HTTP response shall include a "Location" HTTP header that contains the resource URI of		
	ProblemDetails	01	400 Bad Request	the created subscription resource. It is used to indicate that incorrect parameters were passed to the request. In the returned ProblemDetails structure, the "detail" attribute should convey more information about the error.		
Response message content	ProblemDetails	01	401 Unauthorized	It is used when the client did not submit credentials. In the returned ProblemDetails structure, the "detail" attribute should convey more information about the error.		
	ProblemDetails	1	403 Forbidden	The operation is not allowed given the current status of the resource. More information shall be provided in the "detail" attribute of the "ProblemDetails" structure.		
	ProblemDetails	01	404 Not Found	It is used when a client provided a URI that cannot be mapped to a valid resource URI. In the returned ProblemDetails structure, the "detail" attribute should convey more information about the error.		
	ProblemDetails	01	406 Not Acceptable	It is used to indicate that the server cannot provide the any of the content formats supported by the client. In the returned ProblemDetails structure, the "detail" attribute should convey more information about the error.		
	ProblemDetails	01	429 Too Many Requests	It is used when a rate limiter has triggered. In the returned ProblemDetails structure, the "detail" attribute should convey more information about the error.		

7.4.3.3.2 GET

The GET method retrieves the information of multiple subscriptions to notifications related to an application instance.

Upon success, the response contains the list of links to the subscriptions that are present for the requestor.

Table 7.4.3.3.2-1: URI query parameters supported by the GET method on this resource

Name	Data type	Cardinality	Remarks
subscriptionType	AppInstanceSubsc	01	Query parameter to filter on a specific subscription type.
	riptionType		

Table 7.4.3.3.2-2: Data structures supported by the GET request/response on this resource

Request	Data type	Cardinality	Remarks	
message content	n/a			
Response message content	Data type	Cardinality	Response codes	Remarks
	AppInstanceSub scriptionLinkList	1	200 OK	Upon success, a response message content containing a list of all subscriptions is returned.
	ProblemDetails	01	400 Bad Request	It is used to indicate that incorrect parameters were passed to the request.
				In the returned ProblemDetails structure, the "detail" attribute should convey more information about the error.
	ProblemDetails	01	401 Unauthorized	It is used when the client did not submit credentials.
				In the returned ProblemDetails structure, the "detail" attribute should convey more information about the error.
	ProblemDetails	1	403 Forbidden	The operation is not allowed given the current status of the resource.
				More information shall be provided in the "detail" attribute of the "ProblemDetails" structure.
	ProblemDetails	01	404 Not Found	It is used when a client provided a URI that cannot be mapped to a valid resource URI.
				In the returned ProblemDetails structure, the "detail" attribute should convey more information about the error.
	ProblemDetails	01	406 Not Acceptable	It is used to indicate that the server cannot provide the any of the content formats supported by the client.
				In the returned ProblemDetails structure, the "detail" attribute should convey more information about the error.
	ProblemDetails	01	429 Too Many Requests	It is used when a rate limiter has triggered.
				In the returned ProblemDetails structure, the "detail" attribute should convey more information about the error.

7.4.3.3.3 PUT

Not supported.

7.4.3.3.4 DELETE

7.4.3.3.5 PATCH

Not supported.

7.4.4 Resource: individual subscription

7.4.4.1 Description

This resource represents an individual subscription to notifications related to an application instance.

7.4.4.2 Resource definition

The possible resource URIs are:

• Resource URI: {apiRoot}/app_lcm/v1/subscriptions/{subscriptionId}.

Resource URI variables for this resource are defined in table 7.4.4.2-1.

Table 7.4.4.2-1: Resource URI variables for the resource

Name	Definition
apiRoot	See clause 7.2.
subscriptionId	Represents an individual subscription to notification related to an application instance.

7.4.4.3 Resource methods

7.4.4.3.1 POST

Not supported.

7.4.4.3.2 GET

The GET method retrieves the individual subscription information by reading an individual subscription resource. This method shall comply with the URI query parameters, request and response data structures, and response codes, as specified in tables 7.4.4.3.2-1 and 7.4.4.3.2-2.

Table 7.4.4.3.2-1: URI query parameters supported by the GET method on this resource

Name	Data type	Cardinality	Remarks
n/a			

Table 7.4.4.3.2-2: Data structures supported by the GET request/response on this resource

Request	Data type	Cardinality		Remarks
message content	n/a			
Content	Data type	Cardinality	Response	Remarks
			codes	
	{SubscriptionInfo	1	200 OK	Upon success, a response message content
	}			containing a representation of the individual subscription resource shall be returned.
				Subscription recourse shall be retained.
				The allowed data types for the SubscriptionInfo are:
				ApplnstSubscriptionInfoAppLcmOpOccSubscriptionInfo
				Application Subscription Info Application Subscription Info
				ApplnstldDeletionSubscriptionInfo
	ProblemDetails	01	400 Bad Request	It is used to indicate that incorrect parameters were
				passed to the request.
				In the returned ProblemDetails structure, the
				"detail" attribute should convey more information
	ProblemDetails	01	401 Unauthorized	about the error. It is used when the client did not submit credentials.
	l robiombotano	0	To F Orland Horizon	in to adda when the district dashin dreading.
				In the returned ProblemDetails structure, the
Response				"detail" attribute should convey more information about the error.
message	ProblemDetails	1	403 Forbidden	The operation is not allowed given the current
content				status of the resource.
				More information shall be provided in the "detail"
				attribute of the ProblemDetails structure.
	ProblemDetails	01	404 Not Found	It is used when a client provided a URI that cannot be mapped to a valid resource URI.
				be mapped to a valid resource ofti.
				In the returned ProblemDetails structure, the
				"detail" attribute should convey more information about the error.
	ProblemDetails	01	406 Not	It is used to indicate that the server cannot provide
			Acceptable	the any of the content formats supported by the
				client.
				In the returned ProblemDetails structure, the
				"detail" attribute should convey more information about the error.
	ProblemDetails	01	429 Too Many	It is used when a rate limiter has triggered.
			Requests	
				In the returned ProblemDetails structure, the "detail" attribute should convey more information
				about the error.

7.4.4.3.3 PUT

Not supported.

7.4.4.3.4 DELETE

The DELETE method is used to delete an individual subscription to notifications related to application instances.

This method shall comply with the URI query parameters, request and response data structures, and response codes, as specified in tables 7.4.4.3.4-1 and 7.4.4.3.4-2.

Table 7.4.4.3.4-1: URI query parameters supported by the DELETE method on this resource

Name	Data type	Cardinality	Remarks
n/a			

Table 7.4.4.3.4-2: Data structures supported by the DELETE request/response on this resource

Request	Data type	Cardinality		Remarks
message content	n/a			
	Data type	Cardinality	Response codes	Remarks
	n/a		204 No Content	The subscription resource was deleted successfully. The response message content shall be empty.
	ProblemDetails	01	401 Unauthorized	It is used when the client did not submit credentials.
				In the returned ProblemDetails structure, the "detail" attribute should convey more information about the error.
Response	ProblemDetails	1	403 Forbidden	The operation is not allowed given the current status of the resource.
message content				More information shall be provided in the "detail" attribute of the ProblemDetails structure.
	ProblemDetails	01	404 Not Found	It is used when a client provided a URI that cannot be mapped to a valid resource URI.
				In the returned ProblemDetails structure, the "detail" attribute should convey more information about the error.
	ProblemDetails	01	429 Too Many Requests	It is used when a rate limiter has triggered.
				In the returned ProblemDetails structure, the "detail" attribute should convey more information about the error.

7.4.4.3.5 PATCH

Not supported.

7.4.5 Resource: notification endpoint

7.4.5.1 Description

This resource represents a notification endpoint, which is mapped to the procedure of "notify application instance operational state change", "notify application LCM operation occurrence state change", or "creation/deletion of MEC application instance identifiers and the associated application instances". The producer can use this resource to send notifications related to application instance management events to a subscribed consumer.

7.4.5.2 Resource definition

The resource of callback URI is provided by the subscriber when subscribing to the notification.

Resource URI variables for this resource are defined in table 7.4.5.2-1.

Table 7.4.5.2-1: Resource URI variables for the resource

Name	Definition
n/a	

7.4.5.3 Resource methods

7.4.5.3.1 POST

The POST method delivers a notification from the application lifecycle management resource to the subscriber.

This method shall follow the provisions specified in tables 7.4.5.3.1-1 and 7.4.5.3.1-2 for URI parameters, request and response data structures, and response codes.

Table 7.4.5.3.1-1: URI query parameters supported by POST method on this resource

Name	Data type	Cardinality	Remarks
n/a			

Table 7.4.5.3.1-2: Data structures supported by POST request/response on this resource

	Data type	Cardinality		Remarks		
	{Notification}	1		event related to an application instance.		
Request				/pes of application state change notification are:		
message			 AppInstNotification 			
content				pOccNotification		
				celdentifierCreationNotification		
				celdentifierDeletionNotification		
	Data type	Cardinality	Response	Remarks		
			codes			
	n/a		204 No Content	The notification was delivered successfully. The		
	D 11 D 11	0.1	40411 41 1	response message content shall be empty.		
	ProblemDetails	01	401 Unauthorized	It is used when the client did not submit credentials.		
				In the returned ProblemDetails structure, the "detail" attribute should convey more information about the error.		
Response	ProblemDetails	1	403 Forbidden	The operation is not allowed given the current status of the resource.		
message content				More information shall be provided in the "detail" attribute of the "ProblemDetails" structure.		
	ProblemDetails	01	404 Not Found	It is used when a client provided a URI that cannot be mapped to a valid resource URI.		
				In the returned ProblemDetails structure, the "detail" attribute should convey more information about the error.		
	ProblemDetails	01	429 Too Many Requests	It is used when a rate limiter has triggered.		
				In the returned ProblemDetails structure, the "detail" attribute should convey more information about the error.		

7.4.5.3.2 GET

Not supported.

7.4.5.3.3 PUT

Not supported.

7.4.5.3.4 DELETE

7.4.5.3.5 PATCH

Not supported.

7.4.6 Resource: instantiate application instance task

7.4.6.1 Description

This resource represents the task of instantiating an application instance. The client can use this resource to instantiate an application instance.

7.4.6.2 Resource definition

The possible resource URIs are:

• Resource URI: {apiRoot}/app_lcm/v1/app_instances/{appInstanceId}/instantiate

Resource URI variables for this resource are defined in table 7.4.6.2-1.

Table 7.4.6.2-1: Resource URI Variables for the resource

Name	Definition
apiRoot	See clause 7.2.
applnstanceld	The identifier of the application instance. See note.
NOTE: This identified	r can be retrieved from the resource referenced by the "Location" HTTP header in the response
to a POST re	equest creating the new application instance resource. It can also be retrieved from the "id"
attribute in th	e response message content.

7.4.6.3 Resource methods

7.4.6.3.1 POST

The POST method is to instantiate the application instance.

This method shall comply with the URI request and response data structures, and response codes, as specified in tables 7.4.6.3.1-1 and 7.4.6.3.1-2.

Table 7.4.6.3.1-1: URI query parameters supported by the POST method on this resource

Name	Data type	Cardinality	Remarks
n/a			

Table 7.4.6.3.1-2: Data structures supported by a POST request/response on this resource

Request	Data type	Cardinality	Remarks		
message	InstantiateAppReq	1	The request message content contains the information necessary to		
content	uest		instantiate an appl		
	Data type	Cardinality	Response codes	Remarks	
	n/a		202 Accepted	The request was accepted for processing, but the processing has not yet been completed.	
				The response message content shall be empty.	
				The HTTP response shall include a "Location" HTTP header that contains the URI of the newly- created "application LCM operation occurrence" resource that corresponds to this application instance instantiation operation.	
	ProblemDetails	01	400 Bad Request	It is used to indicate that incorrect parameters were passed to the request.	
				In the returned ProblemDetails structure, the "detail" attribute should convey more information about the error.	
	ProblemDetails	01	401 Unauthorized	It is used when the client did not submit the appropriate credentials.	
				In the returned ProblemDetails structure, the "detail" attribute should convey more information about the error.	
	ProblemDetails	1	403 Forbidden	The operation is not allowed given the current status of the resource.	
Response message				More information shall be provided in the "detail" attribute of the "ProblemDetails" structure.	
content	ProblemDetails	01	404 Not Found	It is used when a client provided a URI that cannot be mapped to a valid resource URI.	
				In the returned ProblemDetails structure, the "detail" attribute should convey more information about the error.	
	ProblemDetails	01	406 Not Acceptable	It is used to indicate that the server cannot provide the any of the content formats supported by the client.	
				In the returned ProblemDetails structure, the "detail" attribute should convey more information about the error.	
	ProblemDetails	01	409 Conflict	The operation cannot currently be executed due to a conflict with the state of the resource.	
				Typically, this is because the application instance resource is not in NOT_INSTANTIATED state.	
				The response message content shall contain a ProblemDetails structure, in which the "detail" attribute shall convey more information about the error.	
	ProblemDetails	01	429 Too Many Requests	It is used when a rate limiter has triggered.	
				In the returned ProblemDetails structure, the "detail" attribute should convey more information about the error.	

7.4.6.3.2 GET

187

7.4.6.3.3 PUT

Not supported.

7.4.6.3.4 DELETE

Not supported.

7.4.6.3.5 PATCH

Not supported.

7.4.7 Resource: terminate application instance task

7.4.7.1 Description

This resource represents the task of terminating an application instance. The client can use this resource to terminate an application instance.

7.4.7.2 Resource definition

The possible resource URIs are:

• Resource URI: {apiRoot}/app_lcm/v1/app_instances/{appInstanceId}/terminate

Resource URI variables for this resource are defined in table 7.4.7.2-1.

Table 7.4.7.2-1: Resource URI Variables for the resource

Name	Definition
apiRoot	See clause 7.2.
applnstanceld	The identifier of the application instance. See note.
NOTE: This identified	r can be retrieved from the resource referenced by the "Location" HTTP header in the response
to a POST re	equest creating the new application instance resource. It can also be retrieved from the "id"
attribute in th	e response message content.

7.4.7.3 Resource methods

7.4.7.3.1 POST

The POST method is used to terminate an application instance.

This method shall comply with the URI request and response data structures, and response codes, as specified in tables 7.4.7.3.1-1 and 7.4.7.3.1-2.

Once the MEPM has successfully completed the underlying application instance LCM operation occurrence, it shall set the "instantiationState" attribute in the representation of the "individual application instance" resource to the value "NOT_INSTANTIATED".

Table 7.4.7.3.1-1: URI query parameters supported by the POST method on this resource

Name	Data type	Cardinality	Remarks
n/a			

Table 7.4.7.3.1-2: Data structures supported by a POST request/response on this resource

Request	Data type	Cardinality		Remarks
message content	TerminateAppRequest	1	Parameters for the	e termination, as defined in clause 6.2.2.9.
	Data type	Cardinality	Response codes	Remarks
	n/a		202 Accepted	The request was accepted for processing, but the processing has not yet been completed.
				The response message content shall be empty.
				The HTTP response shall include a "Location" HTTP header that contains the URI of the newly-created "application LCM operation occurrence" resource that corresponds to this operation.
	ProblemDetails	01	400 Bad Request	It is used to indicate that incorrect parameters were passed to the request.
				In the returned ProblemDetails structure, the "detail" attribute should convey more information about the error.
	ProblemDetails	01	401 Unauthorized	It is used when the client did not submit the appropriate credentials.
				In the returned ProblemDetails structure, the "detail" attribute should convey more information about the error.
	ProblemDetails	1	403 Forbidden	The operation is not allowed given the current status of the resource.
Response message				More information shall be provided in the "detail" attribute of the "ProblemDetails" structure.
content	ProblemDetails	01	404 Not Found	It is used when a client provided a URI that cannot be mapped to a valid resource URI.
				In the returned ProblemDetails structure, the "detail" attribute should convey more information about the error.
	ProblemDetails	01	406 Not Acceptable	It is used to indicate that the server cannot provide the any of the content formats supported by the client.
				In the returned ProblemDetails structure, the "detail" attribute should convey more information about the error.
	ProblemDetails	01	409 Conflict	The operation cannot be executed currently, due to a conflict with the state of the resource.
				Typically, this is because the application instance resource is in NOT_INSTANTIATED state.
				The response message content shall contain a ProblemDetails structure, in which the "detail" attribute shall convey more information about the error.
	ProblemDetails	01	429 Too Many Requests	It is used when a rate limiter has triggered.
				In the returned ProblemDetails structure, the "detail" attribute should convey more information about the error.

7.4.7.3.2 GET

189

7.4.7.3.3 PUT

Not supported.

7.4.7.3.4 DELETE

Not supported.

7.4.7.3.5 PATCH

Not supported.

7.4.8 Resource: operate application instance task

7.4.8.1 Description

This resource represents the task of changing the operational state of the application instance. The client can use this resource to start or stop an application instance.

7.4.8.2 Resource definition

The possible resource URIs are:

Resource URI: {apiRoot}/app_lcm/v1/app_instances/{appInstanceId}/operate

Resource URI variables for this resource are defined in table 7.4.8.2-1.

Table 7.4.8.2-1: Resource URI Variables for the resource

Name	Definition
apiRoot	See clause 7.2.
appInstanceId	The identifier of the application instance. See note.
NOTE: This identifie	r can be retrieved from the resource referenced by the "Location" HTTP header in the response
to a POST request creating the new application instance resource. It can also be retrieved from the "id"	
attribute in the	ne response message content.

7.4.8.3 Resource methods

7.4.8.3.1 POST

The POST method is used to change the operational state, i.e. start or stop, of the application instance.

This method shall comply with the URI request and response data structures, and response codes, as specified in tables 7.4.8.3.1-1 and 7.4.8.3.1-2.

Table 7.4.8.3.1-1: URI query parameters supported by the POST method on this resource

Name	Data type	Cardinality	Remarks
n/a			

Table 7.4.8.3.1-2: Data structures supported by POST request/response on this resource

Poguest	Data type	Cardinality		Remarks
Request message content	OperateAppRequest	1	change the operat	age content contains the information necessary to ional state of application instance, as described in
	Data type	Cardinality	Response codes	Remarks
	n/a		202 Accepted	The request was accepted for processing, but it is possible that the processing is not yet completed.
				The response message content shall be empty.
				The HTTP response shall include a "Location" HTTP header that contains the URI of the newly-created "application LCM operation occurrence" resource that corresponds to this application instance instantiation operation.
	ProblemDetails	01	400 Bad Request	It is used to indicate that incorrect parameters were passed to the request.
				In the returned ProblemDetails structure, the "detail" attribute should convey more information about the error.
	ProblemDetails	01	401 Unauthorized	It is used when the client did not submit the appropriate credentials.
				In the returned ProblemDetails structure, the "detail" attribute should convey more information about the error.
	ProblemDetails	1	403 Forbidden	The operation is not allowed given the current status of the resource.
Response message				More information shall be provided in the "detail" attribute of the "ProblemDetails" structure.
content	ProblemDetails	01	404 Not Found	It is used when a client provided a URI that cannot be mapped to a valid resource URI.
				In the returned ProblemDetails structure, the "detail" attribute should convey more information about the error.
	ProblemDetails	01	406 Not Acceptable	It is used to indicate that the server cannot provide the any of the content formats supported by the client.
				In the returned ProblemDetails structure, the "detail" attribute should convey more information about the error.
	ProblemDetails	01	409 Conflict	The operation cannot be executed currently, due to a conflict with the state of the resource.
				Typically, this is because the application instance resource is not in INSTANTIATED state.
				The response message content shall contain a ProblemDetails structure, in which the "detail" attribute shall convey more information about the error.
	ProblemDetails	01	429 Too Many Requests	It is used when a rate limiter has triggered. In the returned ProblemDetails structure, the
				"detail" attribute should convey more information about the error.

7.4.8.3.2 GET

Not supported.

7.4.8.3.3 PUT

Not supported.

7.4.8.3.4 DELETE

Not supported.

7.4.8.3.5 PATCH

Not supported.

7.4.9 Resource: application LCM operation occurrences

7.4.9.1 Description

This resource represents application instance LCM operation occurrences. The client can use this resource to query status information about multiple application instance lifecycle management operation occurrences.

7.4.9.2 Resource definition

The possible resource URIs are:

• Resource URI: {apiRoot}/app_lcm/v1/app_lcm_op_occs.

Resource URI variables for this resource are defined in table 7.4.9.2-1.

Table 7.4.9.2-1: Resource URI Variables for the resource

Name	Definition
apiRoot	See clause 7.2

7.4.9.3 Resource methods

7.4.9.3.1 POST

Not supported.

7.4.9.3.2 GET

The GET method retrieves information of operation status about multiple application instance lifecycle management operation occurrences.

This method shall comply with the URI query parameters, request and response data structures, and response codes, as specified in tables 7.4.9.3.2-1 and 7.4.9.3.2-2.

Table 7.4.9.3.2-1: URI query parameters of GET method on the resource

Name	Cardinality	Remarks
filter	01	Attribute-based filtering parameters according to ETSI GS MEC 009 [4]. The API producer shall support receiving filtering parameters as part of the URI query string. All attribute names that appear in the AppLcmOpOcc and in data types referenced from it shall be supported in attribute-based filtering parameters. See clause 6.19 in
all_fields	01	ETSI GS MEC 009 [4] for details. Include all complex attributes in the response. See clause 6.18 in ETSI GS MEC 009 [4] for details. The API producer shall support this parameter.
fields	01	Complex attributes of AppLcmOpOcc to be included into the response. See clause 6.18 in ETSI GS MEC 009 [4] for details. The API producer should support this parameter.
exclude_fields	01	Complex attributes of AppLcmOpOcc to be excluded from the response. See clause 6.18 in ETSI GS MEC 009 [4] for details. The API producer should support this parameter.
exclude_default	01	Indicates to exclude the following complex attributes of AppLcmOpOcc from the response. The following attributes shall be excluded from the AppLcmOpOcc structure in the response message content if this parameter is provided, or none of the parameters "all_fields", "fields", "exclude_fields", "exclude_default" are provided: operationParams; links.

Table 7.4.9.3.2-2: Data structures supported by GET request/response on this resource

Request	Data type	Cardinality		Remarks
message content	n/a			
	Data type	Cardinality	Response codes	Remarks
	AppLcmOpOcc	0N	200 OK	Status information for zero or more application instance lifecycle management operation occurrences was queried successfully.
				The response message content shall contain in an array the status information about zero or more application lifecycle operation occurrences.
	ProblemDetails	01	400 Bad Request	It is used to indicate that incorrect parameters were passed to the request.
Pasnansa				In the returned ProblemDetails structure, the "detail" attribute should convey more information about the error.
Response message content	ProblemDetails	01	401 Unauthorized	It is used when the client did not submit credentials.
				In the returned ProblemDetails structure, the "detail" attribute should convey more information about the error.
	ProblemDetails	1	403 Forbidden	The operation is not allowed given the current status of the resource.
				More information shall be provided in the "detail" attribute of the "ProblemDetails" structure.
	ProblemDetails	01	404 Not Found	It is used when a client provided a URI that cannot be mapped to a valid resource URI.
				In the returned ProblemDetails structure, the "detail" attribute should convey more information about the error.

	Data type	Cardinality	Response codes	Remarks
	ProblemDetails	01	406 Not Acceptable	It is used to indicate that the server cannot provide the any of the content formats supported by the client.
Response message content				In the returned ProblemDetails structure, the "detail" attribute should convey more information about the error.
	ProblemDetails	01	429 Too Many Requests	It is used when a rate limiter has triggered.
				In the returned ProblemDetails structure, the "detail" attribute should convey more information about the error.

7.4.9.3.3 PUT

Not supported.

7.4.9.3.4 DELETE

Not supported.

7.4.9.3.5 PATCH

Not supported.

7.4.10 Resource: individual application LCM operation occurrence

7.4.10.1 Description

This method represents an individual application LCM operation occurrence. The client can use this resource to read status information about an individual application lifecycle management operation occurrence.

7.4.10.2 Resource definition

The possible resource URIs are:

• Resource URI: {apiRoot}/app_lcm/v1/app_lcm_op_occs/{appLcmOpOccId}.

Resource URI Variables for this resource are defined in table 7.4.10.2-1.

Table 7.4.10.2-1: Resource URI Variables for the resource

Name	Definition	
apiRoot	See clause 7.2.	
appLcmOpOccld	Identifies an individual application LCM operation occurrence.	
NOTE: This identifie	er can be retrieved from the resource referenced by the "Location" HTTP header in the response	
to a POST request triggering an application instance LCM operation. It can also be retrieved from the		
"appLcmOp(Occid" attribute in the AppLcmOpOccNotification.	

7.4.10.3 Resource methods

7.4.10.3.1 POST

7.4.10.3.2 GET

The GET method reads the status information of an individual application LCM operation occurrence, which is used by the procedure of "query application lifecycle operation status" as described in clause 6.3.1.6.

The method shall comply with the URI query parameters, request and response data structures, and response codes, as specified in the tables 7.4.10.3.2-1 and 7.4.10.3.2-2.

Table 7.4.10.3.2-1: URI query parameters of GET method on the resource

Name	Data type	Cardinality	Remarks
n/a			

Table 7.4.10.3.2-2: Data structures supported by GET request/response on this resource

Request	Data type	Cardinality		Remarks
message content	n/a	0		
	Data type	Cardinality	Response codes	Remarks
	AppLcmOpOcc	1	200 OK	Information about an application LCM operation occurrence was read successfully.
				The response message content shall contain status information about an application lifecycle management operation occurrence.
	ProblemDetails	01	400 Bad Request	It is used to indicate that incorrect parameters were passed to the request.
				In the returned ProblemDetails structure, the "detail" attribute should convey more information about the error.
	ProblemDetails	01	401 Unauthorized	It is used when the client did not submit credentials.
				In the returned ProblemDetails structure, the "detail" attribute should convey more information about the error.
Response message	ProblemDetails	1	403 Forbidden	The operation is not allowed given the current status of the resource.
content				More information shall be provided in the "detail" attribute of the "ProblemDetails" structure.
	ProblemDetails	01	404 Not Found	It is used when a client provided a URI that cannot be mapped to a valid resource URI.
				In the returned ProblemDetails structure, the "detail" attribute should convey more information about the error.
	ProblemDetails	01	406 Not Acceptable	It is used to indicate that the server cannot provide the any of the content formats supported by the client.
				In the returned ProblemDetails structure, the "detail" attribute should convey more information about the error.
	ProblemDetails	01	429 Too Many Requests	It is used when a rate limiter has triggered.
			roquests	In the returned ProblemDetails structure, the "detail" attribute should convey more information about the error.

7.4.10.3.3 PUT

195

7.4.10.3.4 DELETE

Not supported.

7.4.10.3.5 PATCH

Not supported.

7.4.11 Resource: application LCM operation occurrence cancel task

7.4.11.1 Description

This resource represents the task of cancelling an ongoing application LCM operation. The client can use this resource to intervene in an ongoing application LCM operation.

7.4.11.2 Resource definition

The possible resource URIs are:

Resource URI: {apiRoot}/app_lcm/v1/app_lcm_op_occs/{appLcmOpOccId}/cancel.

Resource URI Variables for this resource are defined in table 7.4.11.2-1.

Table 7.4.11.2-1: Resource URI Variables for the resource

Name	Definition		
apiRoot	See clause 7.2.		
appLcmOpOccId	Identifies an individual application LCM operation occurrence.		
NOTE: This identifier	can be retrieved from the resource referenced by the "Location" HTTP header in the response		
to a POST request triggering an application instance LCM operation. It can also be retrieved from the			
"appLcmOpC	OccId" attribute in the AppLcmOpOccNotification.		

7.4.11.3 Resource methods

7.4.11.3.1 POST

The POST method is used to cancel an ongoing application lifecycle operation whose related "Individual application LCM operation occurrence" resource is in "PROCESSING" state. This method shall comply with the URI request and response data structures, and response codes, as specified in tables 7.4.11.3.1-1 and 7.4.11.3.1-2.

Before returning the "202 Accepted" response, the "isCancelPending" and "cancelMode" attributes in the representation of the parent resource shall be updated according to the provisions in clause 5.4.5.

In case of success of processing the asynchronous request, the "operationState" attribute in the representation of the parent resource shall be changed to "FAILED_TEMP". In addition, the "isCancelPending" and "cancelMode" attributes in the representation of the parent resource according to the provisions in clause 5.4.5 to reflect the new status, and the applicable "result" notification shall be emitted to indicate that the execution of the underlying application LCM operation occurrence has temporarily failed.

Due to race conditions, the processing of the actual operation that is to be cancelled may eventually still succeed, in which case the "operationState" attribute in the representation of the parent resource shall represent the result of that operation, rather than the result of the cancellation.

Table 7.4.11.3.1-1: URI query parameters supported by the POST method on this resource

Name	Data type	Cardinality	Remarks
n/a			

Table 7.4.11.3.1-2: Data structures supported by POST request/response on this resource

Request Data type Cardinality Remarks					
message	CancelMode	1	The request message content contains the information on the		
content				to apply to the ongoing application LCM ribed in clause 5.4.5.	
	Data type	Cardinality	Response	Remarks	
	,		codes		
	ln/a		202 Accepted	The request was accepted for processing, but it is possible that the processing is not yet completed.	
				The response message content shall be empty.	
	ProblemDetails	01	400 Bad Request	It is used to indicate that incorrect parameters were passed to the request.	
				In the returned ProblemDetails structure, the "detail" attribute should convey more information about the error.	
	ProblemDetails	01	401 Unauthorized	It is used when the client did not submit the appropriate credentials.	
				In the returned ProblemDetails structure, the "detail" attribute should convey more information about the error.	
	ProblemDetails	1	403 Forbidden	The operation is not allowed given the current status of the resource.	
Response				More information shall be provided in the "detail" attribute of the "ProblemDetails" structure.	
message content	ProblemDetails	01	404 Not Found	It is used when a client provided a URI that cannot be mapped to a valid resource URI.	
				In the returned ProblemDetails structure, the "detail" attribute should convey more information about the error.	
	ProblemDetails	01	406 Not Acceptable	It is used to indicate that the server cannot provide the any of the content formats supported by the client.	
				In the returned ProblemDetails structure, the "detail" attribute should convey more information about the error.	
	ProblemDetails	01	409 Conflict	The operation cannot be executed currently, due to a conflict with the state of the resource.	
				The response message content shall contain a ProblemDetails structure, in which the "detail" attribute shall convey more information about the error.	
	ProblemDetails	01	429 Too Many Requests	It is used when a rate limiter has triggered.	
			Trequesis	In the returned ProblemDetails structure, the "detail" attribute should convey more information about the error.	

7.4.11.3.2 GET

Not supported.

7.4.11.3.3 PUT

197

7.4.11.3.4 DELETE

Not supported.

7.4.11.3.5 PATCH

Not supported.

7.4.12 Resource: application LCM operation occurrence fail task

7.4.12.1 Description

This resource represents the task of failing an application LCM operation. The client can use this resource to mark an application LCM operation occurrence as "finally failed", i.e. change the state of the related application LCM operation occurrence resource to "FAILED", if it is not assumed that a subsequent retry will succeed. Once the operation is marked as "finally failed", it cannot be retried anymore.

7.4.12.2 Resource definition

The possible resource URIs are:

Resource URI: {apiRoot}/app_lcm/v1/app_lcm_op_occs/{appLcmOpOccId}/fail.

Resource URI Variables for this resource are defined in table 7.4.12.2-1.

Table 7.4.12.2-1: Resource URI Variables for the resource

Name	Definition		
apiRoot	See clause 7.2.		
appLcmOpOccId	Identifies an individual application LCM operation occurrence.		
NOTE: This identifier	can be retrieved from the resource referenced by the "Location" HTTP header in the response		
to a POST request triggering an application instance LCM operation. It can also be retrieved from the			
"appLcmOpC	Occid" attribute in the AppLcmOpOccNotification.		

7.4.12.3 Resource methods

7.4.12.3.1 POST

The POST method marks an application lifecycle management operation occurrence as "finally failed" if that operation occurrence is in "FAILED_TEMP" state. This method shall comply with the URI request and response data structures, and response codes, as specified in tables 7.4.12.3.1-1 and 7.4.12.3.1-2.

In case of success, the "operationState" attribute in the representation of the parent resource shall be changed to "FAILED" and the applicable "result" notification according to clause 5.4.5 shall be emitted to indicate that the execution of the underlying application LCM operation occurrence has finally and un-recoverably failed.

Table 7.4.12.3.1-1: URI query parameters supported by the POST method on this resource

Name	Data type	Cardinality	Remarks
n/a			

Table 7.4.12.3.1-2: Data structures supported by POST request/response on this resource

Request	Data type	Cardinality		Remarks	
message content	n/a		The POST request message content to this resource shall be e		
	Data type	Cardinality	Response codes	Remarks	
	AppLcmOpOcc		200 OK	Shall be returned when the state of the application lifecycle management operation occurrence has been changed successfully. The response shall include a representation of the "Individual application lifecycle management	
				operation occurrence" resource.	
	ProblemDetails	01	400 Bad Request	It is used to indicate that incorrect parameters were passed to the request.	
				In the returned ProblemDetails structure, the "detail" attribute should convey more information about the error.	
	ProblemDetails	01	401 Unauthorized	It is used when the client did not submit the appropriate credentials.	
				In the returned ProblemDetails structure, the "detail" attribute should convey more information about the error.	
	ProblemDetails	1	403 Forbidden	The operation is not allowed given the current status of the resource.	
Response message				More information shall be provided in the "detail" attribute of the "ProblemDetails" structure.	
content	ProblemDetails	01	404 Not Found	It is used when a client provided a URI that cannot be mapped to a valid resource URI.	
				In the returned ProblemDetails structure, the "detail" attribute should convey more information about the error.	
	ProblemDetails	01	406 Not Acceptable	It is used to indicate that the server cannot provide the any of the content formats supported by the client.	
				In the returned ProblemDetails structure, the "detail" attribute should convey more information about the error.	
	ProblemDetails	01	409 Conflict	The operation cannot be executed currently, due to a conflict with the state of the resource.	
				The response message content shall contain a ProblemDetails structure, in which the "detail" attribute shall convey more information about the error.	
	ProblemDetails	01	429 Too Many Requests	It is used when a rate limiter has triggered.	
				In the returned ProblemDetails structure, the "detail" attribute should convey more information about the error.	

7.4.12.3.2 GET

Not supported.

7.4.12.3.3 PUT

7.4.12.3.4 DELETE

Not supported.

7.4.12.3.5 PATCH

Not supported.

7.4.13 Resource: application LCM operation occurrence retry task

7.4.13.1 Description

This resource represents the task of retrying an application LCM operation. The client can use this resource to retry in an application LCM operation that is in a transient failure state.

7.4.13.2 Resource definition

The possible resource URIs are:

Resource URI: {apiRoot}/app_lcm/v1/app_lcm_op_occs/{appLcmOpOccId}/retry.

Resource URI Variables for this resource are defined in table 7.4.13.2-1.

Table 7.4.13.2-1: Resource URI Variables for the resource

Name	Definition		
apiRoot	See clause 7.2.		
appLcmOpOccld	Identifies an individual application LCM operation occurrence.		
NOTE: This identifier can be retrieved from the resource referenced by the "Location" HTTP header in the respon			
to a POST request triggering an application instance LCM operation. It can also be retrieved from the			
"appLcmOpC	Occid" attribute in the AppLcmOpOccNotification.		

7.4.13.3 Resource methods

7.4.13.3.1 POST

The POST method is used to initiate retrying an application lifecycle operation that has experience a temporary failure, i.e. the related "application LCM operation occurrence" is in "FAILED_TEMP" state. This method shall comply with the URI request and response data structures, and response codes, as specified in tables 7.4.13.3.1-1 and 7.4.13.3.1-2.

In case of success of processing the asynchronous request, the "operationState" attribute in the representation of the parent resource shall be changed to "PROCESSING" and the applicable "start" notification according to clause 5.4.5 shall be emitted to indicate that the underlying application LCM operation occurrence proceeds.

Table 7.4.13.3.1-1: URI query parameters supported by the POST method on this resource

Name	Data type	Cardinality	Remarks
n/a			

Table 7.4.13.3.1-2: Data structures supported by POST request/response on this resource

Request	Data type	Cardinality	Remarks		
message content	n/a		·	t message content to this resource shall be empty.	
	Data type	Cardinality	Response codes	Remarks	
	n/a		202 Accepted	The request was accepted for processing, but it is possible that the processing is not yet completed. The response message content shall be empty.	
	ProblemDetails	01	400 Bad Request	It is used to indicate that incorrect parameters were passed to the request. In the returned ProblemDetails structure, the	
				"detail" attribute should convey more information about the error.	
	ProblemDetails	01	401 Unauthorized	It is used when the client did not submit the appropriate credentials.	
				In the returned ProblemDetails structure, the "detail" attribute should convey more information about the error.	
	ProblemDetails	1	403 Forbidden	The operation is not allowed given the current status of the resource.	
Response				More information shall be provided in the "detail" attribute of the "ProblemDetails" structure.	
message content	ProblemDetails	01	404 Not Found	It is used when a client provided a URI that cannot be mapped to a valid resource URI.	
				In the returned ProblemDetails structure, the "detail" attribute should convey more information about the error.	
	ProblemDetails	01	406 Not Acceptable	It is used to indicate that the server cannot provide the any of the content formats supported by the client.	
				In the returned ProblemDetails structure, the "detail" attribute should convey more information about the error.	
	ProblemDetails	01	409 Conflict	The operation cannot be executed currently, due to a conflict with the state of the resource.	
				The response message content shall contain a ProblemDetails structure, in which the "detail" attribute shall convey more information about the error.	
	ProblemDetails	01	429 Too Many Requests	It is used when a rate limiter has triggered. In the returned ProblemDetails structure, the	
				"detail" attribute should convey more information about the error.	

7.4.13.3.2 GET

Not supported.

7.4.13.3.3 PUT

Not supported.

7.4.13.3.4 DELETE

7.4.13.3.5 PATCH

Not supported.

7.5 Resources of granting on Mm3

7.5.1 Resource: grants

7.5.1.1 Description

This resource represents grants. The client can use this resource to obtain permission from the MEO to perform a particular application lifecycle operation.

7.5.1.2 Resource definition

The possible resource URIs are:

• Resource URI: {apiRoot}/granting/v1/grants.

Resource URI variables for this resource are defined in table 7.5.1.2-1.

Table 7.5.1.2-1: Resource URI Variables for the resource

Name	Definition
apiRoot	See clause 7.2.

7.5.1.3 Resource methods

7.5.1.3.1 POST

The POST method requests a grant for a particular application lifecycle operation.

This method shall comply with the URI query parameters, request and response data structures, and response codes, as specified in tables 7.5.1.3.1-1 and 7.5.1.3.1-2.

As the result of successfully processing this request, a new "individual grant" resource shall be created. In the synchronous case which is indicated by responding with "201 Created", that resource shall be created before the 200 OK response is returned. In the asynchronous case which is indicated by responding with "202 Accepted", this resource may be created after the response is returned.

Table 7.5.1.3.1-1: URI query parameters of POST method on the resource

Name	Data type	Cardinality	Remarks
n/a			

Table 7.5.1.3.1-2: Data structures supported by POST request/response on this resource

Request	Data type	Cardinality			
message content	GrantRequest	1	operation.	d is to request a grand for an application lifecycle	
	Data type	Cardinality	Response codes	Remarks	
	Grant	1	201 Created	Shall be returned when the grant was created successfully (synchronous mode).	
				A representation of the created "Individual grant" resource shall be returned in the response message content.	
				The HTTP response shall include a "Location" HTTP header that indicates the URI of the "Individual grant" resource just created.	
	n/a		202 Accepted	Shall be returned when the request was accepted for processing, and it is expected to take some time to create the grant (asynchronous mode).	
				The HTTP response shall include a "Location" HTTP header that indicates the URI of the "Individual grant" resource just created.	
	ProblemDetails	01	400 Bad Request	It is used to indicate that incorrect parameters were passed to the request.	
				In the returned ProblemDetails structure, the "detail" attribute should convey more information about the error.	
Response message content	ProblemDetails	01	401 Unauthorized	It is used when the client did not submit credentials.	
Content				In the returned ProblemDetails structure, the "detail" attribute should convey more information about the error.	
	ProblemDetails	1	403 Forbidden	The operation is not allowed given the current status of the resource.	
				More information shall be provided in the "detail" attribute of the "ProblemDetails" structure.	
	ProblemDetails	01	404 Not Found	It is used when a client provided a URI that cannot be mapped to a valid resource URI.	
				In the returned ProblemDetails structure, the "detail" attribute should convey more information about the error.	
	ProblemDetails	01	406 Not Acceptable	It is used to indicate that the server cannot provide the any of the content formats supported by the client.	
				In the returned ProblemDetails structure, the "detail" attribute should convey more information about the error.	
	ProblemDetails	01	429 Too Many Requests	It is used when a rate limiter has triggered. In the returned ProblemDetails structure, the	
				"detail" attribute should convey more information about the error.	

7.5.1.3.2 GET

This method is not supported.

203

7.5.1.3.3 PUT

Not supported.

7.5.1.3.4 DELETE

Not supported.

7.5.1.3.5 PATCH

Not supported.

7.5.2 Resource: individual grant

7.5.2.1 Description

This resource represents an individual grant. The client can use this resource to read the grant.

It is determined by means outside the scope of the present document, such as configuration or policy, how long an individual grant is available.

7.5.2.2 Resource definition

The possible resource URIs are:

• Resource URI: {apiRoot}/granting/v1/grants/{grantId}.

Resource URI Variables for this resource are defined in table 7.5.2.2-1.

Table 7.5.2.2-1: Resource URI Variables for the resource

Name		Definition			
apiRoot		See clause 7.2.			
grantld		Identifier of the individual grant.			
NOTE:	to a POST re	er can be retrieved from the resource referenced by the "Location" HTTP header in the response equest granting a new application lifecycle operation. It can also be retrieved from the "id" he response message content.			

7.5.2.3 Resource methods

7.5.2.3.1 POST

Not supported.

7.5.2.3.2 GET

The GET method reads a grant.

This method shall comply with the URI query parameters, request and response data structures, and response codes, as specified in the tables 7.5.2.3.2-1 and 7.5.2.3.2-2.

Table 7.5.2.3.2-1: URI query parameters of GET method on the resource

Name	Data type	Cardinality	Remarks
n/a			

Table 7.5.2.3.2-2: Data structures supported by GET request/response on this resource

Request	Data type	Cardinality		Remarks
message content	n/a	0		
	Data type	Cardinality	Response codes	Remarks
	Grant	1	200 OK	Shall be returned when the grant was read successfully. A representation of the "individual grant" resource shall be returned in the response message content.
	n/a		202 Accepted	Shall be returned when the process of creating the grant is ongoing, no grant is available yet. The response message content shall be empty. The HTTP response shall include a "Location" HTTP header that contains the URI of the newly-created resource.
	ProblemDetails	01	400 Bad Request	It is used to indicate that incorrect parameters were passed to the request. In the returned ProblemDetails structure, the "detail" attribute should convey more information about the error.
Response message content	ProblemDetails	01	401 Unauthorized	It is used when the client did not submit credentials. In the returned ProblemDetails structure, the "detail" attribute should convey more information about the error.
	ProblemDetails	1	403 Forbidden	The operation is not allowed given the current status of the resource. More information shall be provided in the "detail" attribute of the "ProblemDetails" structure.
	ProblemDetails	01	404 Not Found	It is used when a client provided a URI that cannot be mapped to a valid resource URI. In the returned ProblemDetails structure, the "detail" attribute should convey more information about the error.
	ProblemDetails	01	406 Not Acceptable	It is used to indicate that the server cannot provide the any of the content formats supported by the client. In the returned ProblemDetails structure, the "detail" attribute should convey more information about the error.
	ProblemDetails	01	429 Too Many Requests	It is used when a rate limiter has triggered. In the returned ProblemDetails structure, the "detail" attribute should convey more information about the error.

7.5.2.3.3 PUT

Not supported.

7.5.2.3.4 DELETE

7.5.2.3.5 PATCH

Not supported.

7.6 Resources of MEPM's application lifecycle management on Mm3

Refer to clause 7.4.

7.7 Resources of MEPM-V's application lifecycle management on Mm3*

7.7.1 Resource: application instances

Refer to clause 7.4.1.

7.7.2 Resource: individual application instance

Refer to clause 7.4.2.

7.7.3 Resource: subscriptions

Refer to clause 7.4.3.

7.7.4 Resource: individual subscription

Refer to clause 7.4.4.

7.7.5 Resource: notification endpoint

Refer to clause 7.4.5.

7.7.6 Resource: configure_platform_for_app task

7.7.6.1 Description

This resource represents the task of providing configuration information in AppD to the MEPM-V, intended to configure the MEP to run an application instance which is instantiated from the AppD. The configuration information includes the traffic rules, DNS rules, the required and optional services, and services produced by the application instance, etc. The client can use this resource to provide to the MEPM-V configuration information for the MEP to run an application instance after the corresponding VNF instance has been instantiated by NFV-MANO.

7.7.6.2 Resource definition

The possible resource URIs are:

Resource URI: {apiRoot}/app_lcm/v1/app_instances/{appInstanceId}/configure_platform_for_app

Resource URI variables for this resource are defined in table 7.7.6.2-1.

Table 7.7.6.2-1: Resource URI Variables for the resource

Name	Definition				
apiRoot	See clause 7.2.				
appInstanceId The identifier of the application instance. See note.					
to a POST re	This identifier can be retrieved from the resource referenced by the "Location" HTTP header in the response to a POST request creating the new application instance resource. It can also be retrieved from the "id" attribute in the response message content.				

7.7.6.3 Resource methods

7.7.6.3.1 POST

The POST method is to provide configuration information in AppD to the MEPM-V, intended to configure the MEP to run the application instance.

This method shall comply with the URI request and response data structures, and response codes, as specified in tables 7.7.6.3.1-1 and 7.7.6.3.1-2.

Table 7.7.6.3.1-1: URI query parameters supported by the POST method on this resource

Name	Data type	Cardinality	Remarks
n/a			

Table 7.7.6.3.1-2: Data structures supported by a POST request/response on this resource

Dogwoot	Data type	Cardinality		Remarks
Request message content	ConfigPlatformFor AppRequest	1	The request message content contains the information necessary to provide configuration information in AppD as described in clause 6.2.2.21.	
	Data type	Cardinality	Response codes	Remarks
	n/a		202 Accepted	The request has been accepted for processing, but the processing has not yet been completed.
				The response message content shall be empty.
				The HTTP response shall include a "Location" HTTP header that contains the URI of the newly-created "application LCM operation occurrence" resource that corresponds to this application instance configure operation.
	ProblemDetails	01	400 Bad Request	It is used to indicate that incorrect parameters were passed to the request.
Response				In the returned ProblemDetails structure, the "detail" attribute should convey more information about the error.
message content	ProblemDetails	01	401 Unauthorized	It is used when the client did not submit the appropriate credentials.
				In the returned ProblemDetails structure, the "detail" attribute should convey more information about the error.
	ProblemDetails	1	403 Forbidden	The operation is not allowed given the current status of the resource.
				Typically, this is because the application instance resource is in NOT_INSTANTIATED state.
				More information shall be provided in the "detail" attribute of the "ProblemDetails" structure.
	ProblemDetails	01	429 Too Many Requests	It is used when a rate limiter has triggered.
				In the returned ProblemDetails structure, the "detail" attribute should convey more information about the error.

7.7.6.3.2 GET

Not supported.

7.7.6.3.3 PUT

Not supported.

7.7.6.3.4 DELETE

Not supported.

7.7.6.3.5 PATCH

Not supported.

7.7.7 Resource: terminate application instance task

Refer to clause 7.4.7.

7.7.8 Resource: operate application instance task

Refer to clause 7.4.8.

7.7.9 Resource: application LCM operation occurrences

Refer to clause 7.4.9.

7.7.10 Resource: individual application LCM operation occurrence

Refer to clause 7.4.10.

7.7.11 Resource: application LCM operation occurrence cancel task

Refer to clause 7.4.11.

7.7.12 Resource: application LCM operation occurrence fail task

Refer to clause 7.4.12.

7.7.13 Resource: application LCM operation occurrence retry task

Refer to clause 7.4.13.

8 API definitions variant for MEC federation

8.1 Introduction

This clause defines the RESTful resources over reference point Mm1 APIs variant for MEC federation, including:

- application package management; and
- application life cycle management.

8.2 Global definitions and resource structure

All resource URIs of APIs shall have the following root:

{apiRoot}/{apiName}/{apiVersion}/

where:

- The "apiRoot" consists of the scheme ("https"), host and optional port, and an optional prefix string. The prefix string may contain a target system identifier as specified below.
- The "apiName" refers to clause 7.2.
- The "apiVersion" refers to clause 7.2.

The "apiRoot", "apiName" and "apiVersion" can be discovered using the service registry.

To include a target system identifier in "apiRoot", the "apiRoot" shall have the following form:

{apiRootPrefix}/fed_target_systems/{targetSystemId}

where:

- The "apiRootPrefix" consists of the scheme ("https"), host and optional port, and an optional prefix string.
- The "targetSystemId" is a string representing the system identifier of the target system in the MEC federation.

If the "apiRoot" extended by target system identifier is not supported by the MEO/MEAO, it shall respond with a "404 Resource not found" error.

If the target system identifier is present and equals to the system identifier of the current MEC system, or if the target system identifier is not present, the MEO/MEAO will process the received operation request locally. Otherwise, it will forward the corresponding operation request to the MEC federator for further processing (e.g. forwarding to an external MEC system in the MEC Federation). Annex D provides detailed examples for these cases.

Annex A (informative): Application package state model

A.1 Introduction

This annex presents the state model of application package. The steps before onboarding an application package is out of scope of this model.

A.2 State model

This clause describes the state model of application package in the MEO. It consists of the onboarding phase and onboarded phase.

Figure A.2-1 shows the state model of application package.

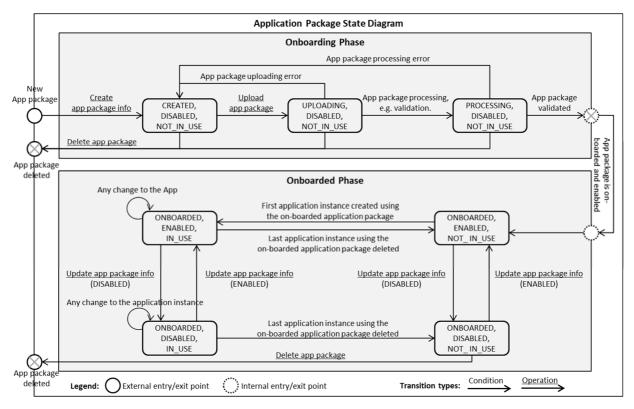


Figure A.2-1: Application package state model

The onboarding state, operational state and usage state are represented by the "onboardingState", "operationalState" and "usageState" attributes respectively in the "AppPkgInfo" information element specified in table 6.2.3.3.2-1.

Annex B (informative): Bibliography

• ETSI GS MEC 003: "Multi-access Edge Computing (MEC); Framework and Reference Architecture".

Annex C (informative): Application updates for security: best practices

C.1 Introduction

This annex presents best practices for application updates due to security reasons, which consist of application package onboarding and application instantiation of a new version, and application instance termination and application package deletion of the associated vulnerable version.

C.2 Application update process details

In this annex, an application update refers to any change to an application package from a previous version to a new version.

Application update message flows include:

- a) Application package onboarding.
- b) Application instantiation.
- c) Application instance termination.
- d) Application package deletion.

For application updates due to security reasons, the vulnerable application package should be transitioned to the DISABLED state in a timely fashion. It is recommended to terminate all application instances from the vulnerable application package expeditiously to minimize risk of attacks. The usage state of the vulnerable version will change from IN_USE to NOT_IN_USE after the last application instance from the vulnerable application package is terminated.

A replacement application package may be onboarded before or after the deletion of the vulnerable application package. To continue service availability, new application instances should be instantiated from the replacement application package.

Security aspects are as follows:

- A new version of the application package is onboarded securely prior to being enabled.
- An application from the new application package is instantiated securely.
- All application instances of the vulnerable version of the application package are terminated securely.
- The application package for the vulnerable version is deleted securely.

There may be cases where it is desired for application packages of different versions to be onboarded and in use at the same time e.g. for backwards compatibility or service availability. When an application package is updated due to security reasons, the vulnerable application package version should be deleted from the system in a timely fashion.

The management of application package updates may be entirely implemented per the direction of the OSS. The MEO need not be aware that a newly onboarded application package is an update for another application package.

Annex D (informative): Supported scenarios by the API for MEC federation

D.1 Introduction

This annex explains with examples the supported scenarios by the API variant for MEC federation that is specified in clause 8 of the present document. In these scenarios both cases are considered where the URI root of the API is either with or without the optional prefix including the target system Id.

D.2 Scenarios on "create resource"

This clause describes the set of scenarios to create resource in an MEO as illustrated in figure D.2-1. It is assumed that the system Id of MEC#1 is systemId1. There are three scenarios in figure D.2-1:

Scenario 1: to create resource without target system id included in the POST request.

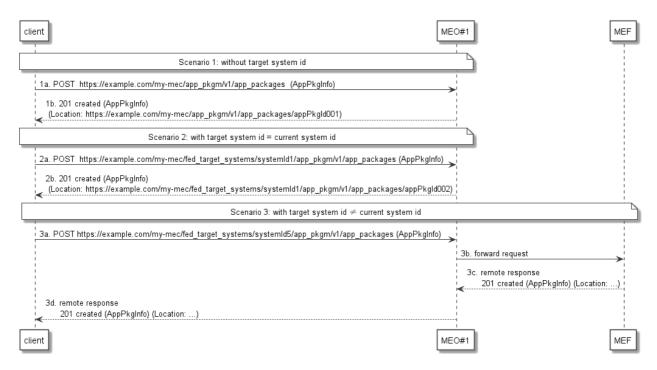
As a result of this operation, appPkgId001 is created under the URI root without the optional prefix including the target system Id (e.g. https://example.com/my-mec/app_pkgm/v1/app_packages/appPkgId001 in figure D.2-1).

Scenario 2: to create resource with target system id included in the POST request, and *target system id = local system id.*

As a result of this operation, appPkgId002 is created under the URI root with the optional prefix including the target system Id (e.g. https://example.com/my-mec/fed_target_systems /systemId1/app_pkgm/v1/app_packages/appPkgId002 in the figure D.2-1).

Scenario 3: to create resource with target system id included in the POST request, and target system $id \neq local$ system id.

In this case MEO forwards the request to MEF for further processing. There is no resource created locally (e.g. MEO#1 in figure D.2-1). When successful, a resource will be created in a remote MEO.



NOTE: The details of steps 3c and 3d are according to clause 7.2 of ETSI GS MEC 040 [20].

Figure D.2-1: Example scenarios on "create resource"

D.3 Scenarios on "query all resources"

This clause describes the set of scenarios to query all resources in an MEO as illustrated in figure D.3-1. It is assumed that the system Id of MEC#1 is systemId1, and there are 2 resources created resulted from scenarios 1 and 2 in figure D.2-1. Three scenarios are covered in figure D.3-1:

Scenario 4: to query all resources without target system id included in the GET request.

As a result of this operation, all local resources are returned (e.g. both *appPkgId001* and *appPkgId002* in figure D.3-1).

Scenario 5: to query all resources with target system id included in the GET request, and target system id = local system id

As a result of this operation, all local resources are returned (e.g. both *appPkgId001* and *appPkgId002* in figure D.3-1).

Scenario 6: to query all resources with target system id included in the GET request, and target system $id \neq local$ system id

In this case MEO forwards the request to MEF for further processing. When successful, all resources in a remote MEO will be returned.

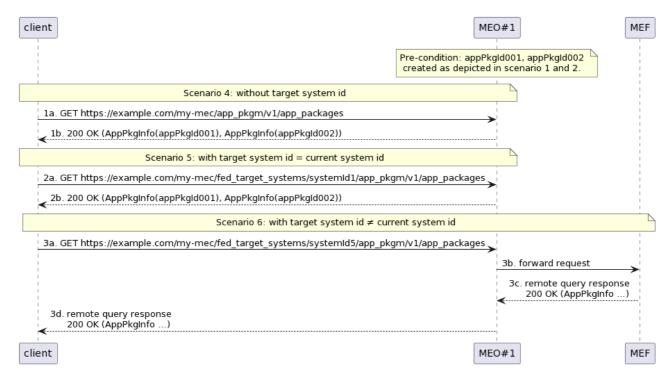


Figure D.3-1: Example scenarios on "query all resources"

D.4 Scenarios on "query individual resource"

This clause describes the set of scenarios to operate on individual resources ("query" as an example in this clause) in an MEO as illustrated in figure D.4-1. It is assumed that the system Id of MEC#1 is systemId1, and there are 2 resources created resulted from scenarios 1 and 2 in figure D.2-1. Two scenarios are depicted in figure D.4-1:

Scenario 7: to query individual resource without target system id included in the GET request.

As a result of this operation, the corresponding local resource is returned (e.g. either *appPkgId001* or *appPkgId002* in figure D.4-1).

Scenario 8: to query individual resource with target system id included in the GET request, and target system id = local system id

As a result of this operation, the corresponding local resource is returned (e.g. either *appPkgId001* or *appPkgId002* in figure D.4-1).

Figure D.4-1 does not show the scenario to query individual resource with target system id ($target\ system\ id \neq local\ system\ id$) included in the GET request, for which the operation is similar to scenario 6, i.e. MEO forwards the request to MEF for further processing.




Figure D.4-1: Example scenarios on "query individual resource"

Annex E (informative): Configuration application instance rules

E.1 Introduction

This annex presents supported scenarios of configuration application rules for a specific application instance in ETSI MEC specifications.

E.2 Scenario 1: Configuration based on the application descriptor

In this scenario, the application provider can provide all the values for the application rules according to the application descriptor definition, including IP address values in traffic rules and/or DNS rules. As part of the application instance instantiation flow as described in clause 5.3.1, application rules can be configured to the MEP according to the application descriptor without the need for further operations after instantiation.

These rules (e.g. traffic rules and DNS rules) can be activated, deactivated through references points such as Mm2 and Mp1 reference point. Such operations targeted towards a specific application instance have no impact on that instance's corresponding application descriptor.

E.3 Scenario 2: Configuration during application instantiation

In this scenario, the application provider cannot provide all the values in application rules according to the application descriptor definition, e.g. IP address values in traffic rules and DNS rules. Then during execution of application instance instantiation flow as described in clause 5.3.1, application rule attributes without values can be configured to the MEP. The configuration flows as described in clause 6.1.2 and clause 6.1.5 in ETSI GS MEC 010-1 [21] can be used to provide the specific values for the attributes of the application rules before they are configured to the MEP.

Templating is a recognised technique for dynamically replacing embedded markers or placeholders in a template file via a template processor, which may simply be a command-line tool for processing template files (e.g. the yq YAML processor https://mikefarah.gitbook.io/yq/). Different computing platforms typically provide their own implementation and required format for the placeholder, where an example is provided in IETF RFC 6570 [i.11] for templating URIs. As an implementation choice, a MEC system could use such techniques to provide specific values for the attributes (as embedded markers) of the application descriptor (e.g. the application rules) before they are configured to the MEP in scenarios when the application provider cannot provide all the values a priori. Such an implementation choice could permit an application provider to use placeholder strings in the application descriptor to indicate to the MEC system that appropriate values are expected to be obtained as part of the instantiation process, e.g. based on the MEC system application instance IP address assignment(s). In this manner, the application provider could still provide application rules in the application descriptor, even if specific values cannot be provided for every attribute at the time of application descriptor creation.

NOTE: The use of templating by a MEC system is an implementation decision and not further specified in the present document.

The application rules (e.g. traffic rules and DNS rules) can be activated, deactivated through references points such as Mm2 and Mp1 reference point. Such operations targeted towards a specific application instance have no impact on that instance's corresponding application descriptor.

E.4 Scenario 3: Configuration after application instantiation

In this scenario, the application provider cannot provide application rules in the application descriptor. During application instance instantiation flows as described in clause 5.3.1, there is no application rules to be configured to the MEP.

How to provide traffic rules and DNS rules is not specified in ETSI MEC ISG specifications. It depends on the implementation.

History

Document history			
V1.1.1	July 2017	Publication	
V2.1.1	November 2019	Publication	
V2.2.1	February 2022	Publication	
V3.1.1	June 2023	Publication	
V3.2.1	February 2024	Publication	