Final draft ETSI EN 319 102-1 V1.1.0 (2016-02)



Electronic Signatures and Infrastructures (ESI);
Procedures for Creation and Validation
of AdES Digital Signatures;

Part 1: Creation and Validation

Reference

DEN/ESI-0019102-1

Keywords

electronic signature, security, trust services

ETSI

650 Route des Lucioles F-06921 Sophia Antipolis Cedex - FRANCE

Tel.: +33 4 92 94 42 00 Fax: +33 4 93 65 47 16

Siret N° 348 623 562 00017 - NAF 742 C Association à but non lucratif enregistrée à la Sous-Préfecture de Grasse (06) N° 7803/88

Important notice

The present document can be downloaded from: http://www.etsi.org/standards-search

The present document may be made available in electronic versions and/or in print. The content of any electronic and/or print versions of the present document shall not be modified without the prior written authorization of ETSI. In case of any existing or perceived difference in contents between such versions and/or in print, the only prevailing document is the print of the Portable Document Format (PDF) version kept on a specific network drive within ETSI Secretariat.

Users of the present document should be aware that the document may be subject to revision or change of status.

Information on the current status of this and other ETSI documents is available at

https://portal.etsi.org/TB/ETSIDeliverableStatus.aspx

If you find errors in the present document, please send your comment to one of the following services: https://portal.etsi.org/People/CommiteeSupportStaff.aspx

Copyright Notification

No part may be reproduced or utilized in any form or by any means, electronic or mechanical, including photocopying and microfilm except as authorized by written permission of ETSI.

The content of the PDF version shall not be modified without the written authorization of ETSI.

The copyright and the foregoing restriction extend to reproduction in all media.

© European Telecommunications Standards Institute 2016.
All rights reserved.

DECT[™], **PLUGTESTS**[™], **UMTS**[™] and the ETSI logo are Trade Marks of ETSI registered for the benefit of its Members. **3GPP**[™] and **LTE**[™] are Trade Marks of ETSI registered for the benefit of its Members and of the 3GPP Organizational Partners.

GSM® and the GSM logo are Trade Marks registered and owned by the GSM Association.

Contents

Intelle	ectual Property Rights	6
Forew	vord	6
Moda	ıl verbs terminology	6
Introd	luction	6
1	Scope	7
2	References	
2.1	Normative references	
2.1	Informative references	
3	Definitions and abbreviations	
3.1	Definitions	
3.2	Abbreviations	11
4	Signature creation	12
4.1	Signature creation model	
4.2	Signature creation information model	
4.2.1	Introduction	
4.2.2	Signature Creation Constraints	14
4.2.3	Signer's document (SD)	
4.2.4	Signer's document representation (SDR)	15
4.2.5	Signature attributes	15
4.2.5.1	- 1 1	
4.2.5.2	- 6 6	
4.2.5.3		
4.2.5.4		
4.2.5.5	71	
4.2.5.6	₹1	
4.2.5.7		
4.2.5.8		
4.2.5.9		
4.2.5.1		
4.2.6 4.2.7	Data to be signed (DTBS)	
4.2.7 4.2.8	Data to be signed (formatted) (DTBSF)	
4.2.8 4.2.9	Signature	
4.2.3 4.2.10		
4.2.10		
4.3	Signature Classes and Creation Processes	
4.3.1	Introduction	
4.3.2	Creation of Basic Signatures	
4.3.2.1		
4.3.2.2		
4.3.2.3	1	
4.3.2.4	*	
4.3.2.4		
4.3.2.4	4.2 Signature attribute and parameters selection	21
4.3.2.4	4.3 Pre-signature presentation	21
4.3.2.4	e	
4.3.2.4	6 6	
4.3.2.4		
4.3.2.4	1	
4.3.3	Creation of a Signature with Time	
4.3.3.1		
4.3.3.2	1	
4.3.3.3	1	
4.3.3.4	4 Process	23

4.3.4	Creation of Signatures with Long-Term Validation Material	24
4.3.4.1	Description	24
4.3.4.2	Inputs	24
4.3.4.3	Outputs	24
4.3.4.4	Process	24
4.3.5	Creation of Signatures providing Long Term Availability and Integrity of Validation Material	25
4.3.5.1	Description	25
4.3.5.2	Inputs	25
4.3.5.3	Outputs	26
4.3.5.4	Process	26
5 S	ignature validation	26
5 s 5.1	Signature validation model	
5.1.1	General requirements	
5.1.1	Selecting validation processes	
5.1.2	Status indication of the signature validation process and signature validation report	
5.1.3	Validation constraints	
5.1.4.1	General requirements	
5.1.4.2	X.509 Validation Constraints	
5.1.4.3	Cryptographic Constraints	
5.1.4.4	Signature Elements Constraints	
5.2	Basic building blocks	
5.2.1	Description	
5.2.2	Format Checking	
5.2.2.1	Description	
5.2.2.2	Inputs	
5.2.2.3	Outputs	
5.2.3	Identification of the signing certificate	
5.2.3.1	Description	
5.2.3.2	Inputs	
5.2.3.3	Outputs	
5.2.3.4	Processing	
5.2.4	Validation context initialization	
5.2.4.1	Description	
5.2.4.2	Inputs	
5.2.4.3	Outputs	
5.2.4.4	Processing	
5.2.5	Revocation freshness checker	
5.2.5.1	Description	40
5.2.5.2	Inputs	40
5.2.5.3	Output	41
5.2.5.4	Processing	41
5.2.6	X.509 certificate validation	41
5.2.6.1	Description	41
5.2.6.2	Inputs	
5.2.6.3	Outputs	
5.2.6.4	Processing	
5.2.7	Cryptographic verification	
5.2.7.1	Description	
5.2.7.2	Inputs	
5.2.7.3	Outputs	
5.2.7.4	Processing	
5.2.8	Signature acceptance validation (SAV)	
5.2.8.1	Description	
5.2.8.2	Inputs	
5.2.8.3	Outputs	
5.2.8.4	Processing	
5.2.8.4.1	1	
5.2.8.4.2		
5.2.9	Signature validation presentation building block	
5.3	Validation process for Basic Signatures	
5.3.1	Description	48

Annex (C (informative): Conformance Checking	
Annex F	3 (informative): Signature Classes and AdES Signatures	71
A.3.7	Long-Term Validation	67
A.3.6	Validation of a Signature with Time	
A.3.5	Basic signature validation	
A.3.4	Example 2: Revoked CA certificate	
A.3.3	Validating a Signature with Time	
A.3.2	Basic signature validation	
A.3.1	Introduction	
	xample 1: Revoked certificate	65
•	ymbols	
	eneral remarks and assumptions	
	A (informative): Validation examples	
5.6.3.4	Processing	
5.6.3.3	Output	
5.6.3.2	Input	
5.6.3.1	Description	
	Material	
5.6.3	Validation Process for Signatures providing Long Term Availability and Integrity of Validation	
5.6.2.4.4	Processing	
5.6.2.4.3	Output	
5.6.2.4.2	Input	
5.6.2.4.1	Description	
5.6.2.4	Past signature validation building block	
5.6.2.3.4	OutputProcessing	
5.6.2.3.2 5.6.2.3.3	Input	
5.6.2.3.1	Description	
5.6.2.3	POE extraction	
5.6.2.2.4	Processing	
5.6.2.2.3	Output	
5.6.2.2.2	Input	
5.6.2.2.1	Description	
5.6.2.2	Validation time sliding process	
5.6.2.1.4	Processing	56
5.6.2.1.3	Output	
5.6.2.1.2	Input	
5.6.2.1.1	Description	
5.6.2.1	Past certificate validation	
5.6.2	Additional building blocks	
5.6.1	Introduction	
5.6	Validation process for Signatures providing Long Term Availability and Integrity of Validation Material	5/
5.5.4 5.6	Processing	52
5.5.3	Outputs	
5.5.2	Inputs	
5.5.1	Description	
5.5	Validation process for Signatures with Time and Signatures with Long-Term Validation Material	
5.4.4	Processing	
5.4.3	Outputs	
5.4.2	Inputs	51
5.4.1	Description	
5.4	Time-stamp validation building block	
5.3.4	Processing	
5.3.2 5.3.3	Inputs Outputs	
F 2 2	T	10

Intellectual Property Rights

IPRs essential or potentially essential to the present document may have been declared to ETSI. The information pertaining to these essential IPRs, if any, is publicly available for **ETSI members and non-members**, and can be found in ETSI SR 000 314: "Intellectual Property Rights (IPRs); Essential, or potentially Essential, IPRs notified to ETSI in respect of ETSI standards", which is available from the ETSI Secretariat. Latest updates are available on the ETSI Web server (https://ipr.etsi.org/).

Pursuant to the ETSI IPR Policy, no investigation, including IPR searches, has been carried out by ETSI. No guarantee can be given as to the existence of other IPRs not referenced in ETSI SR 000 314 (or the updates on the ETSI Web server) which are, or may be, or may become, essential to the present document.

Foreword

This final draft European Standard (EN) has been produced by ETSI Technical Committee Electronic Signatures and Infrastructures (ESI), and is now submitted for the Vote phase of the ETSI standards EN Approval Procedure.

The present document is part 1 of a multi-part deliverable covering Procedures for Creation and Validation of AdES Digital Signatures, as identified below:

Part 1: "Creation and Validation";

Part 2: "Signature Validation Report".

Proposed national transposition dates	
Date of latest announcement of this EN (doa):	3 months after ETSI publication
Date of latest publication of new National Standard or endorsement of this EN (dop/e):	6 months after doa
Date of withdrawal of any conflicting National Standard (dow):	6 months after doa

Modal verbs terminology

In the present document "shall", "shall not", "should", "should not", "may", "need not", "will", "will not", "can" and "cannot" are to be interpreted as described in clause 3.2 of the <u>ETSI Drafting Rules</u> (Verbal forms for the expression of provisions).

"must" and "must not" are NOT allowed in ETSI deliverables except when used in direct citation.

Introduction

The present document aims to meet the general requirements of the international community to provide trust and confidence in electronic transactions, including, amongst other, applicable requirements from Regulation (EU) No 910/2014 [i.15].

1 Scope

The present document specifies procedures for:

- the creation of AdES digital signatures (specified in ETSI EN 319 122-1 [i.2], ETSI EN 319 132-1 [i.4], ETSI EN 319 142-1 [i.6] respectively);
- establishing whether an AdES digital signature is technically valid;

whenever the AdES digital signature is based on public key cryptography and supported by public key certificates. To improve readability of the present document, *AdES digital signatures* are meant when the term *signature* is being used.

NOTE 1: Regulation (EU) No 910/2014 [i.15] defines the terms electronic signature, advanced electronic signature, electronic seals and advanced electronic seal. These signatures and seals are usually created using digital signature technology. The present document aims at supporting the Regulation (EU) No 910/2014 [i.15] for creation and validation of advanced electronic signatures and seals when they are implemented as AdES digital signatures.

The present document introduces general principles, objects and functions relevant when creating or validating signatures based on signature creation and validation constraints and defines general classes of signatures that allow for verifiability over long periods.

The following aspects are considered to be out of scope:

- generation and distribution of Signature Creation Data (keys, etc.), and the selection and use of cryptographic algorithms;
- format, syntax or encoding of data objects involved, specifically format or encoding for documents to be signed or signatures created; and
- the legal interpretation of any signature, especially the legal validity of a signature.

NOTE 2: The signature creation and validation procedures specified in the present document provide several options and possibilities. The selection of these options is driven by a signature creation policy, a signature augmentation policy or a signature validation policy respectively. Note that legal requirements can be provided through specific policies, e.g. in the context of qualified electronic signatures as defined in the Regulation (EU) 910/2014 [i.15].

2 References

2.1 Normative references

References are either specific (identified by date of publication and/or edition number or version number) or non-specific. For specific references, only the cited version applies. For non-specific references, the latest version of the reference document (including any amendments) applies.

Referenced documents which are not found to be publicly available in the expected location might be found at http://docbox.etsi.org/Reference.

NOTE: While any hyperlinks included in this clause were valid at the time of publication, ETSI cannot guarantee their long term validity.

The following referenced documents are necessary for the application of the present document.

- [1] IETF RFC 5280: "Internet X.509 Public Key Infrastructure Certificate and Certificate Revocation List (CRL) Profile".
- [2] ISO/IEC 9594-8:2014: "Information technology -- Open Systems Interconnection -- The Directory -- Part 8: Public-key and attribute certificate frameworks".
- [3] IETF RFC 3161: "Internet X.509 Public Key Infrastructure; Time Stamp Protocol (TSP)".

- 8
- [4] ETSI TS 119 172-1: "Electronic Signatures and Infrastructures (ESI); Signature Policies; Part 1: Building blocks and table of contents for human readable signature policy documents".
- [5] Common PKI Specifications for Interoperable Applications from T7 & Teletrust, Specification Part 9 SigG-Profile, Version 2.0, 20 January 2009.

2.2 Informative references

References are either specific (identified by date of publication and/or edition number or version number) or non-specific. For specific references, only the cited version applies. For non-specific references, the latest version of the reference document (including any amendments) applies.

NOTE: While any hyperlinks included in this clause were valid at the time of publication, ETSI cannot guarantee their long term validity.

The following referenced documents are not necessary for the application of the present document but they assist the user with regard to a particular subject area.

[i.1]	IETF RFC 4158: "Internet X.509 Public Key Infrastructure: Certification Path Building".
[i.2]	ETSI EN 319 122-1: "Electronic Signatures and Infrastructures (ESI); CAdES digital signatures; Part 1: Building blocks and CAdES baseline signatures".
[i.3]	ETSI EN 319 122-2: "Electronic Signatures and Infrastructures (ESI); CAdES digital signatures; Part 2: Extended CAdES signatures".
[i.4]	ETSI EN 319 132-1: "Electronic Signatures and Infrastructures (ESI); XAdES digital signatures; Part 1: Building blocks and XAdES baseline signatures".
[i.5]	ETSI EN 319 132-2: "Electronic Signatures and Infrastructures (ESI); XAdES digital signatures; Part 2: Extended XAdES signatures".
[i.6]	ETSI EN 319 142-1: "Electronic Signatures and Infrastructures (ESI); PAdES digital signatures; Part 1: Building blocks and PAdES baseline signatures".
[i.7]	ETSI EN 319 142-2: "Electronic Signatures and Infrastructures (ESI); PAdES digital signatures; Part 2: Additional PAdES signatures profiles".
[i.8]	IETF RFC 5652: "Cryptographic Message Syntax (CMS)".
[i.9]	IETF RFC 4998: "Evidence Record Syntax (ERS)".
[i.10]	IETF RFC 6283: "Extensible Markup Language Evidence Record Syntax (XMLERS)".
[i.11]	Void.
[i.12]	IETF RFC 6960: "X.509 Internet Public Key Infrastructure Online Certificate Status Protocol - OCSP".
[i.13]	ETSI EN 319 422: "Electronic Signatures and Infrastructures (ESI); Time-stamping protocol and time-stamp token profiles".
[i.14]	ECRYPT II Yearly Report on Algorithms and Keysizes (2010-2011), Revision 1.0, 30. June 2011.
[i.15]	Regulation (EU) No 910/2014 of the European Parliament and of the Council of 23 July 2014 on electronic identification and trust services for electronic transactions in the internal market and repealing Directive 1999/93/EC.
[i.16]	IETF RFC 3852: "Cryptographic Message Syntax (CMS)".

3 Definitions and abbreviations

3.1 Definitions

For the purposes of the present document, the following terms and definitions apply:

attribute authority: authority which assigns privileges by issuing attribute certificates

attribute certificate: data structure, digitally signed by an attribute authority, that binds some attribute values with identification information about its holder

certificate: See public key certificate.

certificate identifier: unambiguous identifier of a certificate

certificate path (chain) validation: process of verifying and confirming that a certificate path (chain) is valid

certificate revocation list: signed list indicating a set of certificates that are no longer considered valid by the certificate issuer

certificate validation: process of verifying and confirming that a certificate is valid

certification authority: authority trusted by one or more users to create and assign certificates

chain model: model for validation of X.509 certificate chains where all CA certificates have to be valid at the time they were used for issuing a certificate and the end-entity certificate was valid when creating the signature

claimed signing time: time of signing claimed by the signer which on its own does not provide independent evidence of the actual signing time

(signature) commitment type: signer-selected indication of the exact implication of a digital signature

(signature) creation constraints: abstract formulation of rules, values, ranges and computation results that are used when creating a digital signature

cryptographic suite: combination of a signature scheme with a padding method and a cryptographic hash function

detached (**digital**) **signature:** detached (digital) signature is a type of digital signature that is kept separate from its signed data

digital signature: data appended to, or a cryptographic transformation (see cryptography) of a data unit that allows a recipient of the data unit to prove the source and integrity of the data unit and protect against forgery e.g. by the recipient

digital signature value: result of the cryptographic transformation of a data unit that allows a recipient of the data unit to prove the source and integrity of the data unit and protect against forgery e.g. by the recipient

driving application: application that uses a signature creation system to create a signature or a signature validation application in order to validate digital signatures

electronic document: any content stored in electronic form, in particular text or sound, visual or audiovisual recording

evidence: information that can be used to resolve a dispute about various aspects of authenticity of archived data objects

evidence record: unit of data, which can be used to prove the existence of an archived data object or an archived data object group at a certain time

NOTE: See IETF RFC 4998 [i.9] and IETF RFC 6283 [i.10].

proof of existence: evidence that proves that an object existed at a specific date/time, which may be a date/time in the past

prospective certificate chain: sequence of n certificates which satisfies the conditions (a) to (c) in IETF RFC 5280 [1] clause 6.1, and the trust anchor is trusted according to the signature validation policy in use

public key certificate: public key of an entity, together with some other information, rendered unforgeable by digital signature with the private key of the certification authority which issued it

shell model: model for validation of X.509 certificate chains where all certificates have to be valid at validation time

signature attribute: signature property

signature augmentation: process of incorporating information into a digital signature aiming to maintain long term availability and integrity of the validation material

NOTE: Augmenting signatures can help to validate the signature beyond many events that limit its validity (for instance, the weakness of used cryptographic algorithms, or expiration of validation data). It is a co-lateral process to the validation of signatures, namely the process by which certain material (e.g. time-stamps, validation data and even archival-related material) is incorporated to the signatures for making them more resilient to change or for enlarging their longevity.

signature augmentation policy: set of rules, applicable to a single digital signature or to a set of interrelated digital signatures, that defines the technical and procedural requirements for their upgrade, in order to meet a particular business need, and under which the digital signatures can be determined to be conformant

signature creation application: application within the signature creation system, complementing the signature creation device, that creates a signed data object

signature creation data: unique data, such as codes or private cryptographic keys, used by the signer to create a digital signature value

signature creation device: configured software or hardware used to implement the signature creation data and to create a digital signature value

signature creation environment: physical, geographical and computational environment of the signature creation system

signature creation policy: set of rules, applicable to a single digital signature or to a set of interrelated digital signatures, that defines the technical and procedural requirements for their creation, in order to meet a particular business need, and under which the digital signatures can be determined to be conformant

signature creation system: overall system, consisting of the signature creation application and the signature creation device, that creates a digital signature

signature invocation: non-trivial interaction between the signer and the SCA or SCDev that is necessary to invoke the start of the signing process

NOTE: It is the 'Wilful Act' of the signer.

signature policy: signature creation policy, a signature augmentation policy, a signature validation policy or any combination thereof

signature scheme: triplet of three algorithms composed of a signature creation algorithm, a signature verification algorithm and a key generation algorithm

signature validation: process of verifying and confirming that a signature is valid

signature validation application: application that implements signature validation

(signature) constraints: abstract formulation of rules, values, ranges and computation results that a digital signature can be validated against

NOTE: Constraints can be defined in a formal signature policy, can be given in configuration parameter files or implied by the behaviour of the SVA.

signature validation policy: set of rules, applicable to a single digital signature or to a set of interrelated digital signatures, that defines the technical and procedural requirements for their validation, in order to meet a particular business need, and under which the digital signatures can be determined to be valid

signature verification: process of checking the cryptographic value of a signature using signature verification data

11

signature verification data: data, such as codes or public cryptographic keys, which are used for the purpose of verifying signature

signed data object: data structure containing the signature value, signature attributes and other information (see clause 4.2.10)

signer: entity being the creator of a digital signature

time-assertion: time-stamp token or evidence record

time-stamp token: data object defined in IETF RFC 3161 [3], representing a time-stamp

trust anchor: entity that is trusted by a relying party and used for validating certificates in certification paths

trust service: electronic service which enhances trust and confidence in electronic transactions

trust service status list: form of a signed list as the basis for presentation of trust service status information

validation: process of verifying and confirming that a certificate or a digital signature is valid

validation data: data that is used to validate a digital signature

verifier: entity that wants to validate or verify a digital signature

3.2 Abbreviations

For the purposes of the present document, the following abbreviations apply:

AC Attribute Certificate
CA Certification Authority

CMS Cryptographic Message Syntax
CRL Certificate Revocation List
DA Driving Application
DTBS Data to be Signed

DTBSF Data To Be Signed (Formatted)
DTBSR Data To Be Signed Representation

ER Evidence Record
ERS Evidence Record Syntax
HTML HyperText Markup Language

LDAP Lightweight Directory Access Protocol

LT Long Term

LTV Long Term Validation

OCSP Online Certificate Status Protocol
ODA Office Document Architecture

OID Object Identifier
PC Personal Computer
PKC Public Key Certificate
PKI Public Key Infrastructure
PKIX Public Key Infrastructure X. 509

POE Proof Of Existence

RSA Rivest, Shamir and Adleman algorithm SAV Signature Acceptance Validation SCA Signature Creation Application SCDev Signature Creation Device SCE Signature Creation Environment SCS Signature Creation System

SD Signer's Document SDO Signed Data Object

SDR Signer's Document Representation
SGML Standard Generalized Markup Language
SVA Signature Validation Application

SVA Signature Validation Appli TSA Time-Stamping Authority TSL Trust-service Status List TSP Trust Service Provider URI Uniform Resource Identifier
XML Extensible Mark-up Language
XSL eXtensible Stylesheet Language

4 Signature creation

4.1 Signature creation model

The objective of signature creation is to generate a signature covering the Signer's Document (SD), the signing certificate or a reference to it, as well as signature attributes supporting the signature and its interpretation and purpose.

The present document uses the functional model of a Signature Creation Environment (SCE) consisting of:

- a signer that wants to create a signature in a document;
- a Driving Application (DA) which represents a user environment (e.g. a business application) that the signer uses to access signing functionality; and
- a Signature Creation System (SCS) which implements the signing functionality.

NOTE: The involvement of a human signer is not always needed; signing can be an automated process implemented in the DA.

Figure 1 illustrates this model. It does not distinguish between hardware or software implementations, and the model does not specify the nature of any inputs/outputs or information transfer paths between the different components (which might take the form of direct I/O devices, hardwired connections or be distributed over communications links). Also, it makes no statement about the distribution of the functions over different platforms. These aspects are implementation issues which are out of scope of the present document.

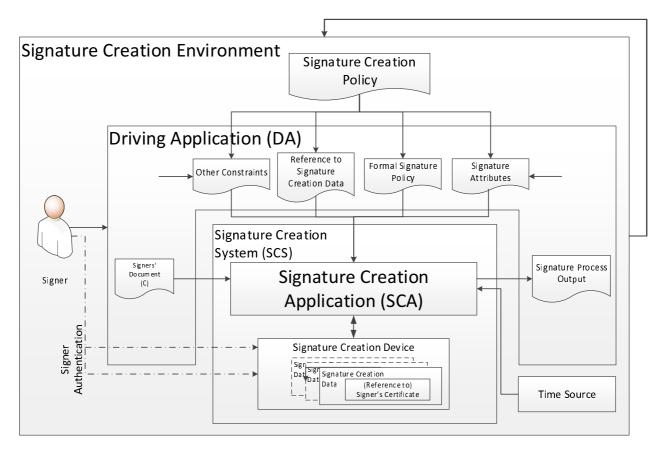


Figure 1: Functional Model of Signature Creation

The Signature Creation System (SCS) contains:

- a Signature Creation Application (SCA); and
- a Signature Creation Device (SCDev).

Clauses 4.2 and 4.3 specify the details of the signing process, which consist of the following steps:

- the SCS receives the document to be signed together with other input from the DA;
- composes this into Data To Be Signed (DTBS);
- formats this into Data To Be Signed (Formatted) (DTBSF);
- produces a signature over the DTBSF;
- formats the result into a Signed Data Object (SDO) conforming to the desired signature format (e.g. CAdES [i.2], XAdES [i.4] and PAdES [i.6]); and
- returns the SDO and a status indication to the DA.

In case of an error, the SCS should return additional information allowing the DA or the signer to properly deal with the error.

The signature creation device (SCDev):

- shall hold the signing certificates (or unambiguous references to them);
- shall hold the corresponding signature creation data;
- shall be able to authenticate the signer; and
- shall create the signature value using the signer's signature creation data.

NOTE: There are varieties of ways to implement the signature creation procedures, such as:

- running as (part of) an application software on a device like a PC with a graphical user interface;
- as a web service;
- a web application;
- a command-line tool;
- an integrated library or a middleware for other applications.

4.2 Signature creation information model

4.2.1 Introduction

Figure 2 outlines the building blocks for creating a signature and illustrates the data flow for the process of the generation of a signature. Clauses 4.2.2 to 4.2.11 specify information objects used in this process.

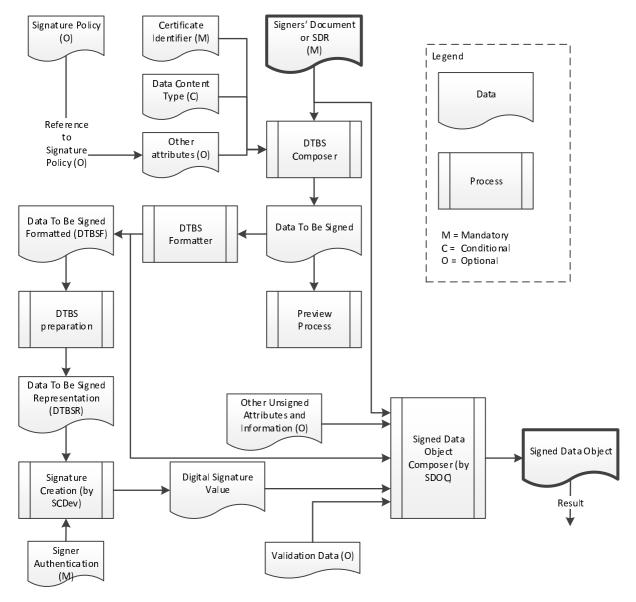


Figure 2: Information Model of Signature Creation

4.2.2 Signature Creation Constraints

The signature creation process shall be controlled by a set of creation constraints. These constraints may be defined:

- using a formal policy specification, e.g. a (machine processable) signature creation policy;
- explicitly in system specific control data: e.g. in conventional configuration-files like property or .ini-files or stored in a registry or database; or
- implicitly by the implementation itself.

Additional constraints may be provided by the DA to the SCA via parameters selected by the application or the signer. These constraints influence the creation process and the creation result, irrespective of where these constraints have been defined.

4.2.3 Signer's document (SD)

The Signer's Document (SD) is the document upon which the signature is generated and to which it is associated. The SD is selected or composed by the signer or by the DA. In some cases, a Signer's Document Representation (SDR) of the SD can be presented to the signature processes instead of the complete SD.

NOTE: The SD potentially has a number of important variants and components that impact the signing process and the status of the signature:

- 1) It can be in revisable format such as a word processor document or a message or file that can be edited, and where its presentation is dependent on the current configuration of the viewing device, and where the signer can potentially be presented a representation of the SD having an appearance different from that presented to the verifier.
- 2) It can be in an unambiguous form (e.g. txt, Postscript, ODA final form, etc.). These formats contain complete presentation rules that guarantee that the signer and verifier can be presented the SD in the same way if the same presentation rules are followed.
- 3) Hidden encoded information can be present (e.g. macros, hidden text, active or calculated components, viruses, etc.). These can be invisible to the signer during the preview and verification processes, and the signer can be unaware of their presence. These represent potential ambiguities in the SD.
- 4) It can be in a form that is not normally presented to the signer or verifier directly, or it can be in a form that is inherently presented to the signer and verifier in different ways (whilst representing the same semantics). Examples of these formats are Electronic Data Interchange formats, Web Pages (HTML), XML, SGML, and computer files.

4.2.4 Signer's document representation (SDR)

The SDR is used in the calculation of the signature as a representation of the SD. The SDR may be provided by the DA to the SCA. Whenever the DA does not provide the SDR, the SCA shall calculate the SDR from the SD by applying the algorithm specified by the signature creation policy in use.

It shall be infeasible to find another SD that is represented by the same SDR.

NOTE: Some signature formats do not incorporate the SD directly into the signature. An SDR is typically built on a cryptographic hash of the SD.

4.2.5 Signature attributes

4.2.5.1 General requirements

Signature attributes shall be pieces of information that support the AdES signature and its interpretation and purpose and which may be covered by the signature together with the SD. The signature attributes shall be either directly provided by the signer or selected through the DA or automatically inserted into the signature by the SCS.

Attributes shall either be signed attributes, i.e. attributes that are covered by the signature, or unsigned attributes, i.e. attributes that are not secured by the signature. Unsigned attributes may also be added to a signature at a later stage. The set of attributes included in a signature is defined by the signature creation policy used or, when augmenting a signature, by the signature augmentation policy (ETSI TS 119 172-1 [4]) used and can also be format specific.

Clauses 4.2.5.2 to 4.2.5.10 specify signature attributes that are commonly used. Examples of this information and its uses are contained in the ETSI AdES signatures specifications ETSI EN 319 122-1 [i.2], ETSI EN 319 132-1 [i.4], ETSI EN 319 142-1 [i.6].

A signature may contain other signature attributes that are application-specific.

NOTE: How attributes are implemented within a signature is format-dependent and format specifications use different terms for this: *property*, *attribute* or *dictionary entries*. "Attribute" has been chosen as the generic term.

4.2.5.2 Signing certificate identifier

This attribute shall be a signed attribute.

This attribute shall contain one reference to the signing certificate.

NOTE 1: This attribute prevents substitution of the referenced certificate with another one with different semantics but the same public key. If the signer holds different certificates related to different signature creation data it indicates the correct signature verification data to the verifier.

16

This attribute may also contain references to some of or all the certificates within the signing certificate path, including one reference to the trust anchor when this is a certificate.

NOTE 2: If so, these references identify a set of certificates that are recommended as the certificate chain used to validate the signing certificate.

For each certificate, the attribute shall contain a digest together with a unique identifier of the algorithm that has been used to calculate that digest. This algorithm shall be a cryptographic hash function.

4.2.5.3 Signature policy identifier

This attribute shall be a signed attribute.

The signature policy identifier attribute may contain a unique identifier for a signature policy. The attribute may also indicate that there is an implied signature policy that the relying party should be aware of.

NOTE 1: See AdES digital signatures specifications for additional requirements.

NOTE 2: This attribute can be present if required by the signing context (e.g. in a specified trading agreement). This identifier indicates to the verifier which is the correct signature policy to be used during the validation process. For instance, a signature policy can be used to clarify the precise role and commitments that the signer intends to assume with respect to the SD.

This attribute shall also contain a digest whose value is computed on the signature policy document, together with an identifier for the algorithm used to calculate that digest, or a transformed version of the signature policy document.

4.2.5.4 Signature policy store

This attribute shall be an unsigned attribute.

This attribute shall hold:

- the signature policy document which is referenced in the signature policy identifier attribute so that it can be used for offline and long-term validation; or
- a URI referencing a local store where this document can be retrieved.

The attribute shall contain an identifier of the syntax used for producing the signature policy document.

4.2.5.5 Data content type

This attribute shall be a signed attribute.

The data content type attribute shall indicate the type of the SD.

NOTE: Additional attributes can specify additional information about the signed document. For instance, when presenting signed data to a human user, having no ambiguity as to the presentation of the signed data object to the relying party can be important. In order for the appropriate representation (e.g. text, sound or video) to be selected by the relying party, information on the content type can be indicated by the signer.

4.2.5.6 Commitment type indication

This attribute shall be a signed attribute.

This attribute shall indicate commitment(s) made by the signer when signing certain documents.

The commitment type indicated shall be expressed in form of either an OID or a URI. It may contain a sequence of qualifiers providing more information about the commitment.

If a signature policy reference is present, and the referenced policy lists a set of allowed commitment types, the content of this attribute shall be selected from the set specified by that policy.

NOTE: If an AdES signature does not contain a recognized commitment type then the semantics of the AdES signature is dependent on the semantics of the document being signed and the context in which it is being used.

4.2.5.7 Counter signatures

This attribute shall be an unsigned attribute.

This attribute shall contain one countersignature of the signature.

NOTE: Countersignatures are signatures that are applied one after the other and are used where the order in which the signatures are applied is important. In these situations, the first signature signs the signed documents. Each additional signature can sign in turn the latest previously generated signature, or all the previously generated signatures together with the signed document.

4.2.5.8 Claimed signing time

This attribute shall be a signed attribute.

This attribute shall contain the time at which the signer claims to having performed the signing process.

NOTE: As is the case with paper-based signatures, the time of the signature can only be a claimed one. Methods like time-stamps will need to be used in case the signature policies require more than claims for the signature time.

4.2.5.9 Claimed signer location

This attribute shall be a signed attribute.

This attribute shall specify an address associated with the signer at a particular geographical (e.g. city) location where the signer claims to having produced the signature.

NOTE: In some transactions, the place where the signer was at the time of signature creation is needed.

4.2.5.10 Signer's attributes

This attribute shall be a signed attribute.

This attribute shall contain attributes or signed assertions that the signer claims or proves to be in possession of when the signature was generated. This shall be done using:

- a signer's claimed attribute;
- an attribute certificate issued by an attribute authority; or
- signed assertions issued by a service provider.

NOTE: While the name of the signer is important, the position of the signer within a company or an organization can be even more important. Some contracts can only be valid if signed by a user in a particular role, e.g. a sales director. In many cases, it is not that important to know who the sales director really is, but being sure that the signer is empowered by his company to be the sales director can be fundamental.

4.2.6 Data to be signed (DTBS)

The data to be signed shall be constructed from the information objects that are to be covered by the signature. These are:

- the SD or the SDR; and
- the signature attributes selected to be signed together with the SD.

The construction of the DTBS may include format-specific pre-processing.

- NOTE 1: A signature is typically made over the SDR and some attributes. When there are no attributes, some signature formats allow using the SDR directly when creating the signature.
- NOTE 2: Examples for optional pre-processing include canonicalization/normalization, XPath filtering or XSL transformation. The result of this step is the information object that is covered by the signature as the result of the signing processes and which is included in the signature calculation and verification.

4.2.7 Data to be signed (formatted) (DTBSF)

The DTBSF shall be created from the DTBS objects by formatting them and placing them in the correct sequence for the signing process.

4.2.8 Data to be signed representation (DTBSR)

The DTBS preparation component shall take the DTBSF and hash it according to the hash algorithm specified in the cryptographic suite. The result of this process is the DTBSR, which is then used to create the signature.

NOTE: In order for the produced hash to be representative of the DTBSF, the hashing function has the property that it is computationally infeasible to find collisions for the expected signature lifetime. Should the hash function become weak in the future, additional security measures, such as applying time-stamp tokens, can be taken.

4.2.9 Signature

The SCDev shall take the DTBSR and apply the signature algorithm specified in the cryptographic suite. The result of this process shall be the signature value.

4.2.10 Signed data object (SDO)

The Signed Data Object Composer shall produce a SDO by taking the signature value calculated and formatting it according to the SDO Type. The SDO shall contain:

- the signature value; and
- the signed attributes.

The SDO may additionally contain the following:

- the SD or SDR; and/or
- additional supportive unsigned attributes.

4.2.11 Validation data

Some classes of AdES signatures incorporate additional data needed for validation. This additional data is called validation data, is the result of a signature augmentation process and shall include:

- Public Key Certificates (PKCs);
- revocation status information for each PKC (Certificate Revocation Lists (CRLs) or certificate status information (OCSP)); and
- time-assertions applied to the signature.

Validation data may also include other additional data necessary or useful for validation like Attributes Certificates (ACs) and revocation status information for ACs.

The validation data may be collected by the signer and/or the verifier.

4.3 Signature Classes and Creation Processes

4.3.1 Introduction

Figure 3 illustrates the structure of a signature common to all classes of signatures defined in this clause. It consists of the signer's document and signed attributes, both of which are input to the calculation of the signature value, the signature value itself as well as any unsigned attributes included into the signature.

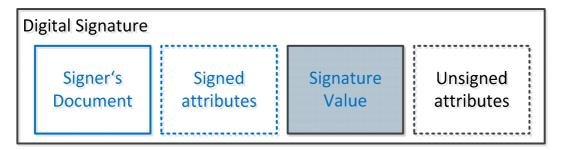


Figure 3: Digital Signature

Figure 4 illustrates the life cycle of a signature. Most signatures created only encounter some of the steps in the life cycle. The steps in the life cycle are defined here as classes of signatures that have common properties as specified below. The process of creating an instance of a signature class based on a signature of another class following that lifecycle is also called **Signature Augmentation** and is governed by a signature augmentation policy.

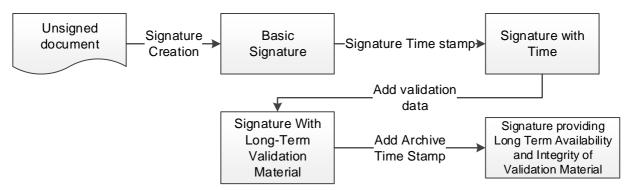


Figure 4: Signature Lifecycle

Each of the signature classes below corresponds to a meaningful combination of attributes added to a signature aiming at improving the ability to validate a signature in the future, when the corresponding certificate or any other material needed for successful validation may have expired, been revoked, or used algorithms are no longer strong enough to be trustworthy.

A **Basic Signature** is a signature that can be validated as long as the corresponding certificates are neither revoked nor expired.

A **Signature with Time** is a signature that proves that the signature already existed at a given point in time.

NOTE 1: It can be used to validate a signature when a certificate has been revoked after the signature has been created.

A **Signature with Long-Term Validation Material** is a signature that provides the long term availability of the validation material by incorporating all the material or references to material required for validating the signature.

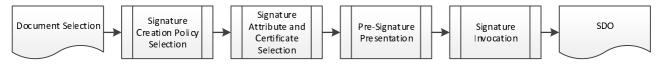
A Signature providing Long Term Availability and Integrity of Validation Material targets long term availability and integrity of the validation material of digital signatures over long term and can help to validate the signature beyond many events that limit its validity (for instance, the weakness of used cryptographic algorithms, or expiration of validation data).

NOTE 2: Signatures can then still be validated when certificates expire or become revoked, and also when the security of applied algorithms becomes questionable or used key sizes are no longer state of the art.

4.3.2 Creation of Basic Signatures

4.3.2.1 Description

Figure 5 shows the steps involved in creation of a Basic Signature. Clauses 4.3.2.4.1 to 4.3.2.4.7 specify these steps.



20

Figure 5: Basic Signature Creation

4.3.2.2 Inputs

Table 1: Inputs to the Basic Signature Creation process

Input		Requirement
Signer's Document or Signer's Document Representation		Mandatory
Signing Certificate		Mandatory
Other Signature Attributes		Optional
Signature Creation Policy		Optional
NOTE: A signature can also contain the time when the signature has been created. It is assumed that the current time is accurately available to the SCA. It is not listed as an input to avoid giving the impression that this time value can be selected at will.		

4.3.2.3 Outputs

The output of the Basic Signature creation process is an SDO that shall contain:

- the signature value;
- a reference to or a copy of the signing certificate as a signed attribute; and
- any optional signed or unsigned attributes (e.g. a signature policy identifier (see clause 4.2.5.3)).

NOTE 1: A Basic Signature is designed to prevent simple substitution and reissuing attacks and to specify the certificate to be used for verifying the signature.

NOTE 2: Additional mandatory attributes can be format specifically defined.

Figure 6 illustrates a Basic Signature.



Figure 6: Basic Signature

4.3.2.4 Processing

4.3.2.4.1 Selection of documents to sign

The Driving Application shall select one or more documents to be signed either automatically or explicitly by the signer through a user interface.

The selection process may specify that only certain parts of a document are to be signed.

NOTE: Legal requirements can mandate explicit signer involvement in selection of document to sign.

When a document is selected for signing, any existing signature on or attached to the document should be validated. If the signature is validated, a warning shall be provided in case validation of an existing signature yields a *TOTAL-FAILED* or *INDETERMINATE* result.

4.3.2.4.2 Signature attribute and parameters selection

The signing certificate identifier attribute (see clause 4.2.5.2) shall be included in the DTBS whenever required by the format and the contents of the signature. Other attributes may be included in the DTBS or as unsigned attributes in the resulting SDO.

NOTE 1: in XAdES signatures, it is possible to sign the signing certificate present within the ds:Keyinfo element. In this case, the signing certificate identifier attribute is not required.

The signing process shall be guided by additional parameters that at least shall determine the format of the SDO (e.g. CAdES, XAdES, PAdES) and the class (e.g. Basic Signature, Signature with Time, etc.) of the signature to create, and when necessary whether a detached, enveloped or enveloping signature shall be created.

Certificate and other attributes and parameters shall be selected by one or a combination of:

- The DA, conveying the attributes as parameters over the interface to the SCA.
- The signer through a user interface offered by the DA or the SCS.
- Local configuration in the SCS. Or
- Other means, such as importing a Signature Policy to the DA or the SCS.

NOTE 2: The signing certificate, possibly the complete certificate path, can most often be obtained from the signer's SCDev.

4.3.2.4.3 Pre-signature presentation

When specific legal or functional requirements require that a document to sign is presented to the signer, the DA shall present the document to sign. In other cases, the DA should enable the signer to inspect the document to sign.

NOTE 1: Presentation of a document to sign is not always convenient. One example is bulk signing of many documents in one operation (e.g. invoices). Another example is signing of medical prescriptions where the user dialogue presents the medication information but not necessarily the final prescription documents (several prescriptions for one patient can be signed following one user consent).

The presented document shall be equal in content to the document that is signed.

NOTE 2: "Equal in content" is used instead of "the same", as the representation that is signed can be another format than the one displayed (e.g. XML).

The DA should enable the signer to inspect attributes selected for the signing process.

The DA may rely upon the SCS for whole or parts of the presentation of a document to sign and of attributes.

When a document to sign is presented, the validation result of any existing signature on or attached to the document should be presented to the signer as per clause 4.3.2.4.1.

The SCA may allow the signer to inspect a document to sign and/or attributes selected for the signing process through a separate user interface, outside of the DA environment.

4.3.2.4.4 Signature invocation

When specific legal or functional requirements require user consent prior to signature invocation, the DA shall:

- a) follow the procedure as per clause 4.3.2.4.3;
- b) inform the signer of the implications of signing; and
- c) get consent from the signer.

The DA may rely upon the SCS for whole or parts of the user dialogue.

Once user consent has been received, the DA shall invoke the signature to the SCS/SCA.

4.3.2.4.5 Signing

The SCDev shall perform the signing operation.

NOTE: See clause 4.3.2.4.6 for additional requirements on user authentication for the activation of the signature creation data.

Before invoking use of the signature creation data, the SCS (SCA or SCDev) should check that the signing certificate is valid (cryptographically correct, within its validity period and not revoked).

When the SCDev returns the signature, the SCA should verify the signature using the public key from the signer's certificate.

4.3.2.4.6 Signer authentication

The use of the signer's signature creation data (the private key) in the SCDev may require the signer to be authenticated towards the SCDev.

Depending on the specific authentication method(s), the user may interact with the user interface to the DA, to the SCA, or the SCDev. More than one authentication mechanism may be used to provide sufficient authentication assurance.

A signer authentication mechanism may be of a form that prevents impersonation attacks even from the DA or the SCA and their environment.

- NOTE 1: The nature of authentication mechanisms are determined by the SCDev used. Standards exist for different interfaces, SCDev types, and authentication mechanisms.
- NOTE 2: In some cases, signer authentication will be mandatory and further requirements on the nature of the authentication mechanisms and interfaces can be imposed.

4.3.2.4.7 SDO composition

Upon return of the signature from the SCDev, the SCA shall compose the SDO according to the required format. Further attributes may be included in the SDO.

A status indication shall be returned to the DA.

The status indication shall have one of two values:

- OK: The signature has been successfully created; in this case, the SDO shall also be returned to the DA;
- FAILED: The SCS was unable to create a signature.

In case of an error, the SCS should return additional information allowing the DA or the signer to properly deal with the error.

4.3.3 Creation of a Signature with Time

4.3.3.1 Description

A Signature with Time is a signature that proves that the signature already existed at a given point in time. The time is provided by a time-stamp token on the signature as an unsigned property added to the Basic Signature as a result of the signature augmentation.

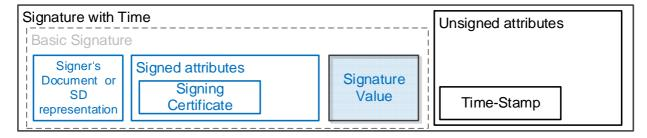


Figure 7: Signature with Time

- NOTE 1: A time-mark provided by a Trusted Service would have similar effect to the time-stamp but in this case no property is added to the signature as it is the responsibility of the TSP to provide evidence of a time mark when required to do so. The management of time marks is outside the scope of the present document.
- NOTE 2: Time-stamp token provides the initial steps towards providing long term validity. The time-stamp tokens need to be created before a certificate has been revoked or expired. If this cannot be achieved, validation of the created signature can fail.
- NOTE 3: The Signature with Time provides independent evidence of the existence of the signature prior to the time-stamp token indication. To reduce the risk of repudiating signature creation, the time-stamp token ideally is as close as possible to the time the signature was created. The signer or a TSP could provide the Signature with Time. If the signer did not provide it or the TSA the signer used is not trusted by the verifier, the verifier can create a Signature with Time on first receipt of a signature.

4.3.3.2 Inputs

Table 2: Inputs to the creation process for Signatures with Time

Input	Requirement
Basic Signature	Mandatory
Signature Augmentation Policy	Optional

4.3.3.3 Outputs

The process for creating a **Signature with Time** shall return the signature provided with an added unsigned attribute containing a time-stamp token on the signature.

4.3.3.4 Process

The signature augmentation process shall:

- 1) Request one or more time-stamp tokens from appropriate TSAs as defined in the signature policy or local configuration. The time-stamp token shall cover the signature value.
- 2) Produce a signature attribute encapsulating the time-stamp token(s) produced in step 1. And
- 3) Add the signature attribute of step 2 as an unsigned attribute to the SDO.

NOTE: When the validation of a signature fails, adding a time-stamp will not always help preserving the signature. The SVA can optionally validate the signature before requesting a time-stamp and in case of *TOTAL-FAILED* abort the process.

4.3.4 Creation of Signatures with Long-Term Validation Material

4.3.4.1 Description

As long as a validation algorithm can assess the validity of a Signature with Time, it can be augmented to a Signature with Long-Term Validation Material by adding unsigned attributes. This augmentation can be done either by the SCA, or by a third party or by a verifier using a SVA.

NOTE 1: A signature validation algorithm can assess the validity of a Signature with Time only as long as the validation data required to validate the signature is still on-line available to the verifiers. In case it is unsure that the validation data required to validate the signature will still be on-line available to the verifiers or that some verifiers cannot access that data, then it is necessary to capture that data inside the signature.

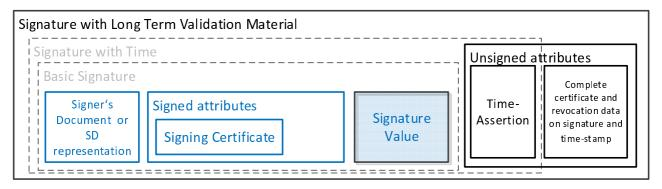


Figure 8: Signature with Long Term Validation Material

NOTE 2: A Signature with Long Term Validation Material includes the validation data that is necessary to verify the signature beyond the end of the validity of the signing certificate, in particular to ascertain the revocation status of all end-entity certificates (signing certificate, time-stamping units certificates, attribute certificates, etc) contained in the signature.

There can be more elements than necessary and can also be fewer elements than necessary if it is expected that recipients have an alternate means of obtaining the missing elements.

4.3.4.2 Inputs

Table 3: Inputs to the creation process for Signatures with Long Term Validation Material

Input	Requirement
Signature with Time	Mandatory
Signature Augmentation Policy	Optional

4.3.4.3 Outputs

The process for creating a Signature with Long Term Validation Material shall return a status indication of the validation of the signature provided together with the created signature with long term validation material.

4.3.4.4 Process

When adding an attribute containing long-term-validation data, the signature augmentation process shall:

- 1) validate the Signature with Time in its current state, using the validation defined in clause 5.5;
- 2) add to the signature all material or/and references to it that has been used during validation and that is not already present in the signature; and
- 3) return the augmented signature with the validation status information and the validation report provided by the SVA.

25

NOTE: Augmentation can be meaningful even for signatures where validation returns a *TOTAL-FAILED* status indication, since it allows ensuring the integrity and long-term availability of the material that can prove that the signature validation failed.

4.3.5 Creation of Signatures providing Long Term Availability and Integrity of Validation Material

4.3.5.1 Description

Before algorithms, keys, and other cryptographic data used at the time a signature was built become weak and the cryptographic functions become vulnerable, or the certificates supporting previous time-assertions expire or are revoked, the signer's document, the signature as well as any attributes contained in a signature with long term validation material should be protected by applying one or more time-assertions. Time-assertions bind data to a particular time establishing evidence that the latter data existed at that time. Such additional time-assertions are added to the signature as unsigned attributes in order to provide long term availability and integrity of validation material and thus are called attributes for long term availability and integrity of validation material. The creation of time-assertions should be repeated in time before the protection provided by a previous time-assertion becomes weak and should make use of stronger algorithms or longer key lengths than have been used in the original signatures or previous time-assertions.

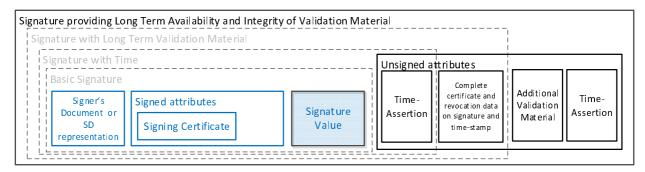


Figure 9: Signature providing Long Term Availability and Integrity of Validation Material

If the process is repeated, several instances of time-assertions may occur with a signature. Figure 10 shows an example of a signature where two time-assertions have been applied.

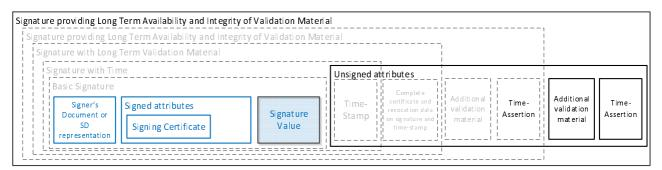


Figure 10: Signature providing Long Term Availability and Integrity of Validation Material after repetition

4.3.5.2 Inputs

Table 4: Inputs to the creation process for Signatures providing Long Term Availability and Integrity of Validation Material

Input	Requirement
Signature with Long Term Validation Material or	Mandatory
Signature providing Long Term Availability and Integrity of Validation Material	
Signature Augmentation Policy	Optional

4.3.5.3 Outputs

The process for creating a **Signature providing Long Term Availability and Integrity of Validation Material** shall, if successful, return the signature provided as input, which has been augmented by an added unsigned attribute for long term availability and integrity of validation material, i.e. a time-stamp token or an evidence record on the signature. Also, additional validation material may have been included as unsigned attributes within the signature.

If the process has not been executed successfully, an error indication shall be returned together with all information available explaining the error.

4.3.5.4 Process

The signature augmentation process shall:

- 1) Validate the signature in its current state, using the validation process defined in clause 5.5.
- 2) If the validation process returns TOTAL-FAILED, return this indication together with all information about the problem as provided by the validation process.
- 3) Add any validation material required for validating the signature that is not already present in the signature. This shall include any validation data of previously added time-assertions.
- 4) Request one or more time-assertions from appropriate TSAs as defined in the signature policy or local configuration. The time-assertion shall cover the signer's document as well as all data objects contained in the signature.
- 5) Produce signature attribute(s) encapsulating the time-assertion(s) produced in step 4. And
- 6) Add the signature attribute(s) as unsigned attribute(s) to the signature.

5 Signature validation

5.1 Signature validation model

5.1.1 General requirements

This clause defines the conceptual model shown in Figure 11 by dividing software with signature validation functions into two parts:

- a signature validation application (SVA); and
- a driving application (DA).

A signature validation application (SVA) receives an AdES digital signature and other input from the driving application (DA).

The SVA shall validate the signature against a signature validation policy, consisting of a set of validation constraints, and shall output a status indication and validation report providing the details of the technical validation of each of the applicable constraints, which can be relevant for the DA in interpreting the results.

Unless the DA requests the SVA to execute a specific validation process, validation always starts with the validation process for Signature providing Long Term Availability and Integrity of Validation Material (see clause 5.6.3). One of the first steps of this process is to call the process for Signatures with Time and Signatures with Long-Term Validation Material (see clause 5.5) which again calls the process for Basic Signatures (see clause 5.3). In effect, the validation follows the signature lifecycle as depicted in Figure 4 and evaluates the status of the signature based on the validation process for the first signature class of that lifecycle (Basic Signature) first. If this leads to a definitive validation conclusion (positive or negative) the validation can be stopped. However, it is possible that this signature class does not offer the information that is required to come to a definitive conclusion. In that case, the validation continues with the validation process for the next augmented signature class (Signature with Time, Signature with Long-Term Validation Material, Signature providing Long Term Availability and Integrity of Validation Material), until either a definitive conclusion is possible or no further validation process for an augmented signature class is available. The validation result of the signature validation process applied last is then the final validation result for the signature (which may remain undetermined for lack of information).

In order to conclude the validation of one of the signature classes, several validation building blocks are applied (signature format, signing certificate validity, cryptographic verification, etc.). The status indication of each single validation building block shall be one of the following values: PASSED, FAILED or INDETERMINATE. The exact meaning of these status indications are defined in the building blocks below.

The status on the full validation of one of the signature classes in the context of a particular signature validation policy shall be:

TOTAL-PASSED: when the cryptographic checks of the signature (including checks of hashes of individual data

objects that have been signed indirectly) succeeded as well as all checks prescribed by the

signature validation policy have been passed.

TOTAL-FAILED: the cryptographic checks of the signature failed (including checks of hashes of individual data

objects that have been signed indirectly), or it is proven that the generation of the signature was after the revocation of the signing certificate, or because the signature is not conformant to one of the base standards to the extent that the cryptographic verification building block is unable

to process it.

INDETERMINATE: the results of the performed checks do not allow to ascertain the signature to be

TOTAL-PASSED or TOTAL-FAILED.

The main status indication can be accompanied by additional information. Detailed requirements are specified in clause 5.1.3.

The output of the SVA is meant to be processed by the DA (e.g. to be presented to the verifier).

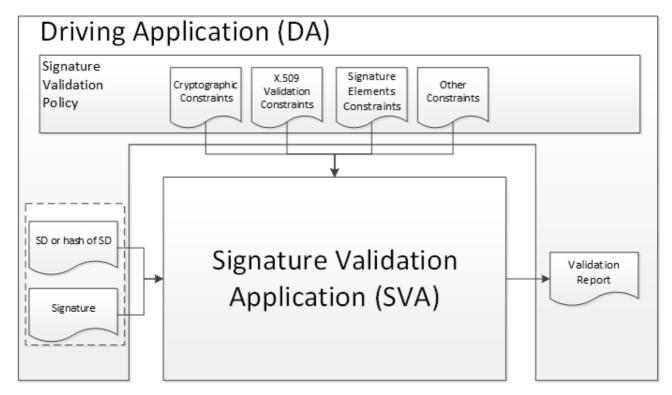


Figure 11: Conceptual Model of Signature Validation

The present document does not stipulate any required behaviour by the DA, especially no processing requirements for any of the returned information, since this is application specific and out of the scope of the present document. However:

• If SVA returns *TOTAL-PASSED* for a certain signature, DA should consider the signature as a technically valid signature according to the validation constraints.

NOTE 1: This does not necessarily mean that the signature is useful for a particular purpose.

- If SVA returns *TOTAL-FAILED*, the DA should not consider the signature as technically valid.
- In case the SVA returns *INDETERMINATE*, if the subindication indicates the result can change when rerunning the algorithm, the DA may retry validation based on additional information or at a later point in time. In all other cases, the acceptance of the signature has to be determined by the DA.

When the status indication is *INDETERMINATE*, the result may change when the DA runs the validation process again at a later point in time. Table 7 lists the subindications for the INDETERMINATE indication and corresponding conditions necessary to allow the validation results to be different when the DA reruns the validation process.

NOTE 2: This assumes that all validation constraints were available to the SVA. There can be cases, where this cannot be done. For example, if the validation constraints state that the claimed signing time of a signature is assumed to be the actual signing time even if there are no proofs of existence for that fact, and the SVA is unable to take this consideration into the decision process, the SVA will return *INDETERMINATE* with an indication for the reason. This will allow the DA to still accept the signature as valid according to the policy in place.

The present document presents the validation process in the form of algorithms, which should be implemented by a signature validation application.

The implementations shall produce results equivalent to the results produced by the algorithms given the same set of input information.

NOTE 3: There are varieties of ways to implement the signature validation procedures, such as:

- running as (part of) an application software on a device like a PC with a graphical user interface;
- as a web service:
- a web application;
- a command-line tool;
- an integrated library or a middleware for other applications.

5.1.2 Selecting validation processes

The clauses below offer several validation processes. Depending on the classes of signatures a SVA is intended to be able to validate, an appropriate validation process needs to be selected:

- When supporting only validation of Basic Signatures, the SVA shall support the **Validation Process for Basic Signatures** (clause 5.3). This process may be selected for signatures where:
 - the time of validation lies within the validity period of the signing certificate and the signing certificate has not been revoked; or
 - the time of validation lies beyond the validity period of the signing certificate when the certification authority provides revocation information for expired certificates.

NOTE: Validation of signatures where involved certificates are expired at validation time, but not revoked, depends on the signature validation policy in use. A policy can e.g. well allow using the Validation Process for Basic Signatures for validating a signature that has been created two days ago, and the involved certificate expired yesterday.

The Validation Process for Basic Signatures may be used irrespective of the class of signature presented: Basic Signatures, Signatures with Time, Signatures with Long Term Validation Material and Signatures providing Long Term Availability and Integrity of Validation Material. Any additional material present in attributes may be ignored.

Certificate and revocation information collected during that validation may be used to create a Signature with Long Term Validation Material. Signature-time-stamps and other time-stamps should only be applied after a successful validation.

- When supporting validation for Signatures with Time and Signatures with Long Term Validation Material, the SVA shall support the Validation Process for Basic Signatures (clause 5.3), and the Validation Process for Signatures with Time and Signatures with Long-Term Validation Material (see clause 5.5). The SVA shall also be able to use the validation data stored within the signature for validation.
- When supporting validation for Signatures providing Long Term Availability and Integrity of Validation Material, the SVA shall support the Validation Process for Basic Signatures (clause 5.3), the Validation Process for Signatures with Time and Signatures with Long-Term Validation Material (see clause 5.5) and the Validation process for Signatures providing Long Term Availability and Integrity of Validation Material (see clause 5.6).

When validating an instance of a signature, the SVA should proceed as follows:

- 1) When the DA:
 - a) requires the SVA to perform the Validation Process for Basic Signatures, the SVA shall go to step 4;
 - b) requires the SVA to perform the Validation Process for Signatures with Time and Signatures with Long-Term Validation Material, the SVA shall go to step 3;
 - c) requires the SVA to perform the Validation process for Signatures providing Long Term Availability and Integrity of Validation Material, the SVA shall go to step 2;
 - d) does not require the SVA to perform a specific validation process, the SVA shall go to step 2.

- 2) If the SVA does not support the Validation process for Signatures providing Long Term Availability and Integrity of Validation Material, the SVA shall go to the next step. Otherwise, it shall perform the Validation process for Signatures providing Long Term Availability and Integrity of Validation Material and it shall go to step 5.
- 3) If the SVA does not support the Validation Process for Signatures with Time and Signatures with Long-Term Validation Material, the SVA shall go to the next step. Otherwise, it shall perform the Validation Process for Signatures with Time and Signatures with Long-Term Validation Material and it shall go to step 5.
- 4) The SVA shall perform the Validation Process for Basic Signatures.
- 5) When the validation status returned by the selected validation process returned the status indication *PASSED*, the SVA shall provide the status indication *TOTAL-PASSED* together with the information as defined in clause 5.1.3 to the DA.
- 6) When the validation status returned by the selected validation process returned the status indication *FAILED*, the SVA shall provide the status indication *TOTAL-FAILED* together with the information as defined in clause 5.1.3 to the DA.
- 7) Otherwise, the SVA shall provide the status indication *INDETERMINATE* together with the information as defined in clause 5.1.3 to the DA.

5.1.3 Status indication of the signature validation process and signature validation report

A SVA shall provide a comprehensive report of the validation, allowing the DA to inspect details of the decisions made during validation and investigate the detailed causes for the status indication provided by the SVA.

This clause specifies minimum requirements for the content of such a report.

The DA shall, when a human user is involved, be able to present the report in a way meaningful to the user.

In all cases, the signature validation process shall output:

- a status indication of the results of the signature validation process. Table 5 lists the possible values of the main status indication and their semantics;
- an indication of the policy or an indication of the set of constraints against which the signature has been validated;
- the date and time for which the validation status was determined together with the validation data used for the determination; and
- the validation process (clauses 5.3, 5.5, 5.6.3) that has been used in validation.
- in addition, the signature validation process should output additional validation report data as specified in Table 5 and Table 6;
- and may output additional data items extracted from the signature.

NOTE 1: The date and time returned is the current time for Basic Signature validation; it can be either the current time or a point in time in the past when validating Signatures with Time, Signatures with Long-Term Validation Material or Signatures providing Long Term Availability and Integrity of Validation Material.

Indications returned by SVAs shall conform to the following rules:

- When the validation process selected as in clause 5.1.2 returns *PASSED*, the overall result of the validation shall be *TOTAL-PASSED*.
- When the validation process selected as in clause 5.1.2 returns *FAILED*, the overall result of the validation shall be *TOTAL-FAILED*.
- When the validation process selected as in clause 5.1.2 returns *INDETERMINATE*, the overall result of the validation shall be *INDETERMINATE*.

• When the result is *TOTAL-PASSED* or *TOTAL-FAILED*:

- a) Any execution of a SVA with the same inputs shall return *TOTAL-PASSED* or *TOTAL-FAILED*, respectively.
- b) Any execution of a SVA with the same inputs and additional validation data (e.g. more certificates) shall return the same result as it has returned in *a*) (i.e. *TOTAL-PASSED* or *TOTAL-FAILED*).

• When the result is *INDETERMINATE*:

- a) Any execution of a SVA with the same inputs shall return INDETERMINATE.
- b) Any execution of a SVA with the same inputs and additional validation data shall return *TOTAL-PASSED*, *TOTAL-FAILED* or *INDETERMINATE*.

In the case of an *INDETERMINATE* validation result, an SVA shall provide secondary status information able to identify the first error encountered and may provide additional status information for further constraints that have been checked.

- NOTE 2: The date/time at which the SVA is executed is an implicit input to the validation process. Running the SVA at a later point in time can give different results in case additional data becomes available (e.g. new certificate status information).
- NOTE 3: The term "same inputs" includes the signature validation policy or set of validation constraints to be used. Different validation constraints in general result in different validation results. Also, if the SVA fetches validation information from e.g. a CA, this is considered as input to the validation.

Table 5: Status indications of the signature validation process

Reported Validation Information		Semantics
Status indication		
	data	
TOTAL-PASSED	The validation process shall output the validated certificate chain, including the signing certificate, used in the validation process. In addition, the validation process may provide the result of the validation for each of the validation constraints. The validation process should provide the DA access to the signed attributes present in the signature, the identity of the signer and the signing certificate chain.	The signature validation process results into TOTAL-PASSED based on the following considerations: • the cryptographic checks of the signature succeeded (including checks of hashes of individual data objects that have been signed indirectly); • any constraints applicable to the signer's identity certification have been positively validated (i.e. the signing certificate consequently has been found trustworthy); and • the signature has been positively validated against the validation constraints and hence is considered conformant to these constraints.
TOTAL-FAILED	The validation process shall output additional information to explain the TOTAL-FAILED indication for each of the validation constraints that have been taken into account and for which a negative result occurred.	The signature validation process results into TOTAL-FAILED because the format-check failed, cryptographic checks of the signature failed (including checks of hashes of individual data objects that have been signed indirectly) or it has been proven that the generation of the signature took place after the revocation of the signing certificate.

Reported Validation Information		Semantics	
Status indication			
	data		
INDETERMINATE	The validation process shall output additional information to explain the INDETERMINATE indication and to help the verifier to identify what data is missing to complete the validation process. In particular, it shall provide validation result indications for those validation constraints that have been taken into account and for which an indeterminate result occurred.	The available information is insufficient to ascertain the signature to be TOTAL-PASSED or TOTAL-FAILED.	

The validation report data associated to the *TOTAL-FAILED* and *INDETERMINATE* indications status resulting from the validation of an AdES signature should be structured as in Table 6 by listing the main and sub codes to be returned by the validation process.

NOTE 4: When an implementation follows the combinations of validation status indications and sub-indications as defined in table 6, it is considered important to provide the information listed in the column "associated validation report data" and thus this has been made mandatory. To allow for a transition period towards providing that level of validation report, the combinations of validation status indications and sub-indications itself have been chosen to be recommended only.

Table 6: Validation Report Structure and Semantics

Reported Validation Information			Semantics
Main indication	Main indication Sub indication Associated Validation report dat		Semantics
TOTAL-FAILED	FORMAT_FAILURE	The validation process shall provide any information available why parsing of the signature failed.	The signature is not conformant to one of the base standards to the extent that the cryptographic verification building block is unable to process it.
	HASH_FAILURE	The validation process shall provide: An identifier (s) (e.g. an URI or OID) uniquely identifying the element within the signed data object (such as the signature attributes, or the SD) that caused the failure.	The signature validation process results into TOTAL-FAILED because at least one hash of a signed data object(s) that has been included in the signing process does not match the corresponding hash value in the signature.
	SIG_CRYPTO_FAILURE	The validation process shall output: The signing certificate used in the validation process.	The signature validation process results into <i>TOTAL-FAILED</i> because the signature value in the signature could not be verified using the signer's public key in the signing certificate.
	REVOKED	The validation process shall provide the following: The certificate chain used in the validation process. The time and, if available, the reason of revocation of the signing certificate.	The signature validation process results into TOTAL-FAILED because: the signing certificate has been revoked; and there is PoE available that the signature has been created after the revocation time.

	Reported Validation	n Information	Computing
Main indication	Sub indication	Associated Validation report data	Semantics
INDETERMINAT	SIG_CONSTRAINTS_ FAILURE	The validation process shall provide: The set of constraints that have not been met by the signature.	The signature validation process results into <i>INDETERMINATE</i> because one or more attributes of the signature do not match the validation constraints.
	CHAIN_CONSTRAINTS_ FAILURE	The validation process shall output: The certificate chain used in the validation process. The set of constraints that have not been met by the chain.	The signature validation process results into INDETERMINATE because the certificate chain used in the validation process does not match the validation constraints related to the certificate.
	CERTIFICATE_CHAIN_ GENERAL_FAILURE	The process shall output: Additional information regarding the reason.	The signature validation process results into INDETERMINATE because the set of certificates available for chain validation produced an error for an unspecified reason.
	CRYPTO_CONSTRAINT S_FAILURE	The process shall output: Identification of the material (signature, certificate) that is produced using an algorithm or key size below the required cryptographic security level. If known, the time up to which the algorithm or key size were considered secure.	The signature validation process results into INDETERMINATE because at least one of the algorithms that have been used in material (e.g. the signature value, a certificate) involved in validating the signature, or the size of a key used with such an algorithm, is below the required cryptographic security level, and: • this material was produced after the time up to which this algorithm/key was considered secure (if such a time is known); and • the material is not protected by a sufficiently strong time-stamp applied before the time up to which the algorithm/key was considered secure (if such a time is known).
	EXPIRED	The process shall output: The validated certificate chain.	The signature validation process results into INDETERMINATE because there is proof that the signature has been created after the expiration date (notAfter) of the signing certificate.
	NOT_YET_VALID	-	The signature validation process results into INDETERMINATE because the signing time lies before the issuance date (notBefore) of the signing certificate.

	Reported Validation		Semantics
Main indication	Sub indication	Associated Validation report data	
	POLICY_PROCESSING_ ERROR	The validation process shall provide additional information on the problem.	The signature validation process results into <i>INDETERMINATE</i> because a given formal policy file could not be processed for any reason (e.g. not accessible, not parseable, digest mismatch, etc.)
	SIGNATURE_POLICY_N OT_AVAILABLE	-	The signature validation process results into INDETERMINATE because the electronic document containing the details of the policy is not available.
	TIMESTAMP_ORDER_ FAILURE	The validation process shall output the list of time-stamps that do no respect the ordering constraints.	The signature validation process results into <i>INDETERMINATE</i> because some constraints on the order of signature time-stamps and/or signed data object(s) time-stamps are not respected.
	NO_SIGNING_CERTIFIC ATE_FOUND	-	The signature validation process results into <i>INDETERMINATE</i> because the signing certificate cannot be identified.
	NO_CERTIFICATE_CHAI N_FOUND	-	The signature validation process results into INDETERMINATE because no certificate chain has been found for the identified signing certificate.
	REVOKED_NO_POE	The validation process shall provide the following: The certificate chain used in the validation process. The time and the reason of revocation of the signing certificate.	The signature validation process results into INDETERMINATE because the signing certificate was revoked at the validation date/time. However, the Signature Validation Algorithm cannot ascertain that the signing time lies before or after the revocation time.
	REVOKED_CA_NO_POE	The validation process shall provide the following: The certificate chain which includes the revoked CA certificate. The time and the reason of revocation of the certificate.	The signature validation process results into INDETERMINATE because at least one certificate chain was found but an intermediate CA certificate is revoked.
	OUT_OF_BOUNDS_NO_ POE	-	The signature validation process results into INDETERMINATE because the signing certificate is expired or not yet valid at the validation date/time and the Signature Validation Algorithm cannot ascertain that the signing time lies within the validity interval of the signing certificate.
	CRYPTO_CONSTRAINT S_FAILURE_NO_POE	The process shall output: Identification of the material (signature, certificate) that is produced using an algorithm or key size below the required cryptographic security level. If known, the time up to which the algorithm or key size were consider secure.	The signature validation process results into INDETERMINATE because at least one of the algorithms that have been used in objects (e.g. the signature value, a certificate, etc.) involved in validating the signature, or the size of a key used with such an algorithm, is below the required cryptographic security level, and there is no proof that this material was produced before the time up to which this algorithm/key was considered secure.

Reported Validation Information			Computing
Main indication	Sub indication	Associated Validation report data	Semantics
	NO_POE	The validation process shall identify at least the signed objects for which the POEs are missing. The validation process should provide additional information on the problem.	The signature validation process results into INDETERMINATE because a proof of existence is missing to ascertain that a signed object has been produced before some compromising event (e.g. broken algorithm).
	TRY_LATER	The validation process shall output the point of time, where the necessary revocation information is expected to become available.	The signature validation process results into INDETERMINATE because not all constraints can be fulfilled using available information. However, it may be possible to do so using additional revocation information that will be available at a later point of time.
	SIGNED_DATA_NOT_ FOUND	The process should output when available: • The identifier (s) (e.g. an URI) of the signed data that caused the failure.	The signature validation process results into INDETERMINATE because signed data cannot be obtained.
	GENERIC	The validation process shall output: Additional information why the validation status has been declared INDETERMINATE.	The signature validation process results into INDETERMINATE because of any other reason.

Table 7 lists the sub indications for the *INDETERMINATE* indication and corresponding conditions necessary to allow the validation results to be different when the DA reruns the validation process. For the listed sub indications the DA may rerun the validation process.

Table 7: Conditions for retrying validation

Sub indication	Conditions
CHAIN_CONSTRAINTS_FAILURE,	It is possible to construct a different certificate chain.
CERTIFICATE_CHAIN_ GENERAL_FAILURE	EXAMPLE: adding a cross-certificate which allows
	constructing a certificate chain to a different root.
POLICY_PROCESSING_ERROR	A new copy of the required formal policy file is available
	that can now be accessed, parsed, etc.
SIGNATURE_POLICY_NOT_AVAILABLE	The electronic document containing the details of the
	policy is available.
NO_SIGNING_CERTIFICATE_FOUND	The signing certificate is available.
NO_CERTIFICATE_CHAIN_FOUND	CA-certificates are available that can allow constructing a
	certificate chain.
REVOKED_NO_POE, REVOKED_CA_NO_POE,	Additional POEs have been made available. This is only
OUT_OF_BOUNDS_NO_POE,	relevant for the validation process for Signatures providing
CRYPTO_CONSTRAINTS_FAILURE_NO_POE,	Long Term Availability and Integrity of Validation Material.
NO_POE	
TRY_LATER	Revocation information has been made available that may
	be fresh enough.

5.1.4 Validation constraints

5.1.4.1 General requirements

The validation process shall be controlled by a set of validation constraints. These constraints may be defined:

- using a formal policy specification which should be as specified in ETSI TS 119 172-1 [4] or machine processable equivalents;
- explicitly in system specific control data: e.g. in conventional configuration-files like property or .ini-files or stored in a registry or database; or
- implicitly by the implementation itself.

Any validation constraints not implied by the implementation may originate from different sources:

- the signature content itself, either directly (included in the signature or signed attributes) or indirectly, i.e. by reference to an external document, provided either in a human readable and/or machine processable form; or
- a local source from the verifier (e.g. configuration file, (machine processable) signature validation policy).

Additional constraints may be provided by the DA to the SVA via parameters selected by the application or the user. These constraints influence the validation process and the validation result, irrespective of where these constraints have been defined.

NOTE 1: Some of the constraints are related to elements of the signature validation process that are widely implemented in applications and already have been standardized elsewhere, e.g. in IETF RFC 5280 [1]. Details on how to check that the signature matches such constraints are not given in the present document.

If the validation algorithm prescribes a certain check and the set of constraints state that such a check is not required (e.g. revocation checking), an SVA may skip that step and continue as if the check has succeeded. In such cases, the SVA shall return, in its final report to the DA, the list of checks that were disabled due to the policy.

NOTE 2: The verifier can select a signature validation policy that contains additional constraints, which are not mentioned in the present document. It is not foreseeable, which constraints a DA will impose on the SVA. It is assumed that an implementation handles all constraints properly.

EXAMPLE: Validation constraints can force the SVA to ignore revocation status of intermediate certificates. The SVA will then return *TOTAL-PASSED*, even if it would be expected to return *INDETERMINATE*. Such overruling by the policy is possible for all decisions made by the present document and cannot be mentioned in all places they can appear.

The present document does not always prescribe exactly when constraints are to be checked, since this is implementation dependent. The SVA shall however check all constraints that are prescribed.

The set of validation constraints used for validation shall not force the SVA not to check a constraint that, when checked, would, according to the present document, lead to a *TOTAL-FAILED* result.

The following constraints shall be supported:

- X.509 validation constraints, as defined in clause 5.1.4.2;
- cryptographic constraints as defined in clause 5.1.4.3;
- signature elements constraints as defined in clause 5.1.4.4.

Where other constraints are implemented, their meaning shall be explicitly documented for an implementation either directly or indirectly by reference to a standard or publically available specification.

5.1.4.2 X.509 Validation Constraints

X.509 validation constraints shall indicate requirements for use in the certificate path validation process as specified in ETSI TS 119 172-1 [4], clause A.4.2.1, table A.2 row m.

5.1.4.3 Cryptographic Constraints

Cryptographic constraints shall indicate requirements on algorithms and parameters used when creating signatures or used when validating signed objects as specified in ETSI TS 119 172-1 [4], clause A.4.2.1, table A.2 row p.

5.1.4.4 Signature Elements Constraints

Signature elements constraints shall indicate requirements on the DTBS as specified in ETSITS 119 172-1 [4], clause A.4.2.1, table A.2 row b.

5.2 Basic building blocks

5.2.1 Description

This clause presents basic building blocks that are used by later clauses to construct validation algorithms for specific scenarios. Figure 12 shows, in a simplified way, how these building blocks are related to achieve signature validation. It closely resembles the basic validation specified in clause 5.3.

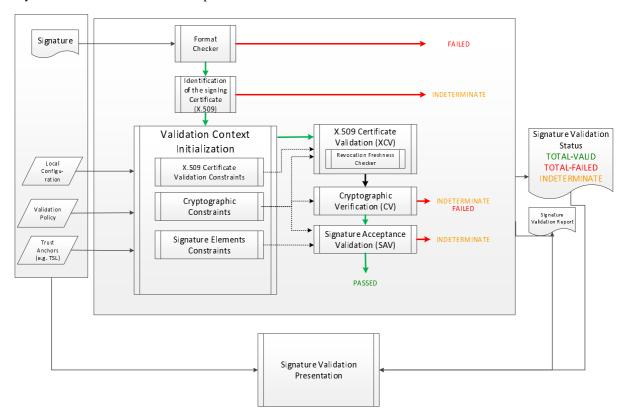


Figure 12: Basic Signature Validation

5.2.2 Format Checking

5.2.2.1 Description

This building block shall check that the signature to validate is conformant to the applicable base format to the extent that its inner contents would at least allow to be processed by the cryptographic verification building block (see clause 5.2.7).

NOTE: This checking process does not include any checks on conformance to a specific signature profile or a specific level of signature, like XAdES-E-XL or PAdES-B-LTA. Such checking, if required by the signature validation policy, can be included in the signature acceptance validation building block as specified in clause 5.2.8. See Annex C for details.

5.2.2.2 Inputs

Table 8: Inputs to the format checking building block

Input	Requirement	
Signed Data Object	Mandatory	

5.2.2.3 Outputs

In case the signature is conformant to the applicable base format, the output shall be the indication *PASSED*. If the signature is not conformant, the output shall be *FAILED*.

5.2.3 Identification of the signing certificate

5.2.3.1 Description

This building block is responsible for identifying the signing certificate that will be used to validate the signature.

5.2.3.2 Inputs

Table 9: Inputs to the identification of the signing certificate building block

Input	Requirement
Signature	Mandatory
Signing Certificate	Optional

5.2.3.3 Outputs

- In case of success, the output shall be the signing certificate.
- In case the signing certificate cannot be identified, the output shall be the indication *INDETERMINATE* and the sub-indication *NO_SIGNING_CERTIFICATE_FOUND*.

NOTE: The process can only return *INDETERMINATE* in case the certificate is not contained in the signature and cannot be retrieved from an external resource pointed to by the signature reference.

5.2.3.4 Processing

The common way to unambiguously identify the signing certificate is by using a property/attribute of the signature containing a reference to it (see clause 4.2.5.2). The certificate can either be found in the signature or it can be obtained using external sources. The signing certificate can also be provided by the DA. If no certificate can be retrieved, the building block shall return the indication *INDETERMINATE* and the sub-indication *NO_SIGNING_CERTIFICATE_FOUND*.

The signing certificate shall be checked against all references present in signed signing certificate identifier attributes, since one of these references is a reference to the signing certificate (see clause 4.2.5.2). The following steps are performed:

- 1) If the signature format used contains a way to directly identify the reference to the signers' certificate in the attribute, the building block shall check that the digest of the certificate referenced matches the result of digesting the signing certificate with the algorithm indicated; if they match, the building block shall return the signing certificate. Otherwise, the building block shall go to step 2.
- 2) The building block shall take the first reference and shall check that the digest of the certificate referenced matches the result of digesting the signing certificate with the algorithm indicated. If they do not match, the building block shall take the next element and shall repeat this step until a matching element has been found or all elements have been checked. If they do match, the building block shall continue with step 3. If the last element is reached without finding any match, the validation of this property shall be taken as failed and the building block shall return the indication *INDETERMINATE* with the sub-indication *NO_SIGNING_CERTIFICATE_FOUND*.
- 3) If the issuer and the serial number are additionally present in that reference, the details of the issuer's name and the serial number of the IssuerSerial element may be compared with those indicated in the signing certificate: if they do not match, an additional warning shall be returned with the output.
- 4) The building block shall return the signing certificate.

5.2.4 Validation context initialization

5.2.4.1 Description

This building block initializes the validation constraints (X.509 validation constraints, cryptographic constraints, signature elements constraints) and parameters (X.509 validation parameters including trust anchors and certificate validation data) that will be used to validate the signature. The constraints and parameters are initialized from any of the sources listed in clause 5.1.4.

5.2.4.2 Inputs

Table 10: Inputs to the validation context initialization building block

Input	Requirement
Signature	Mandatory
Signature Validation Policies	Optional
Trust anchor list (e.g. TSL)	Optional
Local configuration	Optional

5.2.4.3 Outputs

In case of failure, the building block shall output a status indication *INDETERMINATE* together with a sub indication as defined in Table 11. Otherwise, the building block shall output the status indication *PASSED* together with the sets of constraints that shall be used in further validation as defined in Table 11.

Table 11: Output of the Validation context initialization building block

Indication	Additional Information/Sub-indication	
PASSED	X.509 Validation Parameters	
	Certificate Validation Data	
	X.509 Validation Constraints	
	Cryptographic Constraints	
	Signature Elements Constraints	
INDETERMINATE	POLICY_PROCESSING_ERROR	
	SIGNATURE_POLICY_NOT_AVAILABLE	

5.2.4.4 Processing

If the DA provides the SVA with a non-empty list of allowable signature validation policies, this building block shall determine if the signature to be validated contains references to or the identifier of one of these policies in the signature policy attribute.

If no signature validation policy is mandated, the building block should select a default signature policy.

NOTE 1: A default policy can, in the most general case, be established according to the minimum technical requirements and minimum requirements by law, if applicable.

• If the signature validation policy is implied, and stated so by the signature rules, the building block shall select the validation constraints mandated by the implicit signature validation policy.

NOTE 2: An implicit policy can, in the most general case, either be established according to the minimum requirements by law or if being more constrained only be discovered in well-known or pre-agreed (driving) application contexts.

- If the signature contains one policy identifier, which is part of the list of allowable signature validation policies, the SVA shall apply the policy identified by this identifier during validation.
- If the signature contains a policy identifier that is not contained in the list of allowable signature validation policies, it shall be a policy decision (local configuration) if default rules apply for the validation, or if the validation process is to be terminated.
- The building block shall access the electronic document identified by the contents of the property/attribute and containing the details of the policy; if it is not available, the building block shall return the indication INDETERMINATE with the sub-indication SIGNATURE_POLICY_NOT_AVAILABLE. If it cannot be parsed or processed for any other reason, the building block shall return the indication INDETERMINATE with the sub-indication POLICY_PROCESSING_ERROR.

If a formal policy has been identified, the building block shall perform the following checks. If any of these checks fail, the building block shall return the indication *INDETERMINATE* with the sub-indication *POLICY_PROCESSING_ERROR* and with an indication that the validation failed due to an invalid signature policy identifier property/attribute:

- The building block shall calculate a digest value on the result of applying the required transformations to the signature policy document referenced according to the property/attribute specifications for the signature format.
- 2) The building block shall check that the digest obtained in the previous step is equal to the digest value indicated in the property/attribute.
- 3) Should the property/attribute have qualifiers, the building block shall manage them according to the rules that are stated by the policy applying within the specific scenario.
- 4) If the checks described before end successfully, the building block shall extract the validation constraints from the rules encoded in the validation policy. If an explicit commitment is identified within the signature, the building block shall select the rules of the signature policy corresponding to this commitment if any. If the commitment is unknown, the verifier may select the rules dependent on other sources (e.g. the data being signed).
- NOTE 3: The way used by the signature policy for presenting the rules and their description are out of the scope of the present document.

The building block shall return the indication PASSED together with the extracted validation constraints.

The processing of additional sources for initialization (e.g. local configuration) is out of the scope of the present document.

5.2.5 Revocation freshness checker

5.2.5.1 Description

This building block checks that a given revocation status information is "fresh" at a given validation time. The required freshness of the revocation status information is the maximum accepted difference between the validation time and the issuance time of the revocation status information. This process is used by other validation blocks when checking the revocation status of a certificate.

NOTE: This is important when the signature that is being validated is a basic signature without trustworthy time assertion and the claimed time is not considered sufficient. In those cases, the signature might be created just before the validation, but the exact moment is not known. If the revocation data is too old, the certificate might have been revoked before the signature creation, which is not indicated in the revocation data. In practice, revocation status information that has been issued shortly before the current time is used and the approximation made that the information it contains is still reliable at the current time.

5.2.5.2 Inputs

Table 12: Inputs to the Revocation Freshness Checker process

Input	Requirement	
Revocation status information	Mandatory	
The certificate for which the revocation is being checked	Mandatory	
Validation time	Mandatory	
X.509 validation constraints	Mandatory	

5.2.5.3 Output

The process shall output one of the following indications together with the associated validation report data as defined in Table 13.

Table 13: Output of the Revocation Freshness Checker process

Indication			
PASSED The revocation status information is considered fresh.			
FAILED	The revocation status information is not considered fresh.		

5.2.5.4 Processing

- The building block shall get the maximum accepted revocation freshness from the X.509 validation constraints for the given certificate. If the constraints contain a value for the maximum accepted revocation freshness, the building block shall go to the next step. Otherwise, if the revocation information status is a CRL or an OCSP response IETF RFC 5280 [1], IETF RFC 6960 [i.12] with a value in the nextUpdate field, the building block shall set the maximum accepted freshness to the time interval between the fields thisUpdate and nextUpdate and it shall go to the next step. If nextUpdate is not set, the building block shall return with the indication FAILED.
- NOTE 1: The nextUpdate field is only used when the validation constraints do not contain a value for the maximum accepted revocation freshness. When this field is not used by the CA, the building block fails since it is unable to determine the freshness. When the CA uses an empty nextUpdate to indicate that new status information is available all the time, the DA can solve this problem in two ways by restarting the validation process and:
 - 1) by setting an appropriate freshness; or
 - 2) by retrieving up-to date revocation information;

providing this freshly fetched revocation information to the SVA together with a signing time of just before the revocation information was retrieved. This is possible since the DA has proof that the signature existed at that point in time.

When the nextUpdate-field is set, the algorithm ensures that if the given validation time is after the time indicated by nextUpdate, the revocation status information will not be considered fresh.

- 2) If the issuance time of the revocation status information is after the validation time minus the considered maximum freshness, the building block shall return the indication *PASSED*. Otherwise the building block shall return the indication *FAILED*.
- NOTE 2: If the validation time parameter contains current time, the algorithm accepts revocation information that has been issued "not too long ago" according to the revocation freshness parameter. In this scenario, one cannot know when the signature has been created so one cannot decide whether a specific instance of revocation information has been issued after signature creation or not.

When there is information about the signing time, the validation time parameter corresponds to a time when it is known the signature already existed (this can also be the time when a signed document has been received for example). If the maximum accepted freshness is then set to zero (0), the algorithm ensures that revocation information is only accepted if it has been issued after that point in time.

5.2.6 X.509 certificate validation

5.2.6.1 Description

This building block validates the signing certificate at validation time. If the validation time is not provided as an input, the validation shall be performed at current time.

5.2.6.2 Inputs

Table 14: Inputs to the X.509 certificate validation building block

Input	Requirement
Signing certificate	Mandatory
X.509 Validation Constraints	Mandatory
Validation time	Optional
Certificate Validation Data	Optional
X.509 Validation Parameters	Optional
Cryptographic Constraints	Optional
Other Certificates	Optional
Trust Anchors	Mandatory

The validation process may acquire additional certificate validation data from external sources.

5.2.6.3 Outputs

The process shall output one of the following indications together with additional information defined in Table 15.

Table 15: Output of the X.509 certificate validation building block

Indication	Sub-indication	Additional Information
PASSED	-	The certificate chain used in the successful validation
		Any additional validation data acquired
INDETERMINATE	NO_CERTIFICATE_CHAIN_FOUND	-
	OUT_OF_BOUNDS_NO_POE	-
	REVOKED_NO_POE	-
	CRYPTO_CONSTRAINTS_FAILURE_NO_POE	-
	TRY_LATER	content of the NEXT_UPDATE-field of the
		CRL or OCSP-response
	REVOKED_CA_NO_POE	-
	CHAIN_CONSTRAINTS_FAILURE	-
	CERTIFICATE_CHAIN_GENERAL_FAILURE	-

5.2.6.4 Processing

- 1) The building block shall build a new prospective certificate chain that has not yet been evaluated. If the OtherCertificates parameter is present, only certificates contained in that set of certificates may be used to build the chain. The chain shall satisfy the conditions of a prospective certificate chain:
 - a) If no new chain can be built, the building block shall return the current status and the last chain built or, if no chain has been built, the indication *INDETERMINATE* with the sub-indication *NO_CERTIFICATE_CHAIN_FOUND*.
 - b) Otherwise, the building block shall add this chain to the set of prospected chains and shall go to step 2.
- 2) The building block shall perform validation of the prospective certificate chain with the following inputs: the prospective chain built in the previous step, the trust anchor used in the previous step, the X.509 parameters provided in the inputs and the validation time. The validation shall be following the PKIX Certification Path Validation of IETF RFC 5280 [1], clause 6.1 with the exception of the validity model. Two validity models may be supported:
 - All certificates are valid at validation time (shell model); or
 - All certificates are valid at the time they were used for issuing a certificate (chain model).

The validity model to be used shall be specified as a X.509 validation constraint.

For the shell model, the X.509 validation constraints shall be as defined in IETF RFC 5280 [1], clause 6.1.

For the chain model, the X.509 validation constraints shall follow the algorithm described in paragraphs 6 and 7, starting from "According to this model", clause 6 in Part 9 of common PKI v2.0 [5], where the two instances of the modal verb "should" shall be replaced with a "shall".

EXAMPLE: The chain model is e.g. required to be used by law in countries like Germany.

The validation shall include revocation checking for each certificate in the chain. Whenever the SVA is in possession of multiple applicable instances of revocation information for a certificate, the SVA shall use the latest issued instance that is known to contain revocation information about the certificate.

- NOTE 1: This ensures that in the case of a revoked certificate the SVA does not use a CRL, which is considered fresh but does not yet contain the revocation information, whenever a fresher CRL is already available to the SVA. It also ensures that revocation information issued after expiration of the certificate can be used when the CA is known to keep revocation information available beyond expiration of that certificate.
 - a) If the certificate path validation returns a success indication, the building block shall run the Revocation Freshness Checker (clause 5.2.5) with the used revocation status information, the certificate for which the revocation status is being checked and the validation time. If the checker returns *PASSED*, the building block shall go to the next step. Otherwise, the building block shall return the indication *INDETERMINATE*, the sub-indication *TRY_LATER*, the used revocation status information and, if available, a suggestion for when to try the validation again.
- NOTE 2: While many implementations try to fetch revocation information online, the process here assumes that revocation information is supplied by the DA only and it is the task of the DA to request new revocation information.
 - b) If the certificate path validation returns a failure indication because the signing certificate has been determined to be revoked, the building block shall return the indication *INDETERMINATE*, the sub-indication *REVOKED_NO_POE*, the validated chain, the revocation date and the reason for revocation.
 - c) If the certificate path validation returns a failure indication because the signing certificate has been determined to be on hold, the building block shall terminate returning the indication *INDETERMINATE*, the sub-indication *TRY_LATER*, the suspension time and, if available, the content of the nextUpdate -field of the CRL or OCSP-response used as the suggestion for when to try the validation again.
 - d) If the certificate path validation returns a failure indication because an intermediate CA is revoked, the building block shall set the current status to *INDETERMINATE/REVOKED_CA_NO_POE* and shall go to step 1. Or
 - e) If the certificate path validation returns a failure indication with any other reason, the building block shall set the current status to *INDETERMINATE/CERTIFICATE_CHAIN_GENERAL_FAILURE* and shall go to step 1.
- 3) The building block shall apply the X.509 Validation Constraints to the chain. If the chain does not match these constraints, the building block shall set the current status to INDETERMINATE/CHAIN_CONSTRAINTS_FAILURE and shall go to step 1.
- 4) The building block shall apply the cryptographic constraints to the chain. If the chain does not match these constraints, the building block shall set the current status to INDETERMINATE/CRYPTO_CONSTRAINTS_FAILURE_NO_POE and shall go to step 1. And
- 5) The building block shall check that the validation time is in the validity range of the signing certificate. If this constraint is not satisfied, the building block shall return the indication *INDETERMINATE* and the sub-indication *OUT_OF_BOUNDS_NO_POE*.
- 6) The building block shall return the chain with the indication *PASSED*.
- NOTE 3: Chain construction (step 1) and validation (step 2) can use validation data (certificates, CRLs, etc.) extracted from the signature or obtained from other sources (e.g. LDAP servers). The management of the sources for the retrieval of validation data is out of the scope of the present document.
- NOTE 4: For more information and rationale about certificate chain construction, refer to IETF RFC 4158 [i.1].

5.2.7 Cryptographic verification

5.2.7.1 Description

This building block checks the integrity of the signed data by performing the cryptographic verifications.

5.2.7.2 Inputs

Table 16: Inputs to the cryptographic validation building block

Input	Requirement	
Signature	Mandatory	
Signing Certificate	Mandatory	
Validated certificate chain	Optional	
Signed data object(s)	Optional	
algorithms the full chain can be public keys, which inherit theil NOTE 2: When validating signatures like hashes of objects are signed the signature, it is unspecified these hashes or whether an in	ralidated chain. However, for some be required (e.g. the case of DSS/DSA r parameters from the issuer certificate).	

5.2.7.3 Outputs

The process shall output one of the following indications together with the associated validation report data as listed in Table 17.

Table 17: Outputs of the cryptographic validation building block

	Indication	Description	Additional data items
PASSED		The signature passed the cryptographic verification.	-
FAILED	HASH_FAILURE	The hash of at least one of the signed data items does not match the corresponding hash value in the signature.	The process should output: The identifier (s) (e.g. an URI) of the signed data that caused the failure.
	SIG_CRYPTO_FAILURE	The cryptographic verification of the signature value failed.	-
INDETERMINATE	SIGNED_DATA_NOT_FOUND	Cannot obtain signed data.	The process should output: The identifier (s) (e.g. an URI) of the signed data that caused the failure.

5.2.7.4 Processing

The first and second steps as well as the Data To Be Signed depend on the signature type. The technical details on how to do this correctly are out of scope for the present document. See ETSI EN 319 122-1 [i.2], ETSI EN 319 122-2 [i.3], ETSI EN 319 132-1 [i.4], ETSI EN 319 132-2 [i.5], ETSI EN 319 142-1 [i.6], ETSI EN 319 142-2 [i.7] and IETF RFC 3852 [i.16] for details.

- 1) The building block shall obtain the signed data object(s) if not provided in the inputs (e.g. by dereferencing an URI present in the signature). If the signed data object(s) cannot be obtained, the building block shall return the indication *INDETERMINATE* with the sub-indication *SIGNED_DATA_NOT_FOUND*.
- 2) The SVA shall check the integrity of the signed data objects. In case of failure, the building block shall return the indication *FAILED* with the sub-indication HASH_*FAILURE*.

- 3) The building block shall verify the cryptographic signature using the public key extracted from the signing certificate in the chain, the signature value and the signature algorithm extracted from the signature. If this cryptographic verification outputs a success indication, the building block shall return the indication *PASSED*.
- 4) Otherwise, the building block shall return the indication *FAILED* and the sub-indication *SIG_CRYPTO_FAILURE*.

5.2.8 Signature acceptance validation (SAV)

5.2.8.1 Description

This building block covers additional verification to be performed on the signature itself or on the attributes of the signature.

NOTE: This process can also include other checks mandated by a signature validation policy. Checks that are not listed here are not mandatory to be implemented by an SVA however.

5.2.8.2 Inputs

Table 18: Inputs to the SAV building block

Input	Requirement
Signature	Mandatory
Certificate Chain	Optional
Validation time	Optional
Cryptographic verification output	Optional
Cryptographic Constraints	Optional
Signature Elements Constraints	Optional

5.2.8.3 Outputs

The process shall output one of the following indications together with the additional information as defined in Table 19.

Table 19: Outputs of the SAV building block

	Indication	Description	Additional data items
PASSED		The signature is conformant with the validation constraints.	-
INDETERMINATE	SIG_CONSTRAINTS_FAILURE	The signature is not conformant with the validation constraints.	The set of constraints that are not verified by the signature.
	CRYPTO_CONSTRAINTS_FAILURE_NO_POE	At least one of the algorithms used in validation of the signature together with the size of the key, if applicable, used with that algorithm is no longer considered reliable.	A list of algorithms, together with the size of the key, if applicable, that have been used in validation of the signature but no longer are considered reliable together with a time up to which each of the listed algorithms were considered secure.

5.2.8.4 Processing

5.2.8.4.1 General requirements

For each constraint:

• If the constraint necessitates processing a property/attribute in the signature, the building block shall perform the processing of the property/attribute as specified in clauses 5.2.8.4.2.1 to 5.2.8.4.2.7. When an attribute is present but is malformed, the SVA shall proceed as if the attribute was not present.

NOTE 1: When the signature validation policy requires the presence of an attribute that is missing or treated as missing since it is malformed, the validation will fail with an appropriate indication. When the presence is not required, the attribute will be ignored.

EXAMPLE: The encoding of a signer-location attribute is broken or the attribute contains an incorrect value (e.g. not a valid country code). Most often this does not affect the validity of the signature. When such a signer location is required by the policy, the validation algorithm will respect the requirement.

- If at least one of the algorithms that have been used in validation of the signature or the size of the keys used with such an algorithm is not considered reliable at the validation time provided as input or, if not provided as input at current time, the building block shall return the indication <code>INDETERMINATE</code> with the sub-indication <code>CRYPTO_CONSTRAINTS_FAILURE_NO_POE</code> together with the list of algorithms and key sizes, if applicable, that are concerned and the time for each of the algorithms up to which the respective algorithm has been considered secure by the cryptographic constraints.
- NOTE 2: This check is used when the algorithm or key size used was at the time of signing the signed object secure and only expired years later. Long term validation still allows validation of the signed object if e.g. time-stamps using different, still secure, algorithms or key sizes have been applied in time. E.g. an RSA-key of 2 400 bits is, in 2013, assumed to be secure for ~20 years. If a signature created with such a key is to be verified using this algorithm in 25 years from now, it can be secured by e.g. creating a time-stamp using an RSA-key of ~5 300 bits [i.14]. The algorithms of concern are not only the hash- and signature-algorithm for the signature itself, but also for any of the certificate, CRLs, time-stamps or other material used in the validation process.
- If one or more checks fail, the building block shall return the indication *INDETERMINATE* with the sub-indication *SIG_CONSTRAINTS_FAILURE* together with the set of constraints that are not satisfied by the signature. And
- If all the constraints are satisfied, the building block shall return the indication *PASSED*.

The building block may ignore processing a property/attribute for which no validation constraint is specified.

5.2.8.4.2 Processing AdES attributes

5.2.8.4.2.1 Processing signing certificate reference constraint

If the Signing Certificate Identifier attribute contains references to other certificates in the path, the building block shall check each of the certificates in the certification path against these references.

When this property contains one or more references to certificates other than those present in the certification path, the building block shall return the indication *INDETERMINATE* with the sub-indication *SIG_CONTRAINTS_FAILURE*.

When one or more certificates in the certification path are not referenced by this property, and the signature policy mandates references to all the certificates in the certification path to be present, the building block shall return the indication *INDETERMINATE* with the sub-indication *SIG CONTRAINTS FAILURE*.

5.2.8.4.2.2 Processing claimed signing time

If the signature elements constraints contain constraints regarding this property, the SVA shall follow its rules for checking this signed property.

Otherwise, the SVA shall make the value of this property/attribute available to the DA, so that it can decide additional suitable processing, which is out of the scope of the present document.

5.2.8.4.2.3 Processing signed data object format

If the signature elements constraints contain constraints regarding this property, the building block shall follow its rules for checking this signed property.

Otherwise, the SVA shall make the value of this property/attribute available to the DA, so that it can decide additional suitable processing, which is out of the scope of the present document.

5.2.8.4.2.4 Processing indication of production place of the signature

If the signature elements constraints contain constraints regarding this property, the building block shall follow its rules for checking this signed property.

Otherwise, the SVA shall make the value of this property/attribute available to the DA, so that it can decide additional suitable processing, which is out of the scope of the present document.

5.2.8.4.2.5 Processing time-stamps on signed data objects

If the signature elements constraints contain specific constraints for time-stamps on signed data objects, i.e. the data covered by the signature, the building block shall check that they are satisfied. To do so, for each content-time-stamp attribute:

- 1) The building block shall perform the Validation Process for AdES time-stamps as defined in clause 5.4 with the time-stamp token of the content-time-stamp attribute.
- 2) The building block shall check the message imprint by checking that the hash of the signed data obtained using the algorithm indicated in the time-stamp token matches the message imprint indicated in the token. And
- 3) The building block shall apply the constraints for content-time-stamp attributes to the results returned in the previous steps. If any check fails, the building block shall return the indication *INDETERMINATE* with the sub-indication *SIG_CONSTRAINTS_FAILURE* together with an explanation of the unverified constraint.

5.2.8.4.2.6 Processing countersignatures

If the signature elements constraints define specific constraints for countersignature attributes, the building block shall check that they are satisfied. To do so, for each countersignature attribute:

- 1) The building block shall perform the signature validation process using the countersignature in the property/attribute as the signature and the signature value octet string of the signature as the signed data object. And
- 2) The building block shall apply the constraints for countersignature attributes to the result returned in the previous step. If any check fails, the building block shall return the indication *INDETERMINATE* with the sub-indication *SIG_CONSTRAINTS_FAILURE* together with an explanation of the unverified constraint.

If the signature elements constraints do not contain any constraint on countersignatures, the building block may still verify the countersignature and provide the results in the validation report. However, it shall not consider the signature validation to having failed if the countersignature cannot be successfully validated.

5.2.8.4.2.7 Processing signer attributes

If the signature elements constraints define specific constraints for certified attributes and signed assertions:

- 1) The building block shall validate the attribute certificate(s) and signed assertions present in this property/attribute following the rules established in ISO/IEC 9594-8 [2].
- 2) The building block shall check that the attribute certificate(s) and signed assertions actually match the rules specified in the input constraints. And
- 3) If any check fails, the building block shall return the indication *INDETERMINATE* with the sub-indication *SIG_CONSTRAINTS_FAILURE* with more information on the constraint that could not be verified.

If the signature rules do not specify rules for certified attributes or signed assertions, the SVA shall make the value of such attribute or signed assertions available to the DA so that it can decide on additional suitable processing, which is out of the scope of the present document.

5.2.9 Signature validation presentation building block

The Signature Validation Presentation is an optional element in the signature validation process that can be used by a verifier to check the results of a validation process. When present, the signature validation presentation building block should support:

- Presenting the data (SD) that has been covered by the signature.
- Presenting information identifying the signer.
- Presenting the date and time for which the validation status was determined.
- Presenting any signature attributes that have been included in the signature and make clear which attributes
 were signed and which were unsigned.
- Making clear which Signature Validation Policy has been used for validation.
- Presenting the overall status of the signature validation (TOTAL-PASSED, TOTAL-FAILED, INDETERMINATE).
- In case of *TOTAL-FAILED*: Presenting the reason for the signature being invalid.
- In case of *INDETERMINATE*: Highlighting the parts of the validation report that indicate steps to be taken to potentially get to a determinate result. And
- Presenting the validation report.

5.3 Validation process for Basic Signatures

5.3.1 Description

This clause describes a validation process for validating Basic Signatures as per 4.3.2. This process itself is also used as a building block by the validation process of time-stamps (see clause 5.4) and of Signatures with Time (see clause 5.5). The process builds on the building blocks described in clause 5.2.

5.3.2 Inputs

Table 20: Inputs to Basic Validation

Input	Requirement
Signed data object	Mandatory
Signer's Document (s) or hash of	Optional
SD(s)	
Signing Certificate	Optional
Trust anchor list (e.g. TSL)	Optional
Signature Validation Policies	Optional
Local configuration	Optional
Certificate Validation Data	Optional

5.3.3 Outputs

The main output of the signature validation is a status indicating the validity of the signature at current time and the certificate chain used in the validation process, if applicable. This status may be accompanied by additional information (see clause 5.1.3).

5.3.4 Processing

- NOTE 1: Since processing is largely implementation dependent, the steps listed in this clause are not necessarily to be processed exactly in the given order. Any ordering that produces the same results can be used, even parallel processing is possible.
- 1) The Basic Signature validation process shall perform the format checking as per clause 5.2.2. If the process returns *PASSED*, the Basic Signature validation process shall continue with the next step. Otherwise, the Basic Signature validation process shall return the indication *FAILED* with the sub-indication *FORMAT FAILURE*.
- 2) The Basic Signature validation process shall perform the identification of the signing certificate (as per clause 5.2.3) with the signature and the signing certificate, if provided as a parameter. If the identification of the signing certificate process returns the indication *INDETERMINATE* with the sub-indication *NO_SIGNING_CERTIFICATE_FOUND*, the Basic Signature validation process shall return the indication *INDETERMINATE* with the sub-indication *NO_SIGNING_CERTIFICATE_FOUND*, otherwise it shall go to the next step.
- 3) The Basic Signature validation process shall perform the Validation Context Initialization as per clause 5.2.4. If the process returns *INDETERMINATE* with some sub-indication, the Basic Signature validation process shall return the indication *INDETERMINATE* together with that sub-indication, otherwise it shall go to the next step.
- 4) The Basic Signature validation process shall perform the X.509 Certificate Validation as per clause 5.2.6 with the following inputs:
 - a) The signing certificate obtained in step 2. And
 - b) X.509 validation constraints, certificate validation-data and cryptographic constraints obtained in step 3 or provided as input.

If the X.509 Certificate Validation process returns the indication *PASSED*, the Basic Signature validation process shall set X509_validation-status to *PASSED* and it shall go to step 5.

NOTE 2: X509_validation-status is an internal variable. This is done because the cryptographic validation has not been performed yet. Other building blocks assume that when this building block returns an INDETERMINATE status with a sub-indication related to X.509 certificate validation, cryptographic validation has been performed successfully. Cryptographic validation can, in some cases, only be performed after X.509 validation.

If the X.509 Certificate Validation process returns the indication *INDETERMINATE* with the sub-indication *REVOKED_NO_POE* and if the signature contains a content-time-stamp attribute, the Basic Signature validation process shall perform the validation process for AdES time-stamps as defined in clause 5.4. If this process returns the indication *PASSED* and the generation time of the time-stamp token is after the revocation time, the Basic Signature validation process shall set *X509_validation-status* to *FAILED* with the sub-indication *REVOKED*. In all other cases, the Basic Signature validation process shall set *X509_validation-status* to *INDETERMINATE* with the sub-indication *REVOKED_NO_POE*. The process shall continue with step 5.

If the X.509 Certificate Validation process returns the indication *INDETERMINATE* with the sub-indication *OUT_OF_BOUNDS_NO_POE* and if the signature contains a content-time-stamp attribute, the Basic Signature validation process shall perform the validation process for AdES time-stamps as defined in clause 5.4. If it returns the indication *PASSED* and the generation time of the time-stamp token is after the expiration date of the signing certificate, the Basic Signature validation process shall set X509_validation-status to *INDETERMINATE* with the sub-indication *EXPIRED*. Otherwise, the Basic Signature validation process shall set X509_validation-status to *INDETERMINATE* with the sub-indication *OUT_OF_BOUNDS_NO_POE*. The process shall continue with step 5.

In all other cases, the Basic Signature validation process shall return the indication, sub-indication and any associated information returned by the X.509 Certificate Validation process.

- 5) The Basic Signature validation process shall perform the Cryptographic Verification process as per clause 5.2.7 with the following inputs:
 - a) The signed data object(s).

- b) The certificate chain returned in the previous step. And
- c) The SD or SDR.

If the cryptographic signature validation process returns *PASSED*:

- a) If the *X509_validation-status* set in the previous step contains the indication *PASSED*, the Basic Signature validation process shall go to the next step;
- b) If the *X509_validation-status* set in the previous step contains the indication *INDETERMINATE* or *FAILED* with any subindication, the Basic Signature validation process shall return the indication and subindication contained in *X509_validation-status*, with any associated information about the reason.

Otherwise, the Basic Signature validation process shall return the returned indication, sub-indication and associated information provided by the cryptographic signature validation process.

- 6) The Basic Signature validation process shall perform the Signature Acceptance Validation process as per clause 5.2.8 with the following inputs:
 - a) The Signed Data Object(s);
 - b) the certificate chain obtained in step 4;
 - c) the Cryptographic Constraints; and
 - d) the Signature Elements Constraints.

If the signature acceptance validation process returns *PASSED*, the Basic Signature validation process shall go to the next step.

If the signature acceptance validation process returns the indication *INDETERMINATE* with the sub-indication *CRYPTO_CONSTRAINTS_FAILURE_NO_POE* and the material concerned by this failure is the signature value and if the signature contains a content-time-stamp attribute, the Basic Signature validation process shall perform the validation process for AdES time-stamps as defined in clause 5.4. If it returns the indication *PASSED* and the algorithm(s) concerned were no longer considered reliable at the generation time of the time-stamp token, the Basic Signature validation process shall return the indication *INDETERMINATE* with the sub-indication *CRYPTO_CONSTRAINTS_FAILURE*. In all other cases, the Basic Signature validation process shall return the indication *INDETERMINATE* with the sub-indication *CRYPTO_CONSTRAINTS_FAILURE_NO_POE*.

- NOTE 3: The content time-stamp is a signed attribute and hence proves that the signature value was produced after the generation time of the time-stamp token.
- NOTE 4: In case this clause returns *INDETERMINATE/CRYPTO_CONSTRAINTS_FAILURE_NO_POE*, the validation process for Signatures providing Long Term Availability and Integrity of Validation Material can be used to validate the signature, if other POE (e.g. from a trusted archive) exist.

In all other cases, the Basic Signature validation process shall return the indication and associated information returned by the signature acceptance validation building block.

- 7) The Basic Signature validation process shall return the success indication *PASSED* together with the certificate chain obtained in step 4. In addition, the Basic Signature validation process should return additional information extracted from the signature and/or used by the intermediate steps. In particular, the SVA should provide to the DA all information related to signed and unsigned attributes, including those which were not processed during the validation process.
- NOTE 5: What the DA does with this information is out of the scope of the present document.

5.4 Time-stamp validation building block

5.4.1 Description

This clause describes a building block for the validation of an IETF RFC 3161 [3] or ETSI EN 319 422 [i.13] time-stamp token.

An IETF RFC 3161 [3] or ETSI EN 319 422 [i.13] time-stamp token is a Basic Signature. Hence, the validation process builds on the validation process of a Basic Signature.

5.4.2 Inputs

Table 21: Inputs to time-stamp validation

Input	Requirement
Time-stamp token	Mandatory
Trust anchor list (e.g. TSL)	Optional
Signature Validation Policies	Optional
Local configuration	Optional
Time-Stamp Certificate	Optional

5.4.3 Outputs

The main output of the time-stamp validation is a status indicating the validity of the time-stamp. This status may be accompanied by additional information (see clause 5.1.3).

5.4.4 Processing

- 1) Token signature validation: the building block shall perform the validation process for Basic Signatures as per clause 5.3 with the following inputs:
 - the time-stamp token as the signed data object;
 - a trust anchor list applicable for validating time-stamps according to the validation policy;
 - a validation policy applicable for validating time-stamps if defined by the validation policy; and
 - the time-stamp certificate as the signing-certificate, if provided as input.
- 2) If step 1) returns *PASSED*, the building block shall go to the next step. Otherwise, the building block shall return the indication and information returned by the validation process.
- 3) Data extraction: in addition to the data items returned in step 1, the building block:
 - shall return the generation time and the message imprint present in the TSTInfo field of the time-stamp token; and
 - may return other data items present in the TSTInfo field of the time-stamp token.

These items may be used by the other building blocks in the process of validating the AdES signature.

5.5 Validation process for Signatures with Time and Signatures with Long-Term Validation Material

5.5.1 Description

This clause describes a validation process for Signatures with Time as defined in clause 4.3.3 and Signatures with Long-Term Validation Material differ from Signatures with Time by the fact that they contain additional validation material that can be used during validation. The validation processes are identical.

5.5.2 Inputs

Table 22: Inputs to validation of signatures with time

Input	Requirement
Signed data object	Mandatory
time indication for signature existence	Optional
Signer's Document (s) or hash of SD(s)	Optional
Trust anchor list (e.g. TSL)	Optional
Signature Validation Policies	Optional
Local configuration	Optional
Signing Certificate	Optional
Certificate Validation Data	Optional

The *time indication for signature existence* parameter is a time value which is provided by the DA to the SVA as an indication for a time the DA knows, or assumes, the signature has existed.

- NOTE 1: In the physical world, the date of signing contained in the document itself or affixed to the written signature can be accepted as prima facie evidence for the date of signing. An equivalent in the digital world is the claimed signing time attribute (see clause 4.2.5.8), which is (in general) not coming from a trusted source and therefore has only prima facie value as date of signing. The DA can use the *time indication for signature existence* parameter to provide an initialization of the internal best-signature-time whenever the policy requires to use the claimed signing time attribute as an actual indication of the signing time, or when the DA has proofs that the signature existed at that time.
- NOTE 2: If the DA wants to use the time indication included in a claimed signing time attribute, it has to extract the value prior to calling the validation processes.
- NOTE 3: Other claimed time indications can be passed through the time indication for signature existence parameter, e.g. a time indication reported by a natural person as a public notary or another witness.

5.5.3 Outputs

The main output of the signature validation is a status indicating the validity of the signature together with the earliest time proven that the signature has existed as well as the certificate chain used for validation, if applicable. This status may be accompanied by additional information (see clause 5.1.3).

5.5.4 Processing

- 1) The process shall initialize the set of signature time-stamp tokens from the signature time-stamp attributes present in the signature and shall initialize the best-signature-time to the time indication for signature existence value provided as input, or the current time when this parameter has not been used by the DA.
- NOTE 1: Best-signature-time is an internal variable for the algorithm denoting the earliest time when it can be trusted by the SVA (either because proven by some POE present in the signature or passed by the DA and for this reason assumed to be trusted) that a signature has existed.
- 2) Signature validation: the process shall perform the validation process for Basic Signatures as per clause 5.3 with all the inputs, including the processing of any signed attributes as specified. If the Signature contains long-term validation material, this material shall be passed to the validation process for Basic Signatures.
 - If this validation returns PASSED, INDETERMINATE/CRYPTO_CONSTRAINTS_FAILURE_NO_POE, INDETERMINATE/REVOKED_NO_POE, INDETERMINATE/REVOKED_CA_NO_POE, INDETERMINATE/TRY_LATER or INDETERMINATE/OUT_OF_BOUNDS_NO_POE, the SVA shall go to the next step. Otherwise, the process shall return the status and information returned by the validation process for Basic Signatures.
- NOTE 2: The process in the case *INDETERMINATE/REVOKED_NO_POE* or *INDETERMINATE/REVOKED_CA_NO_POE* is continued, because a proof that the signing occurred before the revocation date can help to go from *INDETERMINATE* to *TOTAL-PASSED* (step 4-a).

- NOTE 3: The process in the case *INDETERMINATE/OUT_OF_BOUNDS_NO_POE* is continued, because a proof that the signing occurred before the issuance date (notBefore) of the signing certificate can help to go from *INDETERMINATE* to *TOTAL-FAILED* (step 4-b).
- NOTE 4: The process in the case INDETERMINATE/CRYPTO_CONSTRAINTS_FAILURE_NO_POE is continued, because a proof that the signing occurred before the time one of the algorithms used was no longer considered secure can help to go from INDETERMINATE to TOTAL_PASSED (step 4-c).
- 3) Signature time-stamp validation:
 - a) For each time-stamp token in the set of signature time-stamp tokens, the process shall check that the message imprint has been generated according to the corresponding signature format specification. If the verification fails, the process shall remove the token from the set.
 - b) Time-stamp token validation: For each time-stamp token remaining in the set of signature time-stamp tokens, the process shall perform the time-stamp validation process as per clause 5.4:
 - If *PASSED* is returned and if the returned generation time is before best-signature-time, the process shall set best-signature-time to this time and shall try the next token.

In all other cases:

- If no specific constraints mandating the validity of the attribute are specified in the validation constraints, the process shall remove the time-stamp token from the set of signature time-stamp tokens and shall try the next token.
- Otherwise, the process shall return the indication/sub-indication and associated explanations returned from the Time-stamp token validation process.

4) Comparing times:

- a) If step 2 returned the indication *INDETERMINATE* with the sub-indication *REVOKED_NO_POE* or *REVOKED_CA_NO_POE*: If the returned revocation time is posterior to best-signature-time, the process shall perform step 4d. Otherwise, the process shall return the indication *INDETERMINATE* with the sub-indication *REVOKED_NO_POE* or *REVOKED_CA_NO_POE*, respectively.
- b) If step 2 returned the indication *INDETERMINATE* with the sub-indication *OUT_OF_BOUNDS_NO_POE*: If best-signature-time is before the issuance date of the signing certificate, the process shall return the indication *FAILED* with the sub-indication *NOT_YET_VALID*. Otherwise, the process shall return the indication *INDETERMINATE* with the sub-indication *OUT_OF_BOUNDS_NO_POE*.
- c) If step 2 returned *INDETERMINATE* with the sub-indication *CRYPTO_CONSTRAINTS_FAILURE_NO_POE* and the material concerned by this failure is the signature value or a signed attribute: If the algorithm(s) concerned were still considered reliable at best-signature-time, the process shall continue with step d. Otherwise, the process shall return the indication *INDETERMINATE* with the sub-indication *CRYPTO_CONSTRAINTS_FAILURE_NO_POE*.
- d) For each time-stamp token remaining in the set of signature time-stamp tokens, the process shall check the coherence in the values of the times indicated in the time-stamp tokens. They shall be posterior to the times indicated in any time-stamp token computed on the signed data (content-time-stamp). The process shall apply the rules specified in IETF RFC 3161 [3], clause 2.4.2 regarding the order of time-stamp tokens generated by the same or different TSAs given the accuracy and ordering fields' values of the TSTInfo field, unless stated differently by the signature validation constraints. If all the checks end successfully, the process shall go to the next step. Otherwise the process shall return the indication INDETERMINATE with the sub-indication TIMESTAMP_ORDER_FAILURE.
- 5) Handling Time-stamp delay: If the signature contains a signature time-stamp token and the validation constraints specify a time-stamp delay:
 - a) If no signing-time property/attribute is present, the process shall return the indication *INDETERMINATE* with the sub-indication *SIG_CONSTRAINTS_FAILURE*.

- b) If a signing-time property/attribute is present, the process shall check that the claimed time in the attribute plus the time-stamp delay is after the best-signature-time. If the check is successful, the process shall go to the next step. Otherwise, the process shall return the indication *INDETERMINATE* with the sub-indication *SIG_CONSTRAINTS_FAILURE*.
- 6) If step 2 returned the indication *INDETERMINATE* with the sub-indication *TRY_LATER*: the building block shall run the Revocation Freshness Checker (clause 5.2.5) with the revocation status information returned in step 2, the certificate for which the revocation status is being checked and best-signature-time. If the checker returns *PASSED*, the building block shall go to the next step. Otherwise, the building block shall return the indication *INDETERMINATE*, the sub-indication *TRY_LATER* and, if returned from the Revocation Freshness Checker, the suggestion for when to try the validation again.
- 7) The SVA shall perform the Signature Acceptance Validation process as per clause 5.2.8 with the following inputs:
 - a) The Signed Data Object(s).
 - b) best-signature-time as the validation time parameter.
 - c) The Cryptographic Constraints.
- NOTE 5: This check has been performed already in step 2 as part of basic signature validation for current time but is repeated here for the earliest time the signature is known to have existed to e.g. check if the algorithms were reliable at that time. Signature elements constraints have already been dealt with in step 2 and need not be rechecked.
- 8) If the signature acceptance validation process returns *PASSED*, the SVA shall go to the next step. Otherwise, the SVA shall return the indication and sub-indication returned by the Signature Acceptance Validation Process.
- 9) Data extraction: the process shall return the success indication *PASSED*, the certificate chain obtained in step 2 and best-signature-time.
 - In addition, the process should return additional information extracted from the signature and/or used by the intermediate steps.
 - In particular, the process should return intermediate results such as the validation results of any signature time-stamp token.
- NOTE 6: What the DA does with this information is out of the scope of the present document.
- NOTE 7: In the algorithm above, the signature-time-stamp protects the signature against the revocation of the signing certificate (step 4-a) but not against expiration. The latter case can require validating the signing certificate in the past (see clause 5.6) because not all CAs provide revocation data for expired certificates or are willing to revoke certificates after expiration.

5.6 Validation process for Signatures providing Long Term Availability and Integrity of Validation Material

5.6.1 Introduction

This clause describes a validation process for Signatures providing Long Term Availability and Integrity of Validation Material.

- NOTE 1: This is in particular useful in the case where revocation information and proofs of existence are available, but not as part of a Signature providing Long Term Availability and Integrity of Validation Material. The SVA then takes such additional evidences as input, in addition to the Basic Signature to validate.
- NOTE 2: Such a validation can be done off-line when all required validation material is available within the signature and local configuration.

The process builds on the building blocks described in clause 5.2 and the additional building blocks defined in clause 5.6.2.

5.6.2 Additional building blocks

5.6.2.1 Past certificate validation

5.6.2.1.1 Description

This process validates a certificate at a date/time which can be in the past. This may become necessary in the long term validation settings when a compromising event (for instance, expiration of the end-entity certificate) prevents the traditional certificate validation algorithm (see clause 5.2.6) from asserting the validation status of a certificate (for instance, in case the end-entity certificate is expired at the current time, the traditional validation algorithm returns the indication *INDETERMINATE* with the sub-indication *OUT_OF_BOUNDS_NO_POE* due to the step 5 of the processing in clause 5.2.6).

The rationale of the algorithm described below can be summarized in the following: if a certificate chain has been useable to validate a certificate at some date/time in the past, the same chain can be used at the current time to derive the same validity status, provided each certificate in the chain satisfies one of the following:

- a) The revocation status of the certificate can be ascertained at the current time (typically, if the certificate is not yet expired and appropriate revocation status information is obtained at the current time).
- b) The revocation status of the certificate can be ascertained using "old" revocation status information such that the certificate (respectively the revocation status information) is proven to having existed at a date in the past when the issuer of the certificate (respectively the revocation status information) was still considered reliable and under control of its signing key.

The past certificate validation process will slide the validation time from the current time to some date in the past each time it encounters a certificate proven to be revoked, a cryptographic constraints failure or a freshness failure. (see the Validation Time Sliding process in clause 5.6.2.2). In addition to the certificate chain, the process outputs the last value of validation time associated with the target certificate (the certificate to validate) which is a point in time when the signing certificate is valid and the chain can be validated corresponding to the selected model (chain model or shell model). Any object signed with the target certificate and proven to exist before this validation time can be accepted as valid. This assertion is the basis of the past validation processes presented in the next clauses.

5.6.2.1.2 Input

Table 23: Inputs to past certificate validation building block

Input	Requirement
Signature or time-stamp token	Mandatory
Target certificate	Mandatory
X.509 Validation Parameters including set of trust anchors	Mandatory
A set of POEs	Mandatory
Certificate Validation Data	Mandatory
X.509 Validation Constraints	Optional
Cryptographic Constraints	Optional

5.6.2.1.3 Output

Table 24: Outputs of past certificate validation building block

Indication	
PASSED + validation time + certificate chain	
INDETERMINATE	NO_CERTIFICATE_CHAIN_FOUND
	NO_POE
	CHAIN_CONSTRAINTS_FAILURE

5.6.2.1.4 Processing

- 1) The building block shall build a new prospective certificate chain that has not yet been evaluated.
 - a) If no new chain can be built, the building block shall return the current status and the last chain built or, if no chain was built, the indication INDETERMINATE with the sub-indication NO_CERTIFICATE_CHAIN_FOUND.
 - b) Otherwise, the building block shall go to the next step.
- 2) The building block shall run the Certification Path Validation of IETF RFC 5280 [1], clause 6.1, with the following inputs: the prospective certificate chain built in the previous step, the trust anchor used in the previous step, the X.509 parameters provided in the inputs and either:
 - i) when the validation policy requires to use the shell model, a date from the intersection of the validity intervals of all the certificates in the prospective certificate chain; or
 - when the validation policy requires to use the chain model, a date from the validity of the signer's certificate.

The validation shall not include revocation checking:

- a) If the certificate path validation returns *PASSED*, the building block shall go to the next step.
- b) If the certificate path validation returns a failure indication, the building block shall set the current status to INDETERMINATE/CERTIFICATE_CHAIN_GENERAL_FAILURE and shall go to step 1.
- 3) The building block shall perform the validation time sliding process as per clause 5.6.2.2 with the following inputs: the prospective chain, the set of POEs, the set of certificate validation data and the cryptographic constraints. If it outputs a success indication, the building block shall go to the next step. Otherwise, the building block shall set the current status to the returned indication and sub-indication and shall go back to step 1.
- 4) The building block shall apply the X.509 validation constraints to the chain. If the chain does not match these constraints, the building block shall set the current status to INDETERMINATE/CHAIN_CONSTRAINTS_FAILURE and shall go to step 1.
- 5) The building block shall return the current status. If the current status is *PASSED*, the building block shall also return the certificate chain as well as the calculated validation time returned in step 3.

5.6.2.2 Validation time sliding process

5.6.2.2.1 Description

This building block slides the validation time from the current-time to some date in the past each time it encounters a certificate proven to be revoked, a cryptographic constraints failure or a freshness failure.

The process outputs the last value of validation time associated with the target certificate (the certificate to validate) which is a point in time when the signing certificate is valid and the chain can be validated corresponding to the selected model (chain model or shell model).

5.6.2.2.2 Input

Table 25: Inputs to the validation time sliding building block

Input	Requirement
A prospective certificate chain	Mandatory
A set of POEs	Mandatory
Certificate Validation Data	Mandatory
Cryptographic constraints	Optional
X.509 validation constraints	Optional

5.6.2.2.3 Output

Table 26: Outputs of the validation time sliding building block

	Indication
PASSED + validation time	
INDETERMINATE NO_POE	

5.6.2.2.4 Processing

1) The building block shall initialize control-time to the current date/time.

NOTE 1: Control-time is an internal variable that is used within the algorithms and not part of the core results of the validation process.

- 2) For each certificate in the chain starting from the first certificate (the certificate issued by the trust anchor):
 - a) The building block shall select revocation status information from the certificate validation data provided satisfying the following:
 - The revocation status information is consistent with the rules conditioning its use to check the revocation status of the considered certificate. In the case of a CRL, it shall satisfy the checks specified in IETF RFC 5280 [1], clause 6.3; and
 - The issuance date of the revocation status information is before control-time.

If at least one revocation status information is found, the building block shall go to the next step. If there is no such information, the building block shall return the indication *INDETERMINATE* with the sub-indication *NO_POE*.

- b) For each of the revocation status information found in the previous step, the building block shall perform the following steps:
 - i) If the set of POEs contains a proof of existence of the certificate and the revocation status information at (or before) control-time, the building block shall go to step ii. Otherwise, the building block shall continue with the next revocation status information. If there are no more revocation status information to consider, the building block shall return the indication INDETERMINATE with the sub-indication NO_POE.
 - ii) The update of the value of control-time is as follows:
 - If the certificate is marked as revoked in the revocation status information and:
 - o when the validation policy requires to use the shell model; or
 - when the validation policy requires to use the chain model and the revocation reason is key compromise or unknown;

the building block shall set control-time to the revocation time.

- If the certificate is not marked as revoked, the building block shall run the Revocation Freshness Checker with the used revocation information status, the certificate for which the revocation status is being checked and the control-time. If it returns *FAILED*, the building block shall set control-time to the issuance time of the revocation status information. Otherwise, the building block shall not change the value of control-time.
- iii) The building block shall apply the cryptographic constraints to the certificate and the revocation status information against the control-time. If the certificate (or the revocation status information) does not match these constraints, the building block shall set control-time to the latest time up to which the listed algorithms were all considered reliable.
- c) The building block shall continue with the next certificate in the chain or, if no further certificate exists, the building block shall return the status indication *PASSED* and the calculated control-time.

- NOTE 2: In step 1, initializing control-time with current date/time assumes that the trust anchor is still trusted at the current date/time. The algorithm can capture the very exotic case where the trust anchor is broken (or becomes untrusted for any other reason) at a known date by initializing control-time to this date/time.
- NOTE 3: The rationale of step 2-a) is to check that the revocation status information is "in-scope" for the given certificate. In other words, the rationale is to check that the revocation status information is reliable to be used to ascertain the revocation status of the given certificate. For instance, this includes the fact the certificate is not expired at the issuance date of the revocation status information, unless the issuing CA states that it issues revocation information status for expired certificates (for instance, using the CRL extension expiredCertOnCRL).
- NOTE 4: If the certificate (or the revocation status information) was authentic, but the signature has been faked exploiting weaknesses of the algorithms used, this is assumed only to be possible after the date the algorithms are declared to be no longer acceptable. Therefore, the owner of the original key pair is assumed to having been under control of his key up to that date. This is the rationale of sliding control-time in step 2-b-iii).
- NOTE 5: For more readability, the algorithm above implicitly assumes that the revocation information status is signed by the certificate's issuer, which is the most traditional revocation setting but not the only one. The same algorithm can be adapted to the cases where the revocation information status has its own certificate chain by applying the control-time sliding process to this chain, which would output a control-time to be compared to the control-time associated to the certificate.
- NOTE 6: When all the certificates in the chain can be validated at the current time, the control-time never slides and the current time is returned.

5.6.2.3 POE extraction

5.6.2.3.1 Description

This building block derives POEs from a given time-stamp. Assumptions:

- The time-stamp validation has returned *PASSED*.
- The cryptographic hash function used in the time-stamp (*messageImprint.hashAlgorithm*) is considered reliable at current time or, if this is not the case, a PoE for that time-stamp exists for a time when the hash function has still been considered reliable.

In the simple case, a time-stamp gives a POE for each data item protected by the time-stamp at the generation date/time of the token.

EXAMPLE: A time-stamp on the signature value gives a POE of the signature value at the generation date/time of the time-stamp.

A time-stamp can also give an indirect POE when it is computed on the hash value of some data instead of the data itself. A POE for DATA at T_1 can be derived from the time-stamp:

- If there is a POE for h(DATA) at a date T_1 , where h is a cryptographic hash function and DATA is some data (e.g. a certificate);
- if h is asserted in the cryptographic constraints to be trusted until at least a date T after T₁; and
- if there is a POE for *DATA* at a date T after T₁.

5.6.2.3.2 Input

Table 27: Inputs to the POE extraction building block

Input	Requirement
Signature	Mandatory
An attribute with a time-stamp token	Mandatory
A set of POEs	Mandatory (but may be empty)

5.6.2.3.3 Output

The POE extraction process shall return a set of POEs that may be an empty set.

5.6.2.3.4 Processing

- 1) The building block shall determine the set *S* of references to objects and objects that are part of the signature and are protected by the time-stamp.
- 2) If any of the objects in the set *S* contains other objects that are not yet contained in the set *S* and that can be used in signature validation, the building block shall add them to the set *S*.

EXAMPLE: Such objects can be a PAdES Document Security Store or signed data like a PAdES Signed Data element.

- 3) The building block shall initialize the set *P* of POE with an empty set.
- 4) For each reference to objects contained in the set *S* where the reference contains a hash value of the referenced object O and the cryptographic hash function h is asserted in the cryptographic constraints to be trusted until at least a date after the time of the generation of the timestamp (named T1):
 - a) The building block shall add to P a POE for the hash value h(O) of the object O at T1.
 - b) If the set of POEs includes a POE for an object O at a date/time T after T1, the building block shall add to P a POE for O at T1.
- 5) For each object contained in *S*, the building block shall add to *P* a POE for that object at T1.
- 6) The building block shall return the set *P* of POEs.

5.6.2.4 Past signature validation building block

5.6.2.4.1 Description

This building block is used when validation of a signature (or a time-stamp token) fails at the current time with an *INDETERMINATE* status such that the provided proofs of existence may help to go to a determined status.

5.6.2.4.2 Input

Table 28: Inputs to the past signature validation building block

Input	Requirement
Signature	Mandatory
The current time status indication/sub-indication	Mandatory
Target certificate	Mandatory
X.509 Validation Parameters	Mandatory
A set of POEs	Mandatory
Certificate Validation Data	Optional
X.509 Validation Constraints	Optional
Cryptographic constraints	Optional

5.6.2.4.3 Output

This process shall output an indication/sub-indication, which is either the same as the current time indication/sub-indication given in the inputs or one of the following: *PASSED*, *FAILED or INDETERMINATE/NOT_YET_VALID*.

5.6.2.4.4 Processing

The building block shall perform the past certificate validation process with the following inputs: the signature, the target certificate, the X.509 validation parameters, certificate validation data, X.509 validation constraints, cryptographic constraints and the set of POEs. If it returns *PASSED/validation time*, the building block shall go to the next step. Otherwise, the building block shall return the current time status and sub-indication with an explanation of the failure.

- 2) If there is a POE of the signature value at (or before) the validation time returned in the previous step:
 - If current time indication/sub-indication is *INDETERMINATE/REVOKED_NO_POE* the building block shall return *PASSED*.
 - If current time indication/sub-indication is *INDETERMINATE/REVOKED_CA_NO_POE* and there is a POE for the revocation information of the signer certificate at (or before) the revocation time of the CA certificate, the building block shall return *PASSED*. Otherwise, the building block shall return with the indication *INDETERMINATE* and the sub-indication *REVOKED_CA_NO_POE*
 - If current time indication/sub-indication is INDETERMINATE/OUT OF BOUNDS NO POE:
 - a) If best-signature-time (lowest time at which there exists a POE for the signature value in the set of POEs) is before the issuance date of the signing certificate (notBefore field), the building block shall return the indication *INDETERMINATE* with the sub-indication NOT YET VALID.
 - b) If best-signature-time (lowest time at which there exists a POE for the signature value in the set of POEs) is after the issuance date and before the expiration date of the signing certificate, the building block shall return the status indication *PASSED*.
- 3) If current time indication/ sub-indication is INDETERMINATE/CRYPTO_CONSTRAINTS_FAILURE_NO_POE and for each algorithm (or key size) in the list concerned by the failure, there is a POE for the material that uses this algorithm (or key size) at a time before the time up to which the algorithm in question was considered secure, the building block shall return the status indication PASSED.

In all other cases, the building block shall return the current time indication/sub-indication together with an explanation of the failure.

5.6.3 Validation Process for Signatures providing Long Term Availability and Integrity of Validation Material

5.6.3.1 Description

This process is used for validation of Signatures providing Long Term Availability and Integrity of Validation Material. Several unsigned attributes can be present assisting in achieving long-term preservation and availability:

- Time-stamp(s) on the signature value (Signature with Time);
- Time-stamp(s) on the references of validation data;
- Time-stamp(s) on the references of validation data, the signature value and the signature time-stamp;
- Attributes with the values of validation data; or
- Attributes with references to validation data.
- Archive time-stamp(s) on the whole signature except the last archive time-stamp; or
- Evidence Records on part or the whole signature.

The DA may provide to the SVA an initial set of POEs proving the existence of elements used in validation. The structure or format of these POEs are implementation dependent.

EXAMPLE: Such POEs can be provided by the DA for signatures, certificates or time-stamps and can be derived from external archival systems and other sources. POEs for CAs can be extracted from Trusted Lists.

5.6.3.2 Input

Table 29: Inputs to the long term validation process

Input	Requirement
Signed data object	Mandatory
Signer's Document (s) or hash of SD(s)	Optional
Trust anchor list (e.g. TSL)	Optional
Signature Validation Policies	Optional
Local configuration	Optional
A set of POEs	Optional
Signing Certificate	Optional
Evidence Records	Optional
Certificate Validation Data	Optional

5.6.3.3 Output

The main output of this signature validation process shall be a status indicating the validity of the signature. This status may be accompanied by additional information (see clause 5.1.3).

5.6.3.4 Processing

- 1) If there is one or more Evidence Records (ERs):
 - a) The process shall take the first ER that was not yet processed.
 - b) The process shall verify this ER according to IETF RFC 4998 [i.9] or IETF RFC 6283 [i.10] taking into account the following additional requirements when validating a time-stamp token at the time of the following Archive Timestamp:
 - i) Before validating a time-stamp the process shall extract POEs (as per clause 5.6.2.3) of the time-stamp within the next Archive timestamp and initialize the set of temporary POEs with the extracted POEs.
 - ii) The past signature validation process for the signature of the time-stamp token as per clause 5.6.2.4 shall be used with the following inputs: the time-stamp, the TSA's certificate, the X.509 validation parameters, the X.509 validation constraints, the cryptographic constraints, certificate validation data and the set of POEs available so far, and the set of temporary POEs.
 - iii) If step ii) results in *PASSED* the process shall continue the ER validation, otherwise the building block shall fail with the status indication and sub-indication returned from the past signature validation process.
- NOTE 1: The usage of the temporary POEs set is justified by the fact that the validation algorithm within IETF RFC 4998 [i.9] or IETF RFC 6283 [i.10] starts with the earliest time-stamp. But since it fails as soon as one time-stamp within the ER is not valid, it is assumed there is a POE for the validation material covered be the next time-stamp even if this time-stamp was not yet validated before.
 - c) If step b found the ER to be valid, the process shall add a POE for every object covered by the ER at signing time value of the initial archive time-stamp.
 - d) If all ERs have been validated, the process shall continue with step 2.
 - e) The process shall continue with step 1a.
- NOTE 2: An ER proves that a data object existed and has not been changed from the time of the initial time-stamp token within the first archive time-stamp. The details of what data objects are actually covered by the ER need to be clearly identified in the documents that specify how to use ERs in AdES signatures for achieving long term availability and integrity of validation data.

- EXAMPLE 1: IETF RFC 4998 [i.9] specifies, in its Appendix A, how to add ERs to CMS [i.8] signed data. In terms of what the ER actually covers, this appendix defines two alternatives:
 - The CMS object as a whole (the CMS contentInfo field and all its contents). In this case, the ER is a POE for the contentInfo and all its contents.
 - The CMS object and the signed content as separated objects. In this case, the ER is a POE for the contentInfo and all its contents, and also for the signed content. This is particularly suitable for detached CMS signatures.
- 2) The SVA shall add a POE for each object in the signature at the current time to the set of POEs.
- NOTE 3: The set of POE in the input may have been initialized from external sources (e.g. provided from an external archiving system). These POEs are used without additional processing.
- 3) The SVA shall perform the Validation process for Signatures with Time and Signatures with Long-Term Validation Material as per clause 5.5 with all the inputs, including the processing of any signed attributes as specified.
 - If the signature does not contain any attributes for long term availability and integrity of validation material, the process shall return the indication/sub-indication and information returned by the Validation process for Signatures with Time and Signatures with Long-Term Validation Material. Additional information should be included indicating that only the signature-with-time-validation process has been performed.
- EXAMPLE 2: attributes for long-term availability and integrity of validation material are archive time-stamp, an ER or a DocumentTimeStamp in PAdES.
 - If the Validation process for Signatures with Time and Signatures with Long-Term Validation Material returned *PASSED*:
 - If there is no validation constraint mandating the validation of the attributes for long-term availability and integrity of validation material, the SVA shall return the indication *PASSED*.
 - Otherwise, the SVA shall go to step 4.
 - If the Validation process for Signatures with Time and Signatures with Long-Term Validation Material returned one of the following indications/sub-indications: INDETERMINATE/REVOKED_NO_POE, INDETERMINATE/REVOKED_CA_NO_POE, INDETERMINATE/OUT_OF_BOUNDS_NO_POE or INDETERMINATE/CRYPTO_CONSTRAINTS_FAILURE_NO_POE, the long-term validation process shall go to the next step.
 - In all other cases, the process shall return the indication/sub-indication and information returned by the Validation process for Signatures with Time and Signatures with Long-Term Validation Material.
- NOTE 4: Validation is continued in the cases INDETERMINATE/REVOKED_NO_POE, INDETERMINATE/REVOKED_CA_NO_POE, INDETERMINATE/OUT_OF_BOUNDS_NO_POE and INDETERMINATE/ CRYPTO_CONSTRAINTS_FAILURE_NO_POE because additional proof of existences can help to go from INDETERMINATE to a determined status.
- NOTE 5: Steps 4 and 5 below are not part of the validation process per se, but are present to collect POEs for steps 6 and 7.
- 4) The process shall add the best-signature-time returned in step 3 as POE for the signature to the set of POEs.
- 5) If there is at least one time-stamp attribute:
 - a) The SVA shall select the newest time-stamp that has not been processed and shall perform the time-stamp validation, as per clause 5.4.
 - b) If *PASSED* is returned and the cryptographic hash function used in the time-stamp (*messageImprint.hashAlgorithm*) is considered reliable at the generation time of the time-stamp, the SVA shall perform the POE extraction process (clause 5.6.2.3) with the signature, the time-stamp and the cryptographic constraints as inputs. The SVA shall add the returned POEs to the set of POEs.

c) If the output of the validation is *INDETERMINATE/REVOKED_NO_POE*, *INDETERMINATE/REVOKED_CA_NO_POE*, *INDETERMINATE/OUT_OF_BOUNDS_NO_POE* or *INDETERMINATE/CRYPTO_CONSTRAINTS_FAILURE_NO_POE*, the SVA shall perform past signature validation process (as per clause 5.6.2.4) with the following inputs: the time-stamp, the indication/sub-indication returned by the time-stamp validation process in step 5a, the TSA's certificate, the X.509 validation parameters, X.509 validation constraints, cryptographic constraints, certificate validation data and the set of POEs.

If it returns *PASSED* and the cryptographic hash function used in the time-stamp is considered reliable at the generation time of the time-stamp, the SVA shall perform the POE extraction process (clause 5.6.2.3) and shall add the returned POEs to the set of POEs, and shall continue with step 5a using the next time-stamp attribute.

- d) In all other cases:
 - If no specific constraints mandating the validity of the attribute are specified in the validation constraints, the SVA shall ignore the attribute and shall continue with step 5 using the next time-stamp attribute.
 - Otherwise, the process shall fail with the returned indication/sub-indication and associated explanations.
- e) If all time-stamp attributes have been processed, the SVA shall continue with step 6. Otherwise, the SVA shall continue with step 5a.
- 6) Past signature validation: the SVA shall perform the past signature validation process (as per clause 5.6.2.4) with the following inputs: the signature, the status indication/sub-indication returned in step 3, the signing certificate, the X.509 validation parameters, certificate validation data, X.509 validation constraints, cryptographic constraints and the set of POEs. If it returns *PASSED*, the SVA shall go to the next step. Otherwise, the SVA shall return the indication/sub-indication and associated explanations returned from the past signature validation process.
- 7) The SVA shall determine from the set of POEs the earliest time the existence of the signature can be proven.
- 8) The SVA shall perform the Signature Acceptance Validation process as per clause 5.2.8 with the following inputs:
 - a) The Signed Data Object(s).
 - b) The time determined in step 7 as the validation time parameter.
 - c) The Cryptographic Constraints.
- NOTE 6: This check has been performed already in step 3 as part of basic signature validation for current time but is repeated here for the earliest time the signature is known to have existed to e.g. check if the algorithms were reliable at that time. Signature elements constraints have already been dealt with in step 2 and need not be rechecked.

If the signature acceptance validation process returns *PASSED*, the SVA shall go to the next step. Otherwise, the SVA shall return the indication and sub-indication returned by the Signature Acceptance Validation Process.

9) Data extraction: the SVA shall return the success indication *PASSED*. In addition, the SVA should return additional information extracted from the signature and/or used by the intermediate steps. In particular, the SVA should return intermediate results such as the validation results of any time-stamp token.

NOTE 7: What the DA does with this information is out of the scope of the present document.

Annex A (informative): Validation examples

A.1 General remarks and assumptions

This clause gives some examples that aim at helping to better understand the signature validation algorithm presented in the normative part of the present document.

- While validating a Signature with Time is specified in a separate clause (see clause 5.5), this has been done only to keep this special case simple. It would have been perfectly possible to use the long-term validation process also for Signature with Time. In the examples, this distinction is ignored and only the logic behind the algorithm is presented as applicable to the examples chosen.
- These examples also assume that basic checks like cryptographic or format checks succeed. The focus is on examples showing how the fundamental properties of an AdES signature, proving the existence of certain objects at certain times, help to validate signatures from the past.
- For all validation examples, the following assumptions are made:
 - The signing certificate can be identified, as it is provided within the signature.
 - There are no specific constraints on the validation process unless noted otherwise.
 - A valid path to a trust anchor can be built for all certificates used unless noted otherwise.
 - Only the signature is needed as an input unless noted otherwise.
 - The syntax/format of all elements is correct.
 - All required elements are present.
 - Time-stamps and signatures have been calculated over the right data.
 - No other similar basic flaws exist, unless noted otherwise.

A.2 Symbols



Figure A.1: Symbols used in examples

Figure A.1 shows the symbols used in the following graphics.

A.3 Example 1: Revoked certificate

A.3.1 Introduction

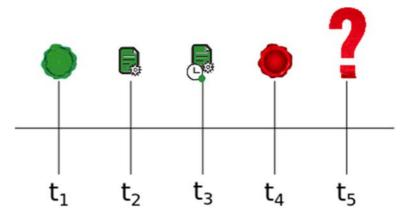


Figure A.2: Revoked Certificate Example

In this example, a simple case is shown where a certificate is revoked before subsequent validation of a signature. Figure A.2 shows the timeline for the relevant events:

- At time t1 the certificate is issued.
- At time t2 the signature is created using the certificate.
- At time t3 a signature time-stamp is created (Signature with Time).
- At time t4 the certificate is revoked.
- At time t5 validation of the certificate is tried.
- All other certificates used in the process are assumed to being still valid.

A.3.2 Basic signature validation

Expected result	INDETERMINATE/REVOKED_NO_POE
Rationale	The Basic Signature validation algorithm does not process the signature-time-stamp attribute
	and hence cannot ascertain whether the signing time is before the revocation date. Hence, the
	validity status is indeterminate.

The validation algorithm defined in clause 5.3 proceeds as follows:

- The identification of the signing certificate succeeds by assumption.
- The initialization of the validation constraints and parameters succeeds by assumption.
- The validation of the signing certificate returns *INDETERMINATE/REVOKED_NO_POE* since the signing certificate has been revoked.

The algorithm terminates with $INDETERMINATE/REVOKED_NO_POE$ which is expected and correct.

A.3.3 Validating a Signature with Time

Expected result	TOTAL-PASSED
	The status goes from INDETERMINATE/REVOKED_NO_POE (using the basic validation algorithm) to TOTAL-PASSED because the Signature with Time validation algorithm processes the signature time-stamp attribute and finds that the signing time lies before the revocation date.

The validation algorithm for signatures with time defined in clause 5.5 proceeds as follows:

- The set of signature time-stamp tokens is initialized to the single time-stamp present in the signature (step 1).
- Best-signature-time is set to current time (step 1).
- The Basic Signature validation is performed. As shown before, this returns *INDETERMINATE/REVOKED_NO_POE*, and the rest of the algorithm can be run, since existing time-stamps can still allow to verify the signature.
- The verification (step 3-a) of the message imprint of the time-stamp succeeds by assumption.
- The Time-stamp token validation (step 3-b) is performed as per clause 5.4 for verifying the time-stamp.
- The Basic Signature validation of the signature on the time-stamp token succeeds, since the certificate of the TSA has neither expired nor been revoked by assumption.
- Since the previous step returned *TOTAL-PASSED*, the signature has been created before the time-stamp and the best-signature-time is set to the time of the time-stamp (step 4-b).
- Step 4-a compares this best signature time with the revocation date of the certificate. Since the certificate has been revoked only after the time-stamp has been generated, the process continues with step 4-d.
- The coherence of the time values is checked and found to be ok (step 4-c).
- No constraints on time-stamp delay exist (step 5), so the process skips to the next step.
- The process returns *TOTAL-PASSED* and returns the validation report generated to the DA (step 6).

A.3.4 Example 2: Revoked CA certificate

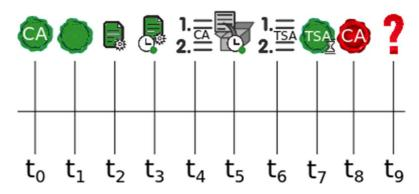


Figure A.3: Revoked CA Certificate

This is a slightly more complex case, where the CA certificate that issued the signing certificate has been revoked. Figure A.3 shows the timeline for the relevant events:

- At time t0 the CA certificate is issued by another CA.
- At time t1 the signing certificate is issued by that CA.
- At time t2 the signature is created using the certificate.
- At time t3 a signature time-stamp is created (Signature with Time).
- At time t4 CRLs were issued by the CA that issued the signing certificate.
- At time t5 a Signatures providing Long Term Availability and Integrity of Validation Material is created and an archive time-stamp produced.

- 67
- At time t6 CRLs were issued for the certificate of the Time-Stamping Authority that issued the signature time-stamp.
- At time t7 the certificate of the Time-Stamping Authority that issued the signature time-stamp expires.
- At time t8 the CA certificate is revoked.
- At time t9 validation of the certificate is tried.
- All other certificates used in the process are assumed to being still valid.

It is assumed that the TSA certificate has been issued by a different authority than the CA certificate.

A.3.5 Basic signature validation

Expected result	INDETERMINATE/REVOKED_CA_NO_POE
Rationale	The algorithm for Basic Signatures does not handle the LTV attributes.

The validation algorithm defined in clause 5.3 proceeds as follows:

- The identification of the signing certificate succeeds by assumption.
- The initialization of the validation constraints and parameters succeeds by assumption.
- The validation of the signing certificate returns INDETERMINATE/REVOKED_CA because the CA certificate
 has been revoked.

The algorithm terminates here with INDETERMINATE/REVOKED_CA_NO_POE, which is expected and correct.

A.3.6 Validation of a Signature with Time

Expected result	INDETERMINATE/REVOKED_CA_NO_POE			
Rationale	The algorithm for signatures with time does not handle the LTV attributes. The			
	signature-time-stamp attribute protects only the signature value and the signing certificate but			
	does not help when an intermediary CA is revoked.			

The validation process defined in clause 5.5 proceeds as follows:

- The set of signature time-stamp tokens is initialized to the single signature time-stamp token present in the signature.
- Best-signature-time is set to current time.
- The validation process for Basic Signatures is performed and returns *INDETERMINATE/REVOKED_CA_NO_POE*.
- Since the signature validation did not report *TOTAL-PASSED* nor *INDETERMINATE/REVOKED_NO_POE* nor *INDETERMINATE/OUT_OF_BOUNDS*, the algorithm terminates with *INDETERMINATE/REVOKED_CA_NO_POE*.

A.3.7 Long-Term Validation

The Long-Term Validation Algorithm is applied.

Expected result	TOTAL-PASSED
Rationale	INDETERMINATE turns into TOTAL-PASSED due to the archive time-stamp, which was
	produced at t5 before any compromising event.

The process starts in clause 5.6.3:

• *POE initialization (step 1)*: the POE is initialized with all objects:

Content	Exists at time
The signature	t9
The signing certificate (and other certificates required to form a chain to a trust anchor)	t9
Revocation Information for the signing certificate (as well as for all certificates required to form	t9
a chain to a trust anchor)	
The signature time-stamp	t9
The TSA certificate related to the signature time-stamp (and other certificates required to form	t9
a chain to a trust anchor)	
Revocation Information for that TSA certificate (as well as for all certificates required to form a	t9
chain to a trust anchor)	
The archive time-stamp	t9
The TSA certificate related to the archive time-stamp (and other certificates required to form a	t9
chain to a trust anchor)	
Revocation Information for that TSA certificate (as well as for all certificates required to form a	t9
chain to a trust anchor)	

- There is no evidence record, so step 1 is skipped.
- A first set of POEs is created using all the objects in the signature.
- The validation process for Signatures with time returns INDETERMINATE/REVOKED_CA_NO_POE. The process continues as existing time-stamps can still allow verifying the signature.
- The Time-stamp token validation (step 4) is performed as per clause 5.4 for verifying the archive time-stamp:
 - Basic signature validation of the signature on the archive time-stamp token succeeds, since the certificate of the TSA that has produced that time-stamp token has neither expired nor been revoked.
- POEs are extracted at the time of the archive time-stamp (see clause 5.6.2.3) for:
 - The signature.
 - The signing certificate (and other certificates required to form a chain to a trust anchor).
 - Revocation Information for the signing certificate (as well as for all certificates required to form a chain to a trust anchor).
 - The signature time-stamp.
 - The TSA certificate related to the signature time-stamp (and other certificates required to form a chain to a trust anchor).

It results in the following set of POEs:

Content	Exists at time
The signature	t5
The signing certificate (and other certificates required to form a chain to a trust anchor)	t5
Revocation Information for the signing certificate (as well as for all certificates required to	t5
form a chain to a trust anchor)	
The signature time-stamp	t5
The TSA certificate related to the signature time-stamp (and other certificates required to	t5
form a chain to a trust anchor)	
Revocation Information for that TSA certificate (as well as for all certificates required to form	t5
a chain to a trust anchor)	
The archive time-stamp	t9
The TSA certificate related to the archive time-stamp (and other certificates required to form	t9
a chain to a trust anchor)	
Revocation Information for that TSA certificate (as well as for all certificates required to form	t9
a chain to a trust anchor)	

- Step 4c: the time-stamp validation process is performed (clause 5.4):
 - The Basic Signature validation of the signature on the time-stamp token returns *INDETERMINATE/OUT_OF_BOUNDS_NO_POE*, since the certificate of that TSA has expired.

- Since this step returned *INDETERMINATE/OUT_OF_BOUNDS_NO_POE*, the past signature validation process for the time-stamp is performed (see clause 5.6.2.4):
 - The past certificate validation for the TSA certificate is performed:
 - The prospective chain can be built (all information is present in the archive).
 - Since the TSA-certificate has only expired, path validation, at a point in time where the TSA-certificate was not yet expired, succeeds.
 - The validation-time sliding process is performed with the following inputs: the prospective chain and the set of POEs.
 - Control-time is current time.
 - Revocation objects for the TSA-certificate are in the set of POE.
 - Proof of existence of the relevant objects exists at t5.
 - The revocation object is assumed not to be fresh and thus the control-time is set to the time this revocation object has been created (t7).
 - The certificate constraints and cryptographic constraints are applied to the chain, and succeed by assumption.
 - *PASSED* and control-time t7 are returned.
 - Since the current time status is *INDETERMINATE/OUT_OF_BOUNDS_NO_POE* and there is a POE for the signature time-stamp at t5 before t7, the past signature validation returns *PASSED*.
- The POE-extraction process is performed for that time-stamp and a new list of POEs is generated.

Content	Exists at time
The signature	t3
The signing certificate (and other certificates required to form a chain to a trust anchor)	t3
Revocation Information for the signing certificate (as well as for all certificates required to form a chain to a trust anchor)	t4
The signature time-stamp	t5
The TSA certificate related to the signature time-stamp (and other certificates required to form a chain to a trust anchor)	t5
Revocation Information for that TSA certificate (as well as for all certificates required to form a chain to a trust anchor)	t5
The archive time-stamp	t9
The TSA certificate related to the archive time-stamp (and other certificates required to form a chain to a trust anchor)	t9
Revocation Information for that TSA certificate (as well as for all certificates required to form a chain to a trust anchor)	t9

- The past signature validation process for the signature is performed:
 - The past certificate validation is performed for the signing certificate:
 - Certificate chain can be built by assumption.
 - Certificate path validation succeeds.
 - The validation time sliding process is performed for the signing certificate:
 - Control-time is current time.
 - A POE exists at the current time for the CA certificate as well as the corresponding revocation info status.
 - Since the CA is revoked at t8, control-time takes this value (assuming that freshness does not apply).

- 70
- Proof of existence of the relevant objects for the signing certificate exists at t3 before t8.
- The revocation object is assumed to be fresh and thus the change control-time is unchanged.
- The certificate constraints and cryptographic constraints are applied to the chain, and succeed by assumption.
- *PASSED* and control-time t8 are returned.
- Since the current time status is *INDETERMINATE/REVOKED_CA_NO_POE* and there is a POE for the signature at t3 before t8, the past signature validation returns *PASSED*.
- The validation algorithm returns a final *TOTAL- PASSED* plus the validation report.

Annex B (informative): Signature Classes and AdES Signatures

This annex maps the signature classes specified in the present document with signature levels specified in the specification of AdES-Formats (ETSI EN 319 122-1 [i.2], ETSI EN 319 122-2 [i.3], ETSI EN 319 132-1 [i.4], ETSI EN 319 132-2 [i.5], ETSI EN 319 142-1 [i.6] and ETSI EN 319 142-2 [i.7]).

AdES-Level		Basic	Signature	Signatures	Signatures
Baseline	Extended	Signature	With Time	with Long-Term Validation Material	providing Long Term Availability and Integrity of Validation Material
CAdES-B-B, XAdES-B-B,	CAdES-E-BES, CAdES-E-EPES XAdES-E-BES, XAdES-E-EPES	×			
PAdES-B-B	PAdES-E-BES, PAdES-E-EPES				
CAdES-B-T, XAdES-B-T, PAdES-B-T	CAdES-E-T, CAdES-E-C, CAdES-E-X, XAdES-E-T, XAdES-E-C, XAdES-E-X		×		
CAdES-B-LT, XAdES-B-LT PAdES-B-LT	CAdES-E-X-L XAdES-E-X-L			×	
CAdES-B-LTA, XAdES-B-LTA PAdES-B-LTA	CAdES-E-A XAdES-E-A PAdES-E-LTV				×

Annex C (informative): Conformance Checking

While signature validation is the process of verifying and confirming that a signature is technically valid, conformance checking determines whether a signature complies with the requirements of a specification or regulation. Thus, signature validation and conformance checking of signatures are independent processes:

- A signature can be valid but not conformant to a certain signature level required.
- A signature can be conformant to a certain signature level but validation returns an INDETERMINATE or TOTAL-FAILED status indication.

Therefore, the signature validation processes described in clauses 5.3, 5.5 and 5.6 do not address the assessment of the conformity of a signature with a specific class, as defined in clause 4.3, or signature level as specified in the specification of AdES-Formats (ETSI EN 319 122-1 [i.2], ETSI EN 319 122-2 [i.3], ETSI EN 319 132-1 [i.4], ETSI EN 319 132-2 [i.5], ETSI EN 319 142-1 [i.6] and ETSI EN 319 142-2 [i.7]). Conformity assessment for signature creation and validation applications and procedures is planned to be specified in a Technical Specification. Format-specific conformance testing will be covered in ETSI TS 119 1x4 (which are not yet available).

While conformance checking is in principle orthogonal to signature validation (a signature may be valid, but not conformant), conformance checking can be required by a signature validation policy for specific business contexts. The present document does not address conformance checking however, so implementations conforming to the present document cannot include conformance checking in the status indication. A SVA indicating a *TOTAL-FAILED* or *INDETERMINATE* result just because of a failed conformance check will not be conformant to the present document. Future ETSI deliverables can specifically target conformance checking. Such documents can specify extended functional models to support as well as extended status indications and validation reports. Meanwhile, implementers that want to perform conformance checking together with validation can implement conformance checking according to the following approaches:

- Directly by the DA (independent of checking the validity of the signature) (see figure C.1).
- As part of the signature validation process (see figure C.2).

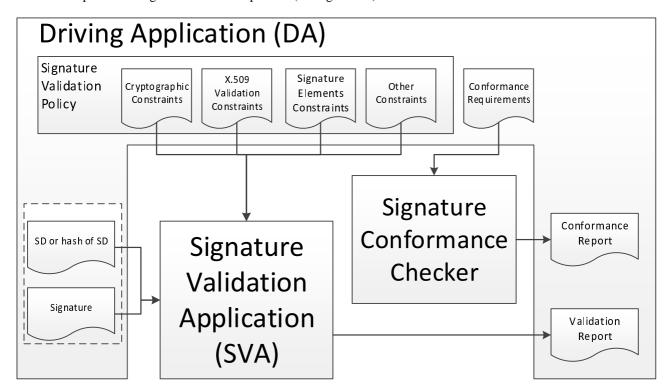


Figure C.1: Conformance Checking independent of Signature Validation

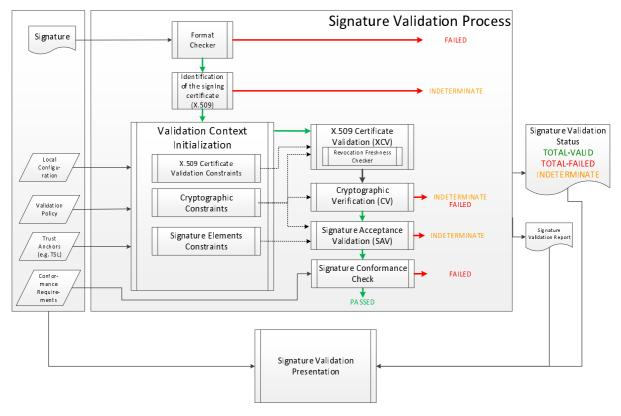


Figure C.2: Conformance Checking as part of Signature Validation

History

Document history					
V1.0.0	July 2015	EN Approval Procedure	AP 20151106:	2015-07-09 to 2015-06-11	
V1.1.0	February 2016	Vote	V 20160429:	2016-02-29 to 2016-04-29	