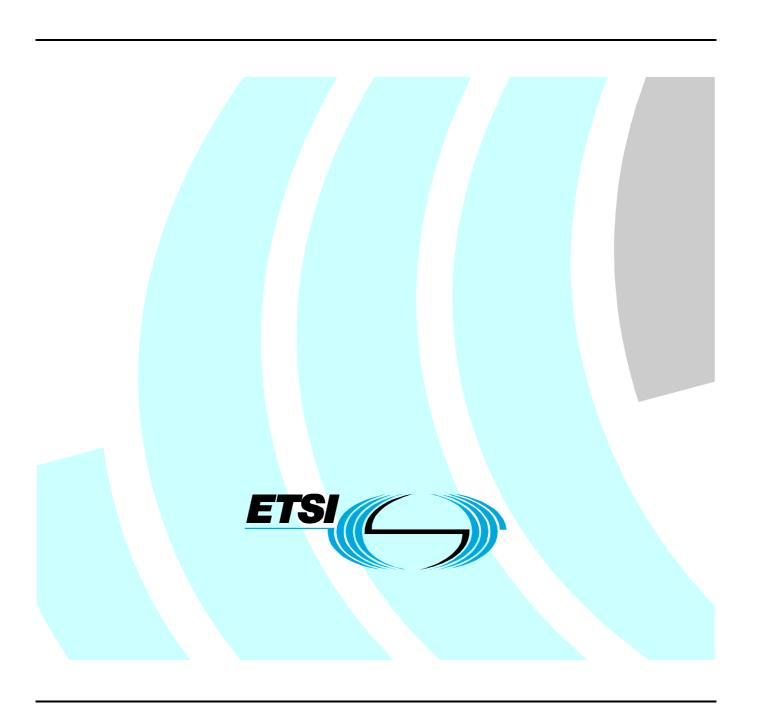
Final draft ETSI EN 300 369-5 V1.3.1 (2002-01)

European Standard (Telecommunications series)

Integrated Services Digital Network (ISDN); Explicit Call Transfer (ECT) supplementary service; Digital Subscriber Signalling System No. one (DSS1) protocol; Part 5: Test Suite Structure and Test Purposes (TSS&TP) specification for the network



Reference

REN/SPAN-130228-5

Keywords

DSS1, ECT, ISDN, network, supplementary service, TSS&TP

ETSI

650 Route des Lucioles F-06921 Sophia Antipolis Cedex - FRANCE

Tel.: +33 4 92 94 42 00 Fax: +33 4 93 65 47 16

Siret N° 348 623 562 00017 - NAF 742 C Association à but non lucratif enregistrée à la Sous-Préfecture de Grasse (06) N° 7803/88

Important notice

Individual copies of the present document can be downloaded from: <u>http://www.etsi.org</u>

The present document may be made available in more than one electronic version or in print. In any case of existing or perceived difference in contents between such versions, the reference version is the Portable Document Format (PDF). In case of dispute, the reference shall be the printing on ETSI printers of the PDF version kept on a specific network drive within ETSI Secretariat.

Users of the present document should be aware that the document may be subject to revision or change of status.

Information on the current status of this and other ETSI documents is available at

http://portal.etsi.org/tb/status/status.asp

If you find errors in the present document, send your comment to: editor@etsi.fr

Copyright Notification

No part may be reproduced except as authorized by written permission. The copyright and the foregoing restriction extend to reproduction in all media.

© European Telecommunications Standards Institute 2002. All rights reserved.

Contents

Intell	ectual Property Rights	4			
Forev	word	4			
1	Scope	5			
2	References				
3	Definitions and abbreviations				
3.1	Definitions				
3.1.1	$oldsymbol{arphi}$				
3.1.2	Definitions related to EN 300 369-1				
3.2	Abbreviations	7			
4	Test Suite Structure (TSS)	8			
5	Test Purposes (TP)	8			
5.1	Introduction	8			
5.1.1	TP naming convention	8			
5.1.2	Source of TP definition	8			
5.1.3	TP structure	9			
5.1.4	Test strategy	9			
5.2	Network TPs for ECT	9			
5.2.1	Network (S/T)	10			
5.2.1.	1	10			
5.2.1.	1.1 Implicit linkage procedures	10			
5.2.1.		16			
5.2.1.	2 Remote user procedures	31			
5.2.2	Network (T)	36			
5.2.2.		36			
5.2.2.	1.1 Mechanism to avoid looping of uncontrolled circuits	36			
5.2.2.	1.2 Call transfer performed by the public ISDN, served user is connected to the private ISDN	37			
5.2.2.2	2 Remote user connected	44			
6	Compliance	45			
7	Requirements for a comprehensive testing service	46			
Anne	ex A (informative): Changes with respect to the previous EN 301 065-5	47			
A.1	Changes with respect to the previous EN 300 369-4 V1.2.4				
A.2					
Histo		47 49			

Intellectual Property Rights

IPRs essential or potentially essential to the present document may have been declared to ETSI. The information pertaining to these essential IPRs, if any, is publicly available for **ETSI members and non-members**, and can be found in ETSI SR 000 314: "Intellectual Property Rights (IPRs); Essential, or potentially Essential, IPRs notified to ETSI in respect of ETSI standards", which is available from the ETSI Secretariat. Latest updates are available on the ETSI Web server (http://webapp.etsi.org/IPR/home.asp).

Pursuant to the ETSI IPR Policy, no investigation, including IPR searches, has been carried out by ETSI. No guarantee can be given as to the existence of other IPRs not referenced in ETSI SR 000 314 (or the updates on the ETSI Web server) which are, or may be, or may become, essential to the present document.

Foreword

This European Standard (Telecommunications series) has been produced by ETSI Technical Committee Services and Protocols for Advanced Networks (SPAN), and is now submitted for the ETSI standards One-step Approval Procedure.

The present document is part 5 of a multi-part deliverable covering the Explicit Call Transfer (ECT) supplementary service; Digital Subscriber Signalling System No. one (DSS1) protocol; as described below:

Part 1: "Protocol specification";

Part 2: "Protocol Implementation Conformance Statement (PICS) proforma specification";

Part 3: "Test Suite Structure and Test Purposes (TSS&TP) specification for the user";

Part 4: "Abstract Test Suite (ATS) and partial Protocol Implementation eXtra Information for Testing (PIXIT) proforma specification for the user";

Part 5: "Test Suite Structure and Test Purposes (TSS&TP) specification for the network";

Part 6: "Abstract Test Suite (ATS) and partial Protocol Implementation eXtra Information for Testing (PIXIT) proforma specification for the network".

Proposed national transposition dates			
Date of latest announcement of this EN (doa):	3 months after ETSI publication		
Date of latest publication of new National Standard or endorsement of this EN (dop/e):	6 months after doa		
Date of withdrawal of any conflicting National Standard (dow):	6 months after doa		

1 Scope

The present document specifies the Test Suite Structure and Test Purposes (TSS&TP) for the Network side of the T reference point or coincident S and T reference point (as defined in ITU-T Recommendation I.411 [7]) of implementations conforming to the stage three standard for the Explicit Call Transfer (ECT) supplementary service for the pan-European Integrated Services Digital Network (ISDN) by means of the Digital Subscriber Signalling System No. one (DSS1) protocol, EN 300 369-1 [1].

A further part of the present document specifies the Abstract Test Suite (ATS) and partial Protocol Implementation eXtra Information for Testing (PIXIT) proforma based on the present document. Other parts specify the TSS&TP and the ATS and partial PIXIT proforma for the User side of the T reference point or coincident S and T reference point of implementations conforming to EN 300 369-1 [1].

2 References

The following documents contain provisions which, through reference in this text, constitute provisions of the present document.

- References are either specific (identified by date of publication and/or edition number or version number) or non-specific.
- For a specific reference, subsequent revisions do not apply.
- For a non-specific reference, the latest version applies.
- [1] ETSI EN 300 369-1 (V1.2.4): "Integrated Services Digital Network (ISDN); Explicit Call Transfer (ECT) supplementary service; Digital Subscriber Signalling System No. one (DSS1) protocol; Part 1: Protocol specification".
- [2] ETSI EN 300 369-2 (V1.2.4): "Integrated Services Digital Network (ISDN); Explicit Call Transfer (ECT) supplementary service; Digital Subscriber Signalling System No. one (DSS1) protocol; Part 2: Protocol Implementation Conformance Statement (PICS) proforma specification".
- [3] ISO/IEC 9646-1: "Information technology Open Systems Interconnection Conformance testing methodology and framework Part 1: General concepts".
- [4] ISO/IEC 9646-2: "Information technology Open Systems Interconnection Conformance testing methodology and framework Part 2: Abstract Test Suite Specification".
- [5] ETSI EN 300 141-2 (V1.2.4): "Integrated Services Digital Network (ISDN); Call Hold (HOLD) supplementary service; Digital Subscriber Signalling System No. one (DSS1) protocol; Part 2: Protocol Implementation Conformance Statement (PICS)proforma specification".
- [6] ETSI EN 300 196-1 (V1.2.2): "Integrated Services Digital Network (ISDN); Generic functional protocol for the support of supplementary services; Digital Subscriber Signalling System No. one (DSS1) protocol; Part 1: Protocol specification".
- [7] ITU-T Recommendation I.411 (1993): "ISDN user-network interfaces Reference configurations".
- [8] ETSI EN 300 403-1: "Integrated Services Digital Network (ISDN); Digital Subscriber Signalling System No. one (DSS1) protocol; Signalling network layer for circuit-mode basic call control; Part 1: Protocol specification [ITU-T Recommendation Q.931 (1993), modified]".
- [9] ITU-T Recommendation I.112 (1993): "Vocabulary and terms for ISDNs".
- [10] ITU-T Recommendation E.164 (1997): "The international public telecommunication numbering plan".
- [11] ITU-T Recommendation I.210 (1993): "Principles of telecommunication services supported by an ISDN and the means to describe them".

6

[12]	ETSI EN 300 403-3 (V1.2.2): "Integrated Services Digital Network (ISDN); Digital Subscriber
	Signalling System No. one (DSS1) protocol; Signalling network layer for circuit-mode basic call
	control; Part 3: Protocol Implementation Conformance Statement (PICS) proforma specification".

[13] ETSI ETS 300 369-5 Integrated Services Digital Network (ISDN); Explicit Call Transfer (ECT) supplementary service; Digital Subscriber Signalling System No. one (DSS1) protocol; Part 5:

Test Suite Structure and Test Purposes (TSS&TP) specification for the network.

[14] ETSI ETS 300 369-6 Integrated Services Digital Network (ISDN); Explicit Call Transfer (ECT) supplementary service; Digital Subscriber Signalling System No. one (DSS1) protocol; Part 6: Abstract Test Suite (ATS) and partial Protocol Implementation eXtra Information for Testing

 $(PIXIT)\ proforma\ specification\ for\ the\ network.$

3 Definitions and abbreviations

3.1 Definitions

For the purposes of the present document, the following terms and definitions apply.

3.1.1 Definitions related to conformance testing

Abstract Test Suite (ATS): Refer to ISO/IEC 9646-1.

Implementation Under Test (IUT): Refer to ISO/IEC 9646-1.

Protocol Implementation Conformance Statement (PICS): Refer to ISO/IEC 9646-1.

PICS proforma: Refer to ISO/IEC 9646-1.

Protocol Implementation eXtra Information for Testing (PIXIT): Refer to ISO/IEC 9646-1.

PIXIT proforma: Refer to ISO/IEC 9646-1.

Test Purpose: Refer to ISO/IEC 9646-1.

3.1.2 Definitions related to EN 300 369-1

Call Held auxiliary state: See EN 300 196-1, clause 7.1.2.

Call Reference (CR): See EN 300 403-1, clause 4.3.

component: See EN 300 196-1, clause 3.1.

Idle auxiliary state: See EN 300 196-1, clause 7.1.2.

Integrated Services Digital Network (ISDN): See ITU-T Recommendation I.112, definition 308.

ISDN number: number conforming to the numbering and structure specified in ITU-T Recommendation E.164

invoke component: See EN 300 196-1, clause 8.2.2.1. Where reference is made to an "xxxx" invoke component, an invoke component is meant with its operation value set to the value of the operation "xxxx".

network: DSS1 protocol entity at the network side of the user-network interface where a T reference point or coincident S and T reference point applies

network (S/T): DSS1 protocol entity at the network side of the user-network interface where a coincident S and T reference point applies

network (**T**): DSS1 protocol entity at the network side of the user-network interface where a T reference point applies (Network connected to Private ISDN)

return error component: See EN 300 196-1, clause 8.2.2.3. Where reference is made to an "xxxx" return error component, an return error component is meant with its operation value set to the value of the operation "xxxx".

return result component: See EN 300 196-1, clause 8.2.2.2. Where reference is made to an "xxxx" return result component, an return result component is meant with its operation value set to the value of the operation "xxxx".

served user: user who invokes the ECT supplementary service

service; telecommunication service: See ITU-T Recommendation I.112, definition 201.

supplementary service: See ITU-T Recommendation I.210, clause 2.4.

3.2 Abbreviations

For the purposes of the present document, the following abbreviations apply:

ATM Abstract Test Method ATS Abstract Test Suite

COLR COnnected Line Restriction

CR Call Reference

CR1 CR for the first call in a TP
CR2 CR for the second call in a TP
CR3 CR for the third call in a TP

DSS1 Digital Subscriber Signalling System No. one

ECT Explicit Call Transfer (Held) Call Held auxiliary state (Idle) Idle auxiliary state

ISDN Integrated Services Digital Network

IUT Implementation under test NO2 Overlap Sending call state

N03 Outgoing Call Proceeding call state

N04 Call Delivered call state
N06 Call Present call state
N07 Call Received call state
N08 Connect Request call state

N09 Incoming Call Proceeding call state

N10 Active call state

N12 Disconnect Indication call state
 N19 Release Request call state
 N25 Overlap Receiving call state

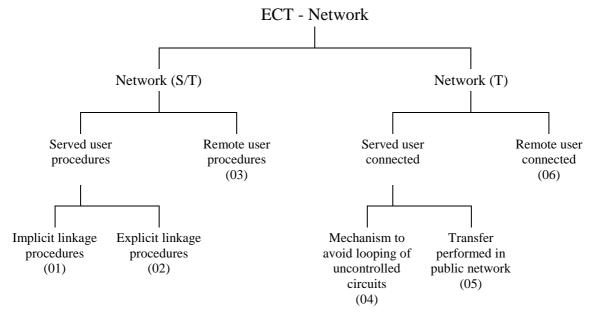
PICS Protocol Implementation Conformance Statement
PIXIT Protocol Implementation eXtra Information for Testing

TP Test Purpose
TSS Test Suite Structure

U07 Call Received call state (user)
U08 Connect Request call state (user)

U10 Active call state (user)

4 Test Suite Structure (TSS)



NOTE: Numbers in brackets represent group numbers and are used in TP identifiers.

Figure 1: Test suite structure

5 Test Purposes (TP)

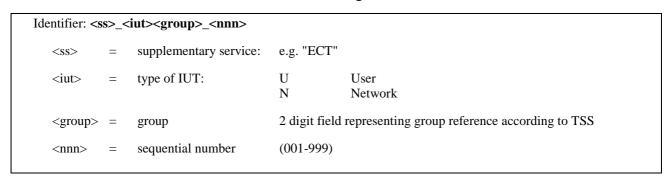
5.1 Introduction

For each test requirement a TP is defined.

5.1.1 TP naming convention

TPs are numbered, starting at 001, within each group. Groups are organized according to the TSS. Additional references are added to identify the actual supplementary service and whether it applies to the network or the user (see table 1).

Table 1: TP identifier naming convention scheme



5.1.2 Source of TP definition

The TPs are based on EN 300 369-1 [1].

5.1.3 TP structure

Each TP has been written in a manner which is consistent with all other TPs. The intention of this is to make the TPs more readable and checkable. A particular structure has been used and this is illustrated in table 2. This table should be read in conjunction with any TP, i.e. use a TP as an example to fully understand the table.

Table 2: Structure of a single TP

TP Part	Text	Example		
Header	<ld><ldentifier> tab</ldentifier></ld>	see table 1		
	<pre><paragraph base="" en="" in="" number=""> tab</paragraph></pre>	clause 0.0.0		
	<type of="" test=""> tab</type>	valid, invalid, inopportune		
	<condition> CR.</condition>	mandatory, optional, conditional		
Stimulus	Ensure that the IUT in the			
	<supplementary service="" state=""></supplementary>	ECT Request state		
	and with CR1 in <basic call="" state=""> (<auxiliary state="">)</auxiliary></basic>	N10 (Idle), N10 (Held), etc.		
	and with CR2 in <basic call="" state=""> (<auxiliary state="">)</auxiliary></basic>	"		
	and with CR3 in <basic call="" state=""> (<auxiliary state="">)</auxiliary></basic>	II .		
	<trigger> see below for message structure</trigger>	receiving a XXXX message		
	or <goal></goal>	to request a		
Reaction	<action></action>	sends, saves, does, etc.		
	<conditions></conditions>	using en-bloc sending,		
	if the action is sending			
	see below for message structure			
	<next action="">, etc.</next>			
	and enters <supplementary service="" state=""></supplementary>			
	and/or and remains in the same state(s)			
	or and enters state <state> with CR<number(s)></number(s)></state>			
Message	<message type=""></message>	SETUP, FACILITY, CONNECT,		
structure	message containing a			
	a) <info element=""></info>	Bearer capability, Facility,		
	information element with			
	b) a <field name=""></field>			
	encoded as <i>or</i> including			
	<coding field="" of="" the=""> and back to a or b,</coding>			
NOTE: Te	illed in for each TP and may differ from one			
TP to the next.				

5.1.4 Test strategy

As the base standard EN 300 369-1 [1] contains no explicit requirements for testing, the TPs were generated as a result of an analysis of the base standard and the PICS specification EN 300 369-2 [2]. The criteria applied include the following:

- only the requirements from the point of view of the T or coincident S and T reference point are considered;
- whether or not a test case can be built from the TP is not considered.

5.2 Network TPs for ECT

All PICS items referred to in this clause are as specified in EN 300 369-2 [2] unless indicated otherwise. Where there is a reference to the HOLD PICS this refers to EN 300 141-2 [5] and where there is a reference to the Basic Call PICS this refers to EN 300 403-3 [12].

Unless specified:

- The messages indicated are valid and contain at least the mandatory information elements and possibly optional information elements.
- The information elements indicated are valid and contain at least the mandatory parameters and possibly optional parameters.

5.2.1 Network (S/T)

Selection: IUT supports requirements at the coincident S and T reference point. PICS: R.3.1.

5.2.1.1 Served user procedures

5.2.1.1.1 Implicit linkage procedures

ECT N01 001 clauses 9.2.1.1, 9.2.3

mandatory

Ensure that the IUT in the ECT Idle state and with CR1 in state N10 (Held) and CR2 in state N10 (Idle) receiving a valid FACILITY message with CR1 containing a Facility information element with an EctExecute component, sends a DISCONNECT message with CR1 containing a Facility information element with a EctExecute return result component and enters state N12 (CR1);

sends a DISCONNECT message with CR2 and enters state N12 (CR2);

and remains in the same ECT state.

ECT N01 002 clauses (see note.1.1, 9.2.3

optional

Ensure that the IUT in the ECT Idle state and with CR1 in state N04 (Held) and CR2 in state N10 (Idle) receiving a valid FACILITY message with CR1 containing a Facility information element with an EctExecute component, sends a DISCONNECT message with CR1 containing a Facility information element with a EctExecute return

sends a DISCONNECT message with CR2 and enters state N12 (CR2);

and remains in the same ECT state.

Selection: IUT supports ECT from state N04. PICS: MC 11.

result component and enters state N12 (CR1);

Selection: IUT supports HOLD in state N04. HOLD PICS: MC 3.2.

ECT_N01_003 clauses 9.2.1.1, 9.2.3

optional

Ensure that the IUT in the ECT Idle state and with CR1 in state N10 (Held) and CR2 in state N04 (Idle) receiving a valid FACILITY message with CR1 containing a Facility information element with an EctExecute component, sends a DISCONNECT message with CR1 containing a Facility information element with a EctExecute return result component and enters state N12 (CR1);

sends a DISCONNECT message with CR2 and enters state N12 (CR2);

and remains in the same ECT state.

Selection: IUT supports ECT from state N04. PICS: MC 11.

ECT N01 004 clause 9.2.1.2

mandatory

Ensure that the IUT in the ECT Idle state with CR1 in call state N10 (Held) and CR2 in call state N10 (Idle) receiving a FACILITY message with CR1 containing a Facility information element with an EctExecute component and the ECT supplementary service is not subscribed to,

responds with a FACILITY message with CR1 containing a Facility information element with an EctExecute return error component indicating "notSubscribed" and remains in the same ECT and call states.

ECT N01 005 clause 9.2.1.2 optional

Ensure that the IUT in the ECT Idle state with CR1 in call state N10 (Held) and CR2 in call state N04 (Idle) receiving a FACILITY message with CR1 containing a Facility information element with an EctExecute component and the ECT supplementary service is not subscribed to,

responds with a FACILITY message with CR1 containing a Facility information element with an EctExecute return error component indicating "notSubscribed" and remains in the same ECT and call states.

ECT_N01_006 clause 9.2.1.2

Ensure that the IUT in the ECT Idle state with CR1 in call state N04 (Held) and CR2 in call state N10 (Idle) receiving a FACILITY message with CR1 containing a Facility information element with an EctExecute component and the ECT supplementary service is not subscribed to,

optional

responds with a FACILITY message with CR1 containing a Facility information element with an EctExecute return error component indicating "notSubscribed" and remains in the same ECT and call states.

Selection: IUT supports ECT from state N04. PICS: MC 11.

Selection: IUT supports HOLD in state N04. HOLD PICS: MC 3.2.

ECT_N01_007 clause 9.2.1.2 mandatory

Ensure that the IUT in the ECT Idle state with CR1 in call state N10 (Held) and CR2 in call state N10 (Idle) receiving a FACILITY message with CR1 containing a Facility information element with an EctExecute component and the network recognizes a looping condition,

responds with a FACILITY message with CR1 containing a Facility information element with an EctExecute return error component indicating "notAvailable" and remains in the same ECT and call states.

ECT_N01_008 clause 9.2.1.2 optional

Ensure that the IUT in the ECT Idle state with CR1 in call state N10 (Held) and CR2 in call state N04 (Idle) receiving a FACILITY message with CR1 containing a Facility information element with an EctExecute component and the network recognizes a looping condition,

responds with a FACILITY message with CR1 containing a Facility information element with an EctExecute return error component indicating "notAvailable" and remains in the same ECT and call states.

Selection: IUT supports ECT from state N04. PICS: MC 11.

ECT_N01_009 clause 9.2.1.2 optional

Ensure that the IUT in the ECT Idle state with CR1 in call state N04 (Held) and CR2 in call state N10 (Idle) receiving a FACILITY message with CR1 containing a Facility information element with an EctExecute component and the network recognizes a looping condition,

responds with a FACILITY message with CR1 containing a Facility information element with an EctExecute return error component indicating "notAvailable" and remains in the same ECT and call states.

Selection: IUT supports ECT from state N04. PICS: MC 11.

Selection: IUT supports HOLD in state N04. HOLD PICS: MC 3.2.

ECT_N01_010 clause 9.2.1.2 mandatory

Ensure that the IUT in the ECT Idle state with CR1 in call state N10 (Held) and CR2 in call state N10 (Idle) receiving a FACILITY message with CR2 containing a Facility information element with an EctExecute component,

responds with a FACILITY message with CR2 containing a Facility information element with an EctExecute return error component indicating "invalidCallState" and remains in the same ECT, CR1 and CR2 states.

ECT_N01_011 clause 9.2.1.2 mandatory

Ensure that the IUT in the ECT Idle state with CR1 in call state N10 (Held) and CR2 in call state N04 (Idle) receiving a FACILITY message with CR2 containing a Facility information element with an EctExecute component,

responds with a FACILITY message with CR2 containing a Facility information element with an EctExecute return error component indicating "invalidCallState" and remains in the same ECT, CR1 and CR2 states.

ECT_N01_012 clause 9.2.1.2 optional

Ensure that the IUT in the ECT Idle state with CR1 in call state N04 (Held) and CR2 in call state N10 (Idle) receiving a FACILITY message with CR2 containing a Facility information element with an EctExecute component,

responds with a FACILITY message with CR2 containing a Facility information element with an EctExecute return error component indicating "invalidCallState" and remains in the same ECT, CR1 and CR2 states.

Selection: IUT supports HOLD in state N04. HOLD PICS: MC 3.2.

ECT_N01_013 clause 9.2.1.2 mandatory

Ensure that the IUT in the ECT Idle state with CR2 in call state N02 and CR1 in call state N10 (Idle) receiving a FACILITY message with CR2 containing a Facility information element with an EctExecute component, responds with a FACILITY message with CR2 containing a Facility information element with an EctExecute return error component indicating "invalidCallState" and remains in the same ECT, CR1 and CR2 states.

ECT_N01_014 clause 9.2.1.2

mandatory

Ensure that the IUT in the ECT Idle state with CR2 in call state N03 and CR1 in call state N10 (Idle) receiving a FACILITY message with CR2 containing a Facility information element with an EctExecute component, responds with a FACILITY message with CR2 containing a Facility information element with an EctExecute return error component indicating "invalidCallState" and remains in the same ECT, CR1 and CR2 states.

ECT N01 015 clause 9.2.1.2

mandatory

Ensure that the IUT in the ECT Idle state with CR2 in call state N06 and CR1 in call state N10 (Idle) receiving a FACILITY message with CR2 containing a Facility information element with an EctExecute component, responds with a FACILITY message with CR2 containing a Facility information element with an EctExecute return error component indicating "invalidCallState" and remains in the same ECT, CR1 and CR2 states.

ECT_N01_016 clause 9.2.1.2 mandatory

Ensure that the IUT in the ECT Idle state with CR2 in call state N07 and CR1 in call state N10 (Idle) receiving a FACILITY message with CR2 containing a Facility information element with an EctExecute component, responds with a FACILITY message with CR2 containing a Facility information element with an EctExecute return error component indicating "invalidCallState" and remains in the same ECT, CR1 and CR2 states.

ECT_N01_017 clause 9.2.1.2

mandatory

Ensure that the IUT in the ECT Idle state with CR2 in call state N09 and CR1 in call state N10 (Idle) receiving a FACILITY message with CR2 containing a Facility information element with an EctExecute component, responds with a FACILITY message with CR2 containing a Facility information element with an EctExecute return error component indicating "invalidCallState" and remains in the same ECT, CR1 and CR2 states.

ECT_N01_018 clause 9.2.1.2

Ensure that the IUT in the ECT Idle state with CR2 in call state N12 and CR1 in call state N10 (Idle) receiving a FACILITY message with CR1 containing a Facility information element with an EctExecute component, responds with a FACILITY message with CR2 containing a Facility information element with an EctExecute return error component indicating "invalidCallState" and remains in the same ECT, CR1 and CR2 states.

ECT_N01_019 clause 9.2.1.2

mandatory

mandatory

Ensure that the IUT in the ECT Idle state with CR2 in call state N19 and CR1 in call state N10 (Idle) receiving a FACILITY message with CR2 containing a Facility information element with an EctExecute component, responds with a FACILITY message with CR2 containing a Facility information element with an EctExecute return error component indicating "invalidCallState" and remains in the same ECT, CR1 and CR2 states.

ECT_N01_020 clause 9.2.1.2 optional

Ensure that the IUT in the ECT Idle state with CR2 in call state N25 and CR1 in call state N10 (Idle) receiving a FACILITY message with CR2 containing a Facility information element with an EctExecute component, responds with a FACILITY message with CR2 containing a Facility information element with an EctExecute return error component indicating "invalidCallState" and remains in the same ECT, CR1 and CR2 states.

Selection: IUT supports overlap receiving. Basic Call PICS: MCn 2.2.

ECT_N01_021 clause 9.2.1.2

mandatory

Ensure that the IUT in the ECT Idle state with CR2 in call state N02 and CR1 in call state N04 (Idle) receiving a FACILITY message with CR2 containing a Facility information element with an EctExecute component, responds with a FACILITY message with CR2 containing a Facility information element with an EctExecute return error component indicating "invalidCallState" and remains in the same ECT, CR1 and CR2 states.

ECT_N01_022 clause 9.2.1.2 mandatory

Ensure that the IUT in the ECT Idle state with CR2 in call state N03 and CR1 in call state N04 (Idle) receiving a FACILITY message with CR2 containing a Facility information element with an EctExecute component, responds with a FACILITY message with CR2 containing a Facility information element with an EctExecute return error component indicating "invalidCallState" and remains in the same ECT, CR1 and CR2 states.

ECT_N01_023 clause 9.2.1.2

mandatory

Ensure that the IUT in the ECT Idle state with CR2 in call state N06 and CR1 in call state N04 (Idle) receiving a FACILITY message with CR2 containing a Facility information element with an EctExecute component, responds with a FACILITY message with CR2 containing a Facility information element with an EctExecute return error component indicating "invalidCallState" and remains in the same ECT, CR1 and CR2 states.

ECT_N01_024 clause 9.2.1.2

mandatory

Ensure that the IUT in the ECT Idle state with CR2 in call state N07 and CR1 in call state N04 (Idle) receiving a FACILITY message with CR2 containing a Facility information element with an EctExecute component, responds with a FACILITY message with CR2 containing a Facility information element with an EctExecute return error component indicating "invalidCallState" and remains in the same ECT, CR1 and CR2 states.

ECT N01 025 clause 9.2.1.2

mandatory

Ensure that the IUT in the ECT Idle state with CR2 in call state N09 and CR1 in call state N04 (Idle) receiving a FACILITY message with CR2 containing a Facility information element with an EctExecute component, responds with a FACILITY message with CR2 containing a Facility information element with an EctExecute return error component indicating "invalidCallState" and remains in the same ECT, CR1 and CR2 states.

ECT_N01_026 clause 9.2.1.2 mandatory

Ensure that the IUT in the ECT Idle state with CR2 in call state N12 and CR1 in call state N04 (Idle) receiving a FACILITY message with CR2 containing a Facility information element with an EctExecute component, responds with a FACILITY message with CR2 containing a Facility information element with an EctExecute return error component indicating "invalidCallState" and remains in the same ECT, CR1 and CR2 states.

ECT_N01_027 clause 9.2.1.2

mandatory

optional

Ensure that the IUT in the ECT Idle state with CR2 in call state N19 and CR1 in call state N04 (Idle) receiving a FACILITY message with CR2 containing a Facility information element with an EctExecute component, responds with a FACILITY message with CR2 containing a Facility information element with an EctExecute return error component indicating "invalidCallState" and remains in the same ECT, CR1 and CR2 states.

ECT_N01_028 clause 9.2.1.2

Ensure that the IUT in the ECT Idle state with CR2 in call state N25 and CR1 in call state N04 (Idle) receiving a FACILITY message with CR2 containing a Facility information element with an EctExecute component, responds with a FACILITY message with CR2 containing a Facility information element with an EctExecute return error component indicating "invalidCallState" and remains in the same ECT, CR1 and CR2 states.

Selection: IUT supports overlap receiving. Basic Call PICS: MCn 2.2.

ECT_N01_029 clause 9.2.1.2

mandatory

Ensure that the IUT in the ECT Idle state with CR2 in call state N02 and CR1 in call state N10 (Held) receiving a FACILITY message with CR1 containing a Facility information element with an EctExecute component, responds with a FACILITY message with CR1 containing a Facility information element with an EctExecute return error component indicating "invalidCallState" and remains in the same ECT, CR1 and CR2 states.

ECT_N01_030 clause 9.2.1.2 mandatory

Ensure that the IUT in the ECT Idle state with CR2 in call state N03 and CR1 in call state N10 (Held) receiving a FACILITY message with CR1 containing a Facility information element with an EctExecute component, responds with a FACILITY message with CR1 containing a Facility information element with an EctExecute return error component indicating "invalidCallState" and remains in the same ECT, CR1 and CR2 states.

ECT_N01_031 clause 9.2.1.2

Ensure that the IUT in the ECT Idle state with CR2 in call state N06 and CR1 in call state N10 (Held) receiving a FACILITY message with CR1 containing a Facility information element with an EctExecute component, responds with a FACILITY message with CR1 containing a Facility information element with an EctExecute return error component indicating "invalidCallState" and remains in the same ECT, CR1 and CR2 states.

mandatory

ECT_N01_032 clause 9.2.1.2 mandatory

Ensure that the IUT in the ECT Idle state with CR2 in call state N07 and CR1 in call state N10 (Held) receiving a FACILITY message with CR1 containing a Facility information element with an EctExecute component, responds with a FACILITY message with CR1 containing a Facility information element with an EctExecute return error component indicating "invalidCallState" and remains in the same ECT, CR1 and CR2 states.

ECT N01 033 clause 9.2.1.2 mandatory

Ensure that the IUT in the ECT Idle state with CR2 in call state N09 and CR1 in call state N10 (Held) receiving a FACILITY message with CR1 containing a Facility information element with an EctExecute component, responds with a FACILITY message with CR1 containing a Facility information element with an EctExecute return error component indicating "invalidCallState" and remains in the same ECT, CR1 and CR2 states.

ECT_N01_034 clause 9.2.1.2

mandatory

Ensure that the IUT in the ECT Idle state with CR2 in call state N12 and CR1 in call state N10 (Held) receiving a FACILITY message with CR1 containing a Facility information element with an EctExecute component, responds with a FACILITY message with CR1 containing a Facility information element with an EctExecute return error component indicating "invalidCallState" and remains in the same ECT, CR1 and CR2 states.

ECT N01 035 clause 9.2.1.2

mandatory

Ensure that the IUT in the ECT Idle state with CR2 in call state N19 and CR1 in call state N10 (Held) receiving a FACILITY message with CR1 containing a Facility information element with an EctExecute component, responds with a FACILITY message with CR1 containing a Facility information element with an EctExecute return error component indicating "invalidCallState" and remains in the same ECT, CR1 and CR2 states.

ECT_N01_036 clause 9.2.1.2 optional

Ensure that the IUT in the ECT Idle state with CR2 in call state N25 and CR1 in call state N10 (Held) receiving a FACILITY message with CR1 containing a Facility information element with an EctExecute component, responds with a FACILITY message with CR1 containing a Facility information element with an EctExecute return error component indicating "invalidCallState" and remains in the same ECT, CR1 and CR2 states.

Selection: IUT supports overlap receiving. Basic Call PICS: MCn 2.2.

ECT_N01_037 clause 9.2.1.2

optional

Ensure that the IUT in the ECT Idle state with CR2 in call state N02 and CR1 in call state N04 (Held) receiving a FACILITY message with CR1 containing a Facility information element with an EctExecute component, responds with a FACILITY message with CR1 containing a Facility information element with an EctExecute return error component indicating "invalidCallState" and remains in the same ECT, CR1 and CR2 states.

Selection: IUT supports HOLD in state N04. HOLD PICS: MC 3.2.

ECT_N01_038 clause 9.2.1.2

optional

Ensure that the IUT in the ECT Idle state with CR2 in call state N03 and CR1 in call state N04 (Held) receiving a FACILITY message with CR1 containing a Facility information element with an EctExecute component, responds with a FACILITY message with CR1 containing a Facility information element with an EctExecute return error component indicating "invalidCallState" and remains in the same ECT, CR1 and CR2 states.

Selection: IUT supports HOLD in state N04. HOLD PICS: MC 3.2.

ECT_N01_039 clause 9.2.1.2

optional

Ensure that the IUT in the ECT Idle state with CR2 in call state N06 and CR1 in call state N04 (Held) receiving a FACILITY message with CR1 containing a Facility information element with an EctExecute component, responds with a FACILITY message with CR1 containing a Facility information element with an EctExecute return error component indicating "invalidCallState" and remains in the same ECT, CR1 and CR2 states.

Selection: IUT supports HOLD in state N04. HOLD PICS: MC 3.2.

ECT_N01_040 clause 9.2.1.2

optional

Ensure that the IUT in the ECT Idle state with CR2 in call state N07 and CR1 in call state N04 (Held) receiving a FACILITY message with CR1 containing a Facility information element with an EctExecute component, responds with a FACILITY message with CR1 containing a Facility information element with an EctExecute return error component indicating "invalidCallState" and remains in the same ECT, CR1 and CR2 states.

Selection: IUT supports HOLD in state N04. HOLD PICS: MC 3.2.

ECT_N01_041 clause 9.2.1.2

optional

Ensure that the IUT in the ECT Idle state with CR2 in call state N09 and CR1 in call state N04 (Held) receiving a FACILITY message with CR1 containing a Facility information element with an EctExecute component, responds with a FACILITY message with CR1 containing a Facility information element with an EctExecute return error component indicating "invalidCallState" and remains in the same ECT, CR1 and CR2 states.

Selection: IUT supports HOLD in state N04. HOLD PICS: MC 3.2.

ECT_N01_42 clause 9.2.1.2 optional

Ensure that the IUT in the ECT Idle state with CR2 in call state N12 and CR1 in call state N04 (Held) receiving a FACILITY message with CR1 containing a Facility information element with an EctExecute component, responds with a FACILITY message with CR1 containing a Facility information element with an EctExecute return error component indicating "invalidCallState" and remains in the same ECT, CR1 and CR2 states.

Selection: IUT supports HOLD in state N04. HOLD PICS: MC 3.2.

ECT N01 43 clause 9.2.1.2

optional

optional

Ensure that the IUT in the ECT Idle state with CR2 in call state N19 and CR1 in call state N04 (Held) receiving a FACILITY message with CR1 containing a Facility information element with an EctExecute component, responds with a FACILITY message with CR1 containing a Facility information element with an EctExecute return error component indicating "invalidCallState" and remains in the same ECT, CR1 and CR2 states.

Selection: IUT supports HOLD in state N04. HOLD PICS: MC 3.2.

ECT N01 44 clause 9.2.1.2

Ensure that the IUT in the ECT Idle state with CR2 in call state N25 and CR1 in call state N04 (Held) receiving a FACILITY message with CR1 containing a Facility information element with an EctExecute component, responds with a FACILITY message with CR1 containing a Facility information element with an EctExecute return error component indicating "invalidCallState" and remains in the same ECT, CR1 and CR2 states.

Selection: IUT supports HOLD in state N04. HOLD PICS: MC 3.2. **Selection:** IUT supports overlap receiving. Basic Call PICS: MCn 2.2.

ECT_N01_045 clause 9.2.1.2 optional

Ensure that the IUT, in the ECT Idle state with CR1 in call state N10 (Held), CR2 in call state N04 (Idle) and CR3 in call state N10 (Idle), receiving a FACILITY message with CR1 containing a Facility information element with an EctExecute component,

responds with a FACILITY message with CR1 containing a Facility information element with an EctExecute return error component indicating "invalidCallState" and remains in the same ECT, CR1, CR2 and CR3 states.

Selection: IUT supports HOLD in state N04. HOLD PICS: MC 3.2. **Selection:** IUT supports 3 or more calls one of which may be held.

ECT_N01_046 clause 9.2.1.2

optional

Ensure that the IUT, in the ECT Idle state with CR1 in call state N10 (Held), CR2 in call state N10 (Idle) and CR3 in call state N10 (Idle), receiving a FACILITY message with CR1 containing a Facility information element with an EctExecute component,

responds with a FACILITY message with CR1 containing a Facility information element with an EctExecute return error component indicating "invalidCallState" and remains in the same ECT, CR1, CR2 and CR3 states.

Selection: IUT supports 3 or more calls one of which may be held.

ECT_N01_047 clause 9.2.1.2 optional

Ensure that the IUT, in the ECT Idle state with CR1 in call state N04 (Held), CR2 in call state N10 (Idle) and CR3 in call state N10 (Idle), receiving a FACILITY message with CR1 containing a Facility information element with an EctExecute component,

responds with a FACILITY message with CR1 containing a Facility information element with an EctExecute return error component indicating "invalidCallState" and remains in the same ECT, CR1, CR2 and CR3 states.

Selection: IUT supports HOLD in state N04. HOLD PICS: MC 3.2. **Selection:** IUT supports 3 or more calls one of which may be held.

ECT_N01_048 clause 9.2.1.2 optional

Ensure that the IUT, in the ECT Idle state with CR1 in call state N04 (Held), CR2 in call state N04 (Idle) and CR3 in call state N10 (Idle), receiving a FACILITY message with CR1 containing a Facility information element with an EctExecute component,

responds with a FACILITY message with CR1 containing a Facility information element with an EctExecute return error component indicating "invalidCallState" and remains in the same ECT, CR1, CR2 and CR3 states.

Selection: IUT supports HOLD in state N04. HOLD PICS: MC 3.2. **Selection:** IUT supports 3 or more calls one of which may be held.

ECT_N01_049 clause 9.2.1.2

mandatory

Ensure that the IUT in the ECT Idle state with CR1 in call state N10 (Held) and CR2 in call state N10 (Idle) receiving a FACILITY message with CR1 containing a Facility information element with an EctExecute component and the ECT supplementary service is invoked when another service is already activated and this service interaction is not allowed, responds with a FACILITY message with CR1 containing a Facility information element with an EctExecute return error component indicating "supplementaryServiceInteractionNotAllowed" and remains in the same ECT and call states.

ECT_N01_050 clause 9.2.1.2 optional

Ensure that the IUT in the ECT Idle state with CR1 in call state N10 (Held) and CR2 in call state N04 (Idle) receiving a FACILITY message with CR1 containing a Facility information element with an EctExecute component and the ECT supplementary service is invoked when another service is already activated and this service interaction is not allowed, responds with a FACILITY message with CR1 containing a Facility information element with an EctExecute return error component indicating "supplementaryServiceInteractionNotAllowed" and remains in the same ECT and call states.

Selection: IUT supports ECT from state N04. PICS: MC 11.

ECT_N01_051 clause 9.2.1.2

optional

Ensure that the IUT in the ECT Idle state with CR1 in call state N04 (Held) and CR2 in call state N10 (Idle) receiving a FACILITY message with CR1 containing a Facility information element with an EctExecute component and the ECT supplementary service is invoked when another service is already activated and this service interaction is not allowed, responds with a FACILITY message with CR1 containing a Facility information element with an EctExecute return error component indicating "supplementaryServiceInteractionNotAllowed" and remains in the same ECT and call states.

Selection: IUT supports HOLD in state N04. HOLD PICS: MC 3.2. **Selection:** IUT supports ECT from state N04. PICS: MC 11.

5.2.1.1.2 Explicit linkage procedures

Selection: IUT supports explicit linkage option. PICS: MC 10.

ECT N02 001 clause 9.2.2.1.1

ontiona

Ensure that the IUT in the ECT Idle state with CR1 in call state N10 (Held) and CR2 in call state N04 (Idle) and CR3 in call state N10 (Idle) receiving a valid FACILITY message with CR2 containing a Facility information element with an EctLinkIdRequest invoke component and the request is accepted,

responds with a FACILITY message with CR2 containing a Facility information element with an EctLinkIdRequest return result component including a LinkId value and remains in the same ECT and call states.

Selection: IUT supports ECT from state N04. PICS: MC 11.

Selection: IUT can handle at least 2 active non-held calls and at least one held call, all on the same data link connection.

ECT_N02_002 clause 9.2.2.1.1

optional

Ensure that the IUT in the ECT Idle state with CR1 in call state N04 (Held) and CR2 in call state N10 (Idle) and CR3 in call state N10 (Idle) receiving a valid FACILITY message with CR2 containing a Facility information element with an EctLinkIdRequest invoke component and the request is accepted,

responds with a FACILITY message with CR2 containing a Facility information element with an EctLinkIdRequest return result component including a LinkId value and remains in the same ECT and call states.

Selection: IUT supports ECT from state N04. PICS: MC 11.

Selection: IUT supports HOLD in state N04. HOLD PICS: MC 3.2.

ECT N02 003 clause 9.2.2.1.1

optional

Ensure that the IUT in the ECT Idle state with CR1 in call state N10 (Held) and CR2 in call state N10 (Idle) and CR3 in call state N10 (Idle) receiving a valid FACILITY message with CR2 containing a Facility information element with an EctLinkIdRequest invoke component and the request is accepted,

responds with a FACILITY message with CR2 containing a Facility information element with an EctLinkIdRequest return result component including a LinkId value and remains in the same ECT and call states.

Selection: IUT can handle at least 2 active non-held calls and at least one held call, all on the same data link connection.

ECT_N02_004 clause 9.2.2.1.1

optional

Ensure that the IUT in the ECT Idle state with CR1 in call state N10 (Idle) and CR2 in call state N04 (Idle) receiving a valid FACILITY message with CR2 containing a Facility information element with an EctLinkIdRequest invoke component and the request is accepted,

responds with a FACILITY message with CR2 containing a Facility information element with an EctLinkIdRequest return result component including a LinkId value and remains in the same ECT and call states.

Selection: IUT supports ECT from state N04. PICS: MC 11.

Selection: IUT supports ECT with neither call in the Held state PICS: MC 16.

ECT_N02_005 clause 9.2.2.1.1

optional

Ensure that the IUT in the ECT Idle state with CR1 in call state N04 (Idle) and CR2 in call state N10 (Idle) receiving a valid FACILITY message with CR2 containing a Facility information element with an EctLinkIdRequest invoke component and the request is accepted,

responds with a FACILITY message with CR2 containing a Facility information element with an EctLinkIdRequest return result component including a LinkId value and remains in the same ECT and call states.

Selection: IUT supports ECT from state N04. PICS: MC 11.

Selection: IUT supports ECT with neither call in the Held state PICS: MC 16.

ECT N02 006 clause 9.2.2.1.1

optional

Ensure that the IUT in the ECT Idle state with CR1 in call state N10 (Idle) and CR2 in call state N10 (Idle) receiving a valid FACILITY message with CR2 containing a Facility information element with an EctLinkIdRequest invoke component and the request is accepted,

responds with a FACILITY message with CR2 containing a Facility information element with an EctLinkIdRequest return result component including a LinkId value and remains in the same ECT and call states.

Selection: IUT supports ECT with neither call in the Held state PICS: MC 16.

ECT_N02_007 clauses 9.2.2.2.1, 9.2.3

optional

Ensure that the IUT in the ECT Idle state with CR1 in call state N10 (Held) and CR2 in call state N04 (Idle) and CR3 in call state N10 (Idle) receiving a valid FACILITY message with CR1 containing a Facility information element with an ExplicitEctExecute invoke component with a LinkId value previously assigned on CR2,

releases the LinkId value;

sends a DISCONNECT message with CR1 containing a Facility information element with an ExplicitEctExecute return result component;

sends a DISCONNECT message with CR2;

and remains in the ECT and CR3 states and enters call state N12 with CR1 and CR2.

Selection: IUT supports ECT from state N04. PICS: MC 11.

ECT_N02_008 clauses 9.2.2.2.1, 9.2.3

optional

Ensure that the IUT in the ECT Idle state with CR1 in call state N04 (Held) and CR2 in call state N10 (Idle) and CR3 in call state N10 (Idle) receiving a valid FACILITY message with CR1 containing a Facility information element with an ExplicitEctExecute invoke component with a LinkId value previously assigned on CR2,

releases the LinkId value;

sends a DISCONNECT message with CR1 containing a Facility information element with an ExplicitEctExecute return result component;

sends a DISCONNECT message with CR2;

and remains in the ECT and CR3 states and enters call state N12 with CR1 and CR2.

Selection: IUT supports ECT from state N04. PICS: MC 11.

Selection: IUT supports HOLD in state N04. HOLD PICS: MC 3.2.

Selection: IUT can handle at least 2 active non-held calls and at least one held call, all on the same data link

connection.

ECT N02 009 clauses 9.2.2.2.1, 9.2.3

optional

Ensure that the IUT in the ECT Idle state with CR1 in call state N10 (Held) and CR2 in call state N10 (Idle) and CR3 in call state N10 (Idle) receiving a valid FACILITY message with CR1 containing a Facility information element with an ExplicitEctExecute invoke component with a previously assigned LinkId value,

releases the LinkId value;

sends a DISCONNECT message with CR1 containing a Facility information element with an ExplicitEctExecute return result component;

sends a DISCONNECT message with CR2;

and remains in the ECT and CR3 states and enters call state N12 with CR1 and CR2.

Selection: IUT can handle at least 2 active non-held calls and at least one held call, all on the same data link connection.

ECT_N02_010 clauses 9.2.2.2.1, 9.2.3

optional

Ensure that the IUT in the ECT Idle state with CR1 in call state N10 (Idle) and CR2 in call state N04 (Idle) receiving a valid FACILITY message with CR1 containing a Facility information element with an ExplicitEctExecute invoke component with a LinkId value previously assigned on CR2,

releases the LinkId value:

sends a DISCONNECT message with CR1 containing a Facility information element with an ExplicitEctExecute return result component;

sends a DISCONNECT message with CR2;

and remains in the ECT state and enters call state N12 with CR1 and CR2.

Selection: IUT supports ECT from state N04. PICS: MC 11.

Selection: IUT supports ECT with neither call in the Held state PICS: MC 16.

ECT_N02_011 clauses 9.2.2.2.1, 9.2.3

optional

Ensure that the IUT in the ECT Idle state with CR1 in call state N04 (Idle) and CR2 in call state N10 (Idle) receiving a valid FACILITY message with CR1 containing a Facility information element with an ExplicitEctExecute invoke component with a LinkId value previously assigned on CR2,

releases the LinkId value;

sends a DISCONNECT message with CR1 containing a Facility information element with an ExplicitEctExecute return result component;

sends a DISCONNECT message with CR2;

and remains in the ECT state and enters call state N12 with CR1 and CR2.

Selection: IUT supports ECT from state N04. PICS: MC 11.

Selection: IUT supports ECT with neither call in the Held state PICS: MC 16.

ECT_N02_012 clauses 9.2.2.2.1, 9.2.3

optional

Ensure that the IUT in the ECT Idle state with CR1 in call state N10 (Idle) and CR2 in call state N10 (Idle) receiving a valid FACILITY message with CR1 containing a Facility information element with an ExplicitEctExecute invoke component with a LinkId value previously assigned on CR2,

releases the LinkId value;

sends a DISCONNECT message with CR1 containing a Facility information element with an ExplicitEctExecute return result component;

sends a DISCONNECT message with CR2;

and remains in the ECT state and enters call state N12 with CR1 and CR2.

Selection: IUT supports ECT with neither call in the Held state PICS: MC 16.

ECT N02 013 clause 9.2.2.1.2

optional

Ensure that the IUT in the ECT Idle state with CR1 in call state N10 (Held) and CR2 in call state N04 (Idle) and CR3 in call state N10 (Idle) receiving a FACILITY message with CR2 containing a Facility information element with an EctLinkIdRequest invoke component and where it is unable to allocate a LinkId,

responds with a FACILITY message with CR2 containing a Facility information element with an EctLinkIdRequest return error component indicating "resourceUnavailable" and remains in the same ECT and call states.

Selection: IUT supports ECT from state N04. PICS: MC 11.

Selection: IUT supports HOLD in state N04. HOLD PICS: MC 3.2.

Selection: IUT can handle at least 2 active non-held calls and at least one held call, all on the same data link connection.

ECT N02 014 clause 9.2.2.1.2

optional

Ensure that the IUT in the ECT Idle state with CR1 in call state N04 (Held) and CR2 in call state N10 (Idle) and CR3 in call state N10 (Idle) receiving a FACILITY message with CR2 containing a Facility information element with an EctLinkIdRequest invoke component and where it is unable to allocate a LinkId,

responds with a FACILITY message with CR2 containing a Facility information element with an EctLinkIdRequest return error component indicating "resourceUnavailable" and remains in the same ECT and call states.

Selection: IUT supports ECT from state N04. PICS: MC 11.

Selection: IUT can handle at least 2 active non-held calls and at least one held call, all on the same data link connection.

ECT N02 015 clause 9.2.2.1.2

optional

Ensure that the IUT in the ECT Idle state with CR1 in call state N10 (Held) and CR2 in call state N10 (Idle) and CR3 in call state N10 (Idle) receiving a FACILITY message with CR2 containing a Facility information element with an EctLinkIdRequest invoke component and where it is unable to allocate a LinkId,

responds with a FACILITY message with CR2 containing a Facility information element with an EctLinkIdRequest return error component indicating "resourceUnavailable" and remains in the same ECT and call states.

Selection: IUT can handle at least 2 active non-held calls and at least one held call, all on the same data link connection.

ECT_N02_016 clause 9.2.2.1.2

optional

Ensure that the IUT in the ECT Idle state with CR1 in call state N10 (Idle) and CR2 in call state N04 (Idle) receiving a FACILITY message with CR2 containing a Facility information element with an EctLinkIdRequest invoke component and where it is unable to allocate a LinkId,

responds with a FACILITY message with CR2 containing a Facility information element with an EctLinkIdRequest return error component indicating "resourceUnavailable" and remains in the same ECT and call states

Selection: IUT supports ECT from state N04. PICS: MC 11.

Selection: IUT supports ECT with neither call in the Held state PICS: MC 16.

ECT_N02_017 clause 9.2.2.1.2

optional

Ensure that the IUT in the ECT Idle state with CR1 in call state N04 (Idle) and CR2 in call state N10 (Idle) receiving a FACILITY message with CR2 containing a Facility information element with an EctLinkIdRequest invoke component and where it is unable to allocate a LinkId,

responds with a FACILITY message with CR2 containing a Facility information element with an EctLinkIdRequest return error component indicating "resourceUnavailable" and remains in the same ECT and call states.

Selection: IUT supports ECT from state N04. PICS: MC 11.

Selection: IUT supports ECT with neither call in the Held state PICS: MC 16.

ECT N02 018 clause 9.2.2.1.2

optional

Ensure that the IUT in the ECT Idle state with CR1 in call state N10 (Idle) and CR2 in call state N10 (Idle) receiving a FACILITY message with CR2 containing a Facility information element with an EctLinkIdRequest invoke component and where it is unable to allocate a LinkId,

responds with a FACILITY message with CR2 containing a Facility information element with an EctLinkIdRequest return error component indicating "resourceUnavailable" and remains in the same ECT and call states.

Selection: IUT supports ECT with neither call in the Held state PICS: MC 16.

ECT_N02_019 clause 9.2.2.1.2

optiona

Ensure that the IUT in the ECT Idle state with CR1 in call state N10 (Held) and CR2 in call state N04 (Idle) and CR3 in call state N10 (Idle) receiving a FACILITY message with CR2 containing a Facility information element with an EctLinkIdRequest invoke component and CR2 already has a LinkId allocated,

responds with a FACILITY message with CR2 containing a Facility information element with an EctLinkIdRequest return result component carrying the previously assigned LinkId value and remains in the same ECT and call states.

Selection: IUT supports ECT from state N04. PICS: MC 11.

Selection: IUT can handle at least 2 active non-held calls and at least one held call, all on the same data link connection.

ECT N02 020 clause 9.2.2.1.2

optional

Ensure that the IUT in the ECT Idle state with CR1 in call state N04 (Held) and CR2 in call state N10 (Idle) and CR3 in call state N10 (Idle) receiving a FACILITY message with CR2 containing a Facility information element with an EctLinkIdRequest invoke component and CR2 already has a LinkId allocated,

responds with a FACILITY message with CR2 containing a Facility information element with an EctLinkIdRequest return result component carrying the previously assigned LinkId value and remains in the same ECT and call states.

Selection: IUT supports ECT from state N04. PICS: MC 11.

Selection: IUT supports HOLD in state N04. HOLD PICS: MC 3.2.

Selection: IUT can handle at least 2 active non-held calls and at least one held call, all on the same data link connection.

ECT_N02_021 clause 9.2.2.1.2

optional

Ensure that the IUT in the ECT Idle state with CR1 in call state N10 (Held) and CR2 in call state N10 (Idle) and CR3 in call state N10 (Idle) receiving a FACILITY message with CR2 containing a Facility information element with an EctLinkIdRequest invoke component and CR2 already has a LinkId allocated,

responds with a FACILITY message with CR2 containing a Facility information element with an EctLinkIdRequest return result component carrying the previously assigned LinkId value and remains in the same ECT and call states.

ECT_N02_022 clause 9.2.2.1.2

optional

Ensure that the IUT in the ECT Idle state with CR1 in call state N10 (Idle) and CR2 in call state N04 (Idle) receiving a FACILITY message with CR2 containing a Facility information element with an EctLinkIdRequest invoke component and CR2 already has a LinkId allocated,

responds with a FACILITY message with CR2 containing a Facility information element with an EctLinkIdRequest return result component carrying the previously assigned LinkId value and remains in the same ECT and call states.

Selection: IUT supports ECT from state N04. PICS: MC 11.

Selection: IUT supports ECT with neither call in the Held state PICS: MC 16.

ECT N02 023 clause 9.2.2.1.2

optional

Ensure that the IUT in the ECT Idle state with CR1 in call state N04 (Idle) and CR2 in call state N10 (Idle) receiving a FACILITY message with CR2 containing a Facility information element with an EctLinkIdRequest invoke component and CR2 already has a LinkId allocated,

responds with a FACILITY message with CR2 containing a Facility information element with an EctLinkIdRequest return result component carrying the previously assigned LinkId value and remains in the same ECT and call states.

Selection: IUT supports ECT from state N04. PICS: MC 11.

Selection: IUT supports ECT with neither call in the Held state PICS: MC 16.

ECT N02 024 clause 9.2.2.1.2

optional

Ensure that the IUT in the ECT Idle state with CR1 in call state N10 (Idle) and CR2 in call state N10 (Idle) receiving a FACILITY message with CR2 containing a Facility information element with an EctLinkIdRequest invoke component and CR2 already has a LinkId allocated,

responds with a FACILITY message with CR2 containing a Facility information element with an EctLinkIdRequest return result component carrying the previously assigned LinkId value and remains in the same ECT and call states.

Selection: IUT supports ECT with neither call in the Held state PICS: MC 16.

ECT_N02_025 clause 9.2.2.2.2

optional

Ensure that the IUT in the ECT Idle state with CR1 in call state N10 (Held) and CR2 in call state N04 (Idle) and CR3 in call state N10 (Idle) receiving a FACILITY message with CR1 containing a Facility information element with an ExplicitEctExecute invoke component (with valid LinkId value) and the ECT supplementary service is not subscribed to,

responds with a FACILITY message with CR1 containing a Facility information element with an ExplicitEctExecute return error component indicating "notSubscribed" and remains in the same ECT and call states.

Selection: IUT supports ECT from state N04. PICS: MC 11.

Selection: IUT can handle at least 2 active non-held calls and at least one held call, all on the same data link connection.

ECT_N02_026 clause 9.2.2.2.2

optional

Ensure that the IUT in the ECT Idle state with CR1 in call state N04 (Held) and CR2 in call state N10 (Idle) and CR3 in call state N10 (Idle) receiving a FACILITY message with CR1 containing a Facility information element with an ExplicitEctExecute invoke component (with valid LinkId value) and the ECT supplementary service is not subscribed to.

responds with a FACILITY message with CR1 containing a Facility information element with an ExplicitEctExecute return error component indicating "notSubscribed" and remains in the same ECT and call states.

Selection: IUT supports ECT from state N04. PICS: MC 11.

Selection: IUT supports HOLD in state N04. HOLD PICS: MC 3.2.

ECT_N02_027 clause 9.2.2.2.2

optional

Ensure that the IUT in the ECT Idle state with CR1 in call state N10 (Held) and CR2 in call state N10 (Idle) and CR3 in call state N10 (Idle) receiving a FACILITY message with CR1 containing a Facility information element with an ExplicitEctExecute invoke component (with valid LinkId value) and the ECT supplementary service is not subscribed to.

responds with a FACILITY message with CR1 containing a Facility information element with an ExplicitEctExecute return error component indicating "notSubscribed" and remains in the same ECT and call states

Selection: IUT can handle at least 2 active non-held calls and at least one held call, all on the same data link connection.

ECT_N02_028 clause 9.2.2.2.2

optional

Ensure that the IUT in the ECT Idle state with CR1 in call state N10 (Idle) and CR2 in call state N04 (Idle) and receiving a FACILITY message with CR1 containing a Facility information element with an ExplicitEctExecute invoke component (with valid LinkId value) and the ECT supplementary service is not subscribed to,

responds with a FACILITY message with CR1 containing a Facility information element with an ExplicitEctExecute return error component indicating "notSubscribed" and remains in the same ECT and call states.

Selection: IUT supports ECT from state N04. PICS: MC 11.

Selection: IUT supports ECT with neither call in the Held state PICS: MC 16.

ECT_N02_029 clause 9.2.2.2.2

optional

Ensure that the IUT in the ECT Idle state with CR1 in call state N04 (Idle) and CR2 in call state N10 (Idle) and receiving a FACILITY message with CR1 containing a Facility information element with an ExplicitEctExecute invoke component (with valid LinkId value) and the ECT supplementary service is not subscribed to,

responds with a FACILITY message with CR1 containing a Facility information element with an ExplicitEctExecute return error component indicating "notSubscribed" and remains in the same ECT and call states.

Selection: IUT supports ECT from state N04. PICS: MC 11.

Selection: IUT supports ECT with neither call in the Held state PICS: MC 16.

ECT_N02_030 clause 9.2.2.2.2

optional

Ensure that the IUT in the ECT Idle state with CR1 in call state N10 (Idle) and CR2 in call state N10 (Idle) and receiving a FACILITY message with CR1 containing a Facility information element with an ExplicitEctExecute invoke component (with valid LinkId value) and the ECT supplementary service is not subscribed to,

responds with a FACILITY message with CR1 containing a Facility information element with an ExplicitEctExecute return error component indicating "notSubscribed" and remains in the same ECT and call states.

Selection: IUT supports ECT with neither call in the Held state PICS: MC 16.

ECT_N02_031 clause 9.2.2.2.2

optional

Ensure that the IUT in the ECT Idle state with CR1 in call state N10 (Held) and CR2 in call state N04 (Idle) and CR3 in call state N10 (Idle) receiving a FACILITY message with CR1 containing a Facility information element with an ExplicitEctExecute invoke component with a LinkId value previously assigned on CR2 and the network recognizes a looping condition,

responds with a FACILITY message with CR1 containing a Facility information element with an ExplicitEctExecute return error component indicating "notAvailable" and remains in the same ECT and call states.

Selection: IUT supports ECT from state N04. PICS: MC 11.

ECT_N02_032 clause 9.2.2.2.2

optional

Ensure that the IUT in the ECT Idle state with CR1 in call state N04 (Held) and CR2 in call state N10 (Idle) and CR3 in call state N10 (Idle) receiving a FACILITY message with CR1 containing a Facility information element with an ExplicitEctExecute invoke component with a LinkId value previously assigned on CR2 and the network recognizes a looping condition,

responds with a FACILITY message with CR1 containing a Facility information element with an ExplicitEctExecute return error component indicating "notAvailable" and remains in the same ECT and call states.

Selection: IUT supports ECT from state N04. PICS: MC 11.

Selection: IUT supports HOLD in state N04. HOLD PICS: MC 3.2.

Selection: IUT can handle at least 2 active non-held calls and at least one held call, all on the same data link connection.

ECT_N02_033 clause 9.2.2.2.2

optional

Ensure that the IUT in the ECT Idle state with CR1 in call state N10 (Held) and CR2 in call state N10 (Idle) and CR3 in call state N10 (Idle) receiving a FACILITY message with CR1 containing a Facility information element with an ExplicitEctExecute invoke component with a LinkId value previously assigned on CR2 and the network recognizes a looping condition,

responds with a FACILITY message with CR1 containing a Facility information element with an ExplicitEctExecute return error component indicating "notAvailable" and remains in the same ECT and call states.

Selection: IUT can handle at least 2 active non-held calls and at least one held call, all on the same data link connection.

ECT_N02_034 clause 9.2.2.2.2

optional

Ensure that the IUT in the ECT Idle state with CR1 in call state N10 (Idle) and CR2 in call state N04 (Idle) receiving a FACILITY message with CR1 containing a Facility information element with an ExplicitEctExecute invoke component with a LinkId value previously assigned on CR2 and the network recognizes a looping condition,

responds with a FACILITY message with CR1 containing a Facility information element with an ExplicitEctExecute return error component indicating "notAvailable" and remains in the same ECT and call states.

Selection: IUT supports ECT from state N04. PICS: MC 11.

Selection: IUT supports ECT with neither call in the Held state PICS: MC 16.

ECT_N02_035 clause 9.2.2.2.2

optional

Ensure that the IUT in the ECT Idle state with CR1 in call state N04 (Idle) and CR2 in call state N10 (Idle) receiving a FACILITY message with CR1 containing a Facility information element with an ExplicitEctExecute invoke component with a LinkId value previously assigned on CR2 and the network recognizes a looping condition,

responds with a FACILITY message with CR1 containing a Facility information element with an ExplicitEctExecute return error component indicating "notAvailable" and remains in the same ECT and call states.

Selection: IUT supports ECT from state N04. PICS: MC 11.

Selection: IUT supports ECT with neither call in the Held state PICS: MC 16.

ECT N02 036 clause 9.2.2.2.2

optional

Ensure that the IUT in the ECT Idle state with CR1 in call state N10 (Idle) and CR2 in call state N10 (Idle) receiving a FACILITY message with CR1 containing a Facility information element with an ExplicitEctExecute invoke component with a LinkId value previously assigned on CR2 and the network recognizes a looping condition,

responds with a FACILITY message with CR1 containing a Facility information element with an ExplicitEctExecute return error component indicating "notAvailable" and remains in the same ECT and call states.

Selection: IUT supports ECT with neither call in the Held state PICS: MC 16.

ECT_N02_037 clause 9.2.2.2.2

optional

Ensure that the IUT in the ECT Idle state with CR1 in call state N10 (Held) and CR2 in call state N04 (Idle) and CR3 in call state N10 (Idle) receiving a FACILITY message with CR1 containing a Facility information element with an ExplicitEctExecute invoke component with a LinkId value previously assigned on CR2 and the network cannot accept the transfer request due to internal network restrictions,

responds with a FACILITY message with CR1 containing a Facility information element with an ExplicitEctExecute return error component indicating "notAvailable" and remains in the same ECT and call states

Selection: IUT supports ECT from state N04. PICS: MC 11.

Selection: IUT can handle at least 2 active non-held calls and at least one held call, all on the same data link connection.

ECT_N02_038 clause 9.2.2.2.2

optional

Ensure that the IUT in the ECT Idle state with CR1 in call state N04 (Held) and CR2 in call state N10 (Idle) and CR3 in call state N10 (Idle) receiving a FACILITY message with CR1 containing a Facility information element with an ExplicitEctExecute invoke component with a LinkId value previously assigned on CR2 and the network cannot accept the transfer request due to internal network restrictions,

responds with a FACILITY message with CR1 containing a Facility information element with an ExplicitEctExecute return error component indicating "notAvailable" and remains in the same ECT and call states.

Selection: IUT supports ECT from state N04. PICS: MC 11.

Selection: IUT supports HOLD in state N04. HOLD PICS: MC 3.2.

Selection: IUT can handle at least 2 active non-held calls and at least one held call, all on the same data link connection.

ECT_N02_039 clause 9.2.2.2.2

optional

Ensure that the IUT in the ECT Idle state with CR1 in call state N10 (Held) and CR2 in call state N10 (Idle) and CR3 in call state N10 (Idle) receiving a FACILITY message with CR1 containing a Facility information element with an ExplicitEctExecute invoke component with a LinkId value previously assigned on CR2 and the network cannot accept the request due to internal network restrictions,

responds with a FACILITY message with CR1 containing a Facility information element with an ExplicitEctExecute return error component indicating "notAvailable" and remains in the same ECT and call states.

Selection: IUT can handle at least 2 active non-held calls and at least one held call, all on the same data link connection.

ECT N02 040 clause 9.2.2.2.2

optional

Ensure that the IUT in the ECT Idle state with CR1 in call state N10 (Idle) and CR2 in call state N04 (Idle) receiving a FACILITY message with CR1 containing a Facility information element with an ExplicitEctExecute invoke component with a LinkId value previously assigned on CR2 and the network cannot accept the transfer request due to internal network restrictions,

responds with a FACILITY message with CR1 containing a Facility information element with an ExplicitEctExecute return error component indicating "notAvailable" and remains in the same ECT and call states.

Selection: IUT supports ECT from state N04. PICS: MC 11.

Selection: IUT supports ECT with neither call in the Held state PICS: MC 16.

ECT_N02_041 clause 9.2.2.2.2

optional

Ensure that the IUT in the ECT Idle state with CR1 in call state N04 (Idle) and CR2 in call state N10 (Idle) receiving a FACILITY message with CR1 containing a Facility information element with an ExplicitEctExecute invoke component with a LinkId value previously assigned on CR2 and the network cannot accept the transfer request due to internal network restrictions

responds with a FACILITY message with CR1 containing a Facility information element with an ExplicitEctExecute return error component indicating "notAvailable" and remains in the same ECT and call states.

Selection: IUT supports ECT from state N04. PICS: MC 11.

Selection: IUT supports ECT with neither call in the Held state PICS: MC 16.

ECT_N02_042 clause 9.2.2.2.2

optional

Ensure that the IUT in the ECT Idle state with CR1 in call state N10 (Idle) and CR2 in call state N10 (Idle) receiving a FACILITY message with CR1 containing a Facility information element with an ExplicitEctExecute invoke component with a LinkId value previously assigned on CR2 and the network cannot accept the transfer request due to internal network restrictions,

responds with a FACILITY message with CR1 containing a Facility information element with an ExplicitEctExecute return error component indicating "notAvailable" and remains in the same ECT and call states.

Selection: IUT supports ECT with neither call in the Held state PICS: MC 16.

ECT N02 043 clause 9.2.2.2.2

mandatory

Ensure that the IUT in the ECT Idle state with CR1 in call state N02 and CR2 in call state N10 (Idle) receiving a FACILITY message with CR1 containing a Facility information element with an ExplicitEctExecute invoke component with valid LinkId value,

responds with a FACILITY message with CR1 containing a Facility information element with an ExplicitEctExecute return error component indicating "invalidCallState" and remains in the same ECT and call states.

ECT_N02_044 clause 9.2.2.2.2

mandatory

Ensure that the IUT in the ECT Idle state with CR1 in call state N03 and CR2 in call state N10 (Idle) receiving a FACILITY message with CR1 containing a Facility information element with an ExplicitEctExecute invoke component with valid LinkId value,

responds with a FACILITY message with CR1 containing a Facility information element with an ExplicitEctExecute return error component indicating "invalidCallState" and remains in the same ECT and call states.

ECT_N02_045 clause 9.2.2.2.2

mandatory

Ensure that the IUT in the ECT Idle state with CR1 in call state N06 and CR2 in call state N10 (Idle) receiving a FACILITY message with CR1 containing a Facility information element with an ExplicitEctExecute invoke component with valid LinkId value,

responds with a FACILITY message with CR1 containing a Facility information element with an ExplicitEctExecute return error component indicating "invalidCallState" and remains in the same ECT and call states.

ECT_N02_046 clause 9.2.2.2.2

mandatory

Ensure that the IUT in the ECT Idle state with CR1 in call state N07 and CR2 in call state N10 (Idle) receiving a FACILITY message with CR1containing a Facility information element with an ExplicitEctExecute invoke component with valid LinkId value,

responds with a FACILITY message with CR1 containing a Facility information element with an ExplicitEctExecute return error component indicating "invalidCallState" and remains in the same ECT and call states.

ECT N02 047 clause 9.2.2.2.2

mandatory

Ensure that the IUT in the ECT Idle state with CR1 in call state N09 and CR2 in call state N10 (Idle) receiving a FACILITY message with CR1 containing a Facility information element with an ExplicitEctExecute invoke component with valid LinkId value,

responds with a FACILITY message with CR1 containing a Facility information element with an ExplicitEctExecute return error component indicating "invalidCallState" and remains in the same ECT and call states.

ECT N02 048 clause 9.2.2.2.2

mandatory

Ensure that the IUT in the ECT Idle state with CR1 in call state N12 and CR2 in call state N10 (Idle) receiving a FACILITY message with CR1 containing a Facility information element with an ExplicitEctExecute invoke component with valid LinkId value,

responds with a FACILITY message with CR1 containing a Facility information element with an ExplicitEctExecute return error component indicating "invalidCallState" and remains in the same ECT and call states.

ECT N02 049 clause 9.2.2.2.2

mandatory

Ensure that the IUT in the ECT Idle state with CR1 in call state N19 and CR2 in call state N10 (Idle) receiving a FACILITY message with CR1 containing a Facility information element with an ExplicitEctExecute invoke component with valid LinkId value,

responds with a FACILITY message with CR1 containing a Facility information element with an ExplicitEctExecute return error component indicating "invalidCallState" and remains in the same ECT and call states

ECT N02 050 clause 9.2.2.2.2

optional

Ensure that the IUT in the ECT Idle state with CR1in call state N25 and CR2 in call state N10 (Idle) receiving a FACILITY message with CR1 containing a Facility information element with an ExplicitEctExecute invoke component with valid LinkId value,

responds with a FACILITY message with CR1 containing a Facility information element with an ExplicitEctExecute return error component indicating "invalidCallState" and remains in the same ECT and call states

Selection: IUT supports overlap receiving. Basic Call PICS: MCn 2.2.

ECT_N02_051 clause 9.2.2.2.2

optional

Ensure that the IUT in the ECT Idle state with CR1 in call state N02 and CR2 in call state N04 (Idle) receiving a FACILITY message with CR1 containing a Facility information element with an ExplicitEctExecute invoke component with valid LinkId value,

responds with a FACILITY message with CR1 containing a Facility information element with an ExplicitEctExecute return error component indicating "invalidCallState" and remains in the same ECT and call states

Selection: IUT supports ECT from state N04. PICS: MC 11.

ECT_N02_052 clause 9.2.2.2.2

optional

Ensure that the IUT in the ECT Idle state with CR1 in call state N03 and CR2 in call state N04 (Idle) receiving a FACILITY message with CR1 containing a Facility information element with an ExplicitEctExecute invoke component with valid LinkId value,

responds with a FACILITY message with CR1 containing a Facility information element with an ExplicitEctExecute return error component indicating "invalidCallState" and remains in the same ECT and call states.

Selection: IUT supports ECT from state N04. PICS: MC 11.

ECT_N02_053 clause 9.2.2.2.2

optional

Ensure that the IUT in the ECT Idle state with CR1 in call state N06 and CR2 in call state N04 (Idle) receiving a FACILITY message with CR1 containing a Facility information element with an ExplicitEctExecute invoke component with valid LinkId value,

responds with a FACILITY message with CR1 containing a Facility information element with an ExplicitEctExecute return error component indicating "invalidCallState" and remains in the same ECT and call states.

Selection: IUT supports ECT from state N04. PICS: MC 11.

ECT N02 054 clause 9.2.2.2.2

optional

Ensure that the IUT in the ECT Idle state with CR1 in call state N07 and CR2 in call state N04 (Idle) receiving a FACILITY message with CR1 containing a Facility information element with an ExplicitEctExecute invoke component with valid LinkId value,

responds with a FACILITY message with CR1 containing a Facility information element with an ExplicitEctExecute return error component indicating "invalidCallState" and remains in the same ECT and call states.

ECT_N02_055 clause 9.2.2.2.2

optional

Ensure that the IUT in the ECT Idle state with CR1 in call state N09 and CR2 in call state N04 (Idle) receiving a FACILITY message with CR1 containing a Facility information element with an ExplicitEctExecute invoke component with valid LinkId value,

responds with a FACILITY message with CR1 containing a Facility information element with an ExplicitEctExecute return error component indicating "invalidCallState" and remains in the same ECT and call states

Selection: IUT supports ECT from state N04. PICS: MC 11.

ECT_N02_056 clause 9.2.2.2.2

optional

Ensure that the IUT in the ECT Idle state with CR1 in call state N12 and CR2 in call state N04 (Idle) receiving a FACILITY message with CR1 containing a Facility information element with an ExplicitEctExecute invoke component with valid LinkId value,

responds with a FACILITY message with CR1 containing a Facility information element with an ExplicitEctExecute return error component indicating "invalidCallState" and remains in the same ECT and call states.

Selection: IUT supports ECT from state N04. PICS: MC 11.

ECT_N02_057 clause 9.2.2.2.2

optional

Ensure that the IUT in the ECT Idle state with CR1 in call state N19 and CR2 in call state N04 (Idle) receiving a FACILITY message with CR1 containing a Facility information element with an ExplicitEctExecute invoke component with valid LinkId value,

responds with a FACILITY message with CR1 containing a Facility information element with an ExplicitEctExecute return error component indicating "invalidCallState" and remains in the same ECT and call states.

Selection: IUT supports ECT from state N04. PICS: MC 11.

ECT N02 058 clause 9.2.2.2.2

optional

Ensure that the IUT in the ECT Idle state with CR1 in call state N25 and CR2 in call state N04 (Idle) receiving a FACILITY message with CR1 containing a Facility information element with an ExplicitEctExecute invoke component with valid LinkId value,

responds with a FACILITY message with CR1 containing a Facility information element with an ExplicitEctExecute return error component indicating "invalidCallState" and remains in the same ECT and call states.

Selection: IUT supports ECT from state N04. PICS: MC 11.

Selection: IUT supports overlap receiving. Basic Call PICS: MCn 2.2.

ECT_N02_059 clause 9.2.2.2.2

optional

Ensure that the IUT in the ECT Idle state with CR1 in state N04 (Idle) and CR2 in state N04 (Idle) and CR3 in call state N10 (Held) receiving a FACILITY message with CR1 containing a Facility information element with an ExplicitEctExecute invoke component with a LinkId value previously assigned on CR2,

responds with a FACILITY message with CR1 containing a Facility information element with an ExplicitEctExecute return error component indicating "invalidCallState" and remains in the same ECT and call states.

Selection: IUT supports ECT from state N04. PICS: MC 11.

Selection: IUT can handle at least 2 active non-held calls and at least one held call, all on the same data link connection.

ECT_N02_060 clause 9.2.2.2.2

optional

Ensure that the IUT in the ECT Idle state with CR1 in call state N10 (Held) and CR2 in call state N10 (Held) and CR3 in call state N10 (Idle) receiving a FACILITY message with CR1 containing a Facility information element with an ExplicitEctExecute invoke component with a LinkId value previously assigned on CR2,

responds with a FACILITY message with CR1 containing a Facility information element with an ExplicitEctExecute return error component indicating "invalidCallState" and remains in the same ECT and call states.

ECT N02 061 clause 9.2.2.2.2

optional

Ensure that the IUT in the ECT Idle state with CR1 in call state N10 (Held) and CR2 in call state N04 (Held) and CR3 in call state N10 (Idle) receiving a FACILITY message with CR1 containing a Facility information element with an ExplicitEctExecute invoke component with a LinkId value previously assigned on CR2,

responds with a FACILITY message with CR1 containing a Facility information element with an ExplicitEctExecute return error component indicating "invalidCallState" and remains in the same ECT and call states.

Selection: IUT supports ECT from state N04. PICS: MC 11.

Selection: IUT can handle at least 2 active non-held calls and at least one held call, all on the same data link connection.

ECT_N02_062 clause 9.2.2.2.2

Ensure that the IUT in the ECT Idle state with CR1 in call state N04 (Held) and CR2 in call state N04 (Idle) and CR3 in call state N10 (Idle) receiving a FACILITY message with CR1 containing a Facility information element with an ExplicitEctExecute invoke component with a LinkId value previously assigned on CR2,

responds with a FACILITY message with CR1 containing a Facility information element with an ExplicitEctExecute return error component indicating "invalidCallState" and remains in the same ECT and call states.

optional

Selection: IUT supports ECT from state N04. PICS: MC 11.

Selection: IUT can handle at least 2 active non-held calls and at least one held call, all on the same data link connection.

ECT_N02_063 clause 9.2.2.2.2 optional

Ensure that the IUT in the ECT Idle state with CR1 in call state N04 (Held) and CR2 in call state N04 (Held) and CR3 in call state N10 (Idle) receiving a FACILITY message with CR1 containing a Facility information element with an ExplicitEctExecute invoke component with a LinkId value previously assigned on CR2,

responds with a FACILITY message with CR1 containing a Facility information element with an ExplicitEctExecute return error component indicating "invalidCallState" and remains in the same ECT and call states.

Selection: IUT supports ECT from state N04. PICS: MC 11.

Selection: IUT can handle at least 2 active non-held calls and at least one held call, all on the same data link connection.

ECT_N02_064 clause 9.2.2.2.2 optional

Ensure that the IUT in the ECT Idle state with CR1 in call state N04 (Held) and CR2 in call state N10 (Held) and CR3 in call state N10 (Idle) receiving a FACILITY message with CR1 containing a Facility information element with an ExplicitEctExecute invoke component with a LinkId value previously assigned on CR2,

responds with a FACILITY message with CR1 containing a Facility information element with an ExplicitEctExecute return error component indicating "invalidCallState" and remains in the same ECT and call states.

Selection: IUT supports HOLD in state N04.

Selection: IUT can handle at least 2 active non-held calls and at least one held call, all on the same data link connection.

ECT N02 065 clause 9.2.2.2.2 optional

Ensure that the IUT in the ECT Idle state with CR1 in call state N10 (Held) and CR2 in call state N04 (Idle) and CR3 in call state N10 (Idle) receiving a FACILITY message with CR1 containing a Facility information element with an ExplicitEctExecute invoke component with valid LinkId value and another service is already activated and this service interaction is not allowed,

responds with a FACILITY message with CR1 containing a Facility information element with an ExplicitEctExecute return error component indicating "supplementaryServiceInteractionNotAllowed" and remains in the same ECT and call states.

Selection: IUT supports ECT from state N04. PICS: MC 11.

ECT_N02_066 clause 9.2.2.2.2

optional

Ensure that the IUT in the ECT Idle state with CR1 in call state N04 (Held) and CR2 in call state N10 (Idle) and CR3 in call state N10 (Idle) receiving a FACILITY message with CR1 containing a Facility information element with an ExplicitEctExecute invoke component with valid LinkId value and another service is already activated and this service interaction is not allowed,

responds with a FACILITY message with CR1 containing a Facility information element with an ExplicitEctExecute return error component indicating "supplementaryServiceInteractionNotAllowed" and remains in the same ECT and call states.

Selection: IUT supports ECT from state N04. PICS: MC 11.

Selection: IUT supports HOLD in state N04. HOLD PICS: MC 3.2.

Selection: IUT can handle at least 2 active non-held calls and at least one held call, all on the same data link connection.

ECT_N02_067 clause 9.2.2.2.2

optional

Ensure that the IUT in the ECT Idle state with CR1 in call state N10 (Held) and CR2 in call state N10 (Idle) and CR3 in call state N10 (Idle) receiving a FACILITY message with CR1 containing a Facility information element with an ExplicitEctExecute invoke component with valid LinkId value and another service is already activated and this service interaction is not allowed,

responds with a FACILITY message with CR1 containing a Facility information element with an ExplicitEctExecute return error component indicating "supplementaryServiceInteractionNotAllowed" and remains in the same ECT and call states.

Selection: IUT can handle at least 2 active non-held calls and at least one held call, all on the same data link connection.

ECT_N02_068 clause 9.2.2.2.2

optional

Ensure that the IUT in the ECT Idle state with CR1 in call state N10 (Idle) and CR2 in call state N04 (Idle) and receiving a FACILITY message with CR1 containing a Facility information element with an ExplicitEctExecute invoke component with valid LinkId value and another service is already activated and this service interaction is not allowed, responds with a FACILITY message with CR1 containing a Facility information element with an ExplicitEctExecute return error component indicating "supplementaryServiceInteractionNotAllowed" and remains in the same ECT and call states.

Selection: IUT supports ECT from state N04. PICS: MC 11.

Selection: IUT supports ECT with neither call in the Held state PICS: MC 16.

ECT_N02_069 clause 9.2.2.2.2

optional

Ensure that the IUT in the ECT Idle state with CR1 in call state N04 (Idle) and CR2 in call state N10 (Idle) and receiving a FACILITY message with CR1 containing a Facility information element with an ExplicitEctExecute invoke component with valid LinkId value and another service is already activated and this service interaction is not allowed, responds with a FACILITY message with CR1 containing a Facility information element with an ExplicitEctExecute return error component indicating "supplementaryServiceInteractionNotAllowed" and

Selection: IUT supports ECT from state N04. PICS: MC 11.

remains in the same ECT and call states.

Selection: IUT supports ECT with neither call in the Held state PICS: MC 16.

ECT N02 070 clause 9.2.2.2.2

optional

Ensure that the IUT in the ECT Idle state with CR1 in call state N10 (Idle) and CR2 in call state N10 (Idle) and receiving a FACILITY message with CR1 containing a Facility information element with an ExplicitEctExecute invoke component with valid LinkId value and another service is already activated and this service interaction is not allowed, responds with a FACILITY message with CR1 containing a Facility information element with an ExplicitEctExecute return error component indicating "supplementaryServiceInteractionNotAllowed" and

remains in the same ECT and call states.

Selection: IUT supports ECT with neither call in the Held state PICS: MC 16.

ECT N02 071 clause 9.2.2.2.2

optional

Ensure that the IUT in the ECT Idle state with CR1 in call state N10 (Held) and CR2 in call state N04 (Idle) and CR3 in call state N10 (Idle) receiving a FACILITY message with CR1 containing a Facility information element with an ExplicitEctExecute invoke component including a LinkId value which has not been assigned,

responds with a FACILITY message with CR1 containing a Facility information element with an ExplicitEctExecute return error component indicating "LinkIdNotAssignedByNetwork" and remains in the same ECT and call states.

Selection: IUT supports ECT from state N04. PICS: MC 11.

Selection: IUT can handle at least 2 active non-held calls and at least one held call, all on the same data link connection.

ECT_N02_072 clause 9.2.2.2.2

optional

Ensure that the IUT in the ECT Idle state with CR1 in call state N04 (Held) and CR2 in call state N10 (Idle) and CR3 in call state N10 (Idle) receiving a FACILITY message with CR1 containing a Facility information element with an ExplicitEctExecute invoke component including a LinkId value which has not been assigned,

responds with a FACILITY message with CR1 containing a Facility information element with an ExplicitEctExecute return error component indicating "LinkIdNotAssignedByNetwork" and remains in the same ECT and call states.

Selection: IUT supports ECT from state N04. PICS: MC 11.

Selection: IUT supports HOLD in state N04. HOLD PICS: MC 3.2.

Selection: IUT can handle at least 2 active non-held calls and at least one held call, all on the same data link

connection.

ECT N02 073 clause 9.2.2.2.2

optional

Ensure that the IUT in the ECT Idle state with CR1 in call state N10 (Held) and CR2 in call state N10 (Idle) and CR3 in call state N10 (Idle) receiving a FACILITY message with CR1 containing a Facility information element with an ExplicitEctExecute invoke component including a LinkId value which has not been assigned,

responds with a FACILITY message with CR1 containing a Facility information element with an ExplicitEctExecute return error component indicating "LinkIdNotAssignedByNetwork" and remains in the same ECT and call states.

Selection: IUT can handle at least 2 active non-held calls and at least one held call, all on the same data link connection.

ECT_N02_074 clause 9.2.2.2.2

optional

Ensure that the IUT in the ECT Idle state with CR1 in call state N10 (Idle) and CR2 in call state N04 (Idle) and receiving a FACILITY message with CR1 containing a Facility information element with an ExplicitEctExecute invoke component including a LinkId value which has not been assigned,

responds with a FACILITY message with CR1 containing a Facility information element with an ExplicitEctExecute return error component indicating "LinkIdNotAssignedByNetwork" and remains in the same ECT and call states.

Selection: IUT supports ECT from state N04. PICS: MC 11.

Selection: IUT supports ECT with neither call in the Held state PICS: MC 16.

ECT N02 075 clause 9.2.2.2.2

optional

Ensure that the IUT in the ECT Idle state with CR1 in call state N04 (Idle) and CR2 in call state N10 (Idle) and receiving a FACILITY message with CR1 containing a Facility information element with an ExplicitEctExecute invoke component including a LinkId value which has not been assigned,

responds with a FACILITY message with CR1 containing a Facility information element with an ExplicitEctExecute return error component indicating "LinkIdNotAssignedByNetwork" and remains in the same ECT and call states.

Selection: IUT supports ECT from state N04. PICS: MC 11.

Selection: IUT supports ECT with neither call in the Held state PICS: MC 16.

ECT N02 076 clause 9.2.2.2.2

optional

Ensure that the IUT in the ECT Idle state with CR1 in call state N10 (Idle) and CR2 in call state N10 (Idle) and receiving a FACILITY message with CR1 containing a Facility information element with an ExplicitEctExecute invoke component including a LinkId value which has not been assigned,

responds with a FACILITY message with CR1 containing a Facility information element with an ExplicitEctExecute return error component indicating "LinkIdNotAssignedByNetwork" and remains in the same ECT and call states.

Selection: IUT supports ECT with neither call in the Held state PICS: MC 16.

5.2.1.2 Remote user procedures

ECT_N03_001 clause 9.2.4

mandatory

Ensure that the IUT in state N10 in order to convey the following: information that the call has been transferred to another user in state U10; unrestricted number information of the user to which the call has been transferred to; and to request subaddress information,

sends a FACILITY message containing:

- a Notification indicator information element coded as "call transferred, active";
- a Redirection number information element containing:

```
presentation indicator = "presentation allowed";
numbering plan identifier = "ISDN/telephony numbering plan" or "unknown";
type of number = "international number", "national number" or "unknown"; and
the ISDN number of the other remote user;
```

a Facility information element with a RequestSubaddress invoke component;

and remains in the same state.

ECT N03 002 clause 9.2.4

optional

Ensure that the IUT in state N10, in order to convey the following: information that the call has been transferred to another user in state U10; restricted number information of the user to which the call has been transferred to; and to request subaddress information.

sends a FACILITY message containing:

- a Notification indicator information element coded as "call transferred, active";
- a Redirection number information element containing:

```
presentation indicator = "presentation restricted";
numbering plan identifier = "unknown";
type of number = "unknown"; and
no ISDN number;
```

a Facility information element with a RequestSubaddress invoke component;

and remains in the same state.

Selection: IUT supports the COLR service.

ECT_N03_003 clause 9.2.4

mandatory

Ensure that the IUT in state N10, in order to convey the following: information that the call has been transferred to another user in state U10; information that number information of the user to which the call has been transferred to is not available; and to request subaddress information,

sends a FACILITY message containing:

- a Notification indicator information element coded as "call transferred, active";
- a Redirection number information element containing:

```
presentation indicator = "number not available due to interworking";
numbering plan identifier = "unknown";
type of number = "unknown";
no ISDN number;
```

a Facility information element with a RequestSubaddress invoke component;

and remains in the same state.

ECT_N03_004 clause 9.2.4

mandatory

Ensure that the IUT in state N10, in order to convey subaddress information of another user, sends a FACILITY message containing a Facility information element with a SubaddressTransfer invoke component including the subaddress of the other user and remains in the same state.

ECT N03 005 clause 9.2.5

optional

Ensure that the IUT in state N10, in order to convey the information that the call has been transferred to a user in state U07, and to request subaddress information,

sends a FACILITY message containing:

- a Notification indicator information element coded as "call transferred, alerting";
- a Facility information element with a RequestSubaddress invoke component;

and remains in the same state.

Selection: IUT supports ECT from state N04. PICS: MC 11.

ECT N03 006 clause 9.2.5

optional

Ensure that the IUT in state N07 in order to convey the following: information that the call has been transferred to a user in state U10; unrestricted number information of the user to which the call has been transferred to, sends a NOTIFY message containing:

- a Notification indicator information element coded as "call transferred, active";
- a Redirection number information element containing:

```
presentation indicator = "presentation allowed";
numbering plan identifier = "ISDN/telephony numbering plan" or "unknown";
type of number = "international number", "national number" or "unknown"; and
the ISDN number of the other remote user;
```

and remains in the same state.

ECT_N03_007 clause 9.2.5

optional

Ensure that the IUT in state N07, in order to convey the following: information that the call has been transferred to a user in state U10; and restricted number information of the user to which the call has been transferred, sends a NOTIFY message containing:

a Notification indicator information element coded as "call transferred, active";

a Redirection number information element containing:

```
presentation indicator = "presentation restricted";
numbering plan identifier = "unknown";
type of number = "unknown"; and
no ISDN number;
```

and remains in the same state.

Selection: IUT supports ECT from state N04. PICS: MC 11.

Selection: IUT supports the COLR service.

ECT_N03_008 clause 9.2.5

optional

Ensure that the IUT in state N07 in order to convey the following: information that the call has been transferred to a user in state U10; and information that number information of the user to which the call has been transferred to is not available,

sends a NOTIFY message containing:

- a Notification indicator information element coded as "call transferred, active";
- a Redirection number information element containing:

```
presentation indicator = "number not available due to interworking";
numbering plan identifier = "unknown";
type of number = "unknown"; and
no ISDN number;
```

and remains in the same state.

Selection: IUT supports ECT from state N04. PICS: MC 11.

ECT_N03_009 clause 9.2.5

optional

Ensure that the IUT in state N07, in order to convey subaddress information of the other user, sends a FACILITY message containing a Facility information element with a SubaddressTransfer invoke component including the subaddress of the other user and remains in the same state.

ECT_N03_010 clause 9.2.5

optional

Ensure that the IUT in state N10 in order to convey the following: information that the call has been transferred to a user in state U08; unrestricted number information of the user to which the call has been transferred to; and subaddress information of the other user,

sends a FACILITY message containing:

- a Notification indicator information element coded as "call transferred, active";
- a Redirection number information element containing:

```
presentation indicator = "presentation allowed";
numbering plan identifier = "ISDN/telephony numbering plan" or "unknown";
type of number = "international number", "national number" or "unknown"; and
```

a Facility information element with the SubaddressTransfer invoke component including the subaddress of the other remote user;

and remains in the same state.

Selection: IUT supports ECT from state N04. PICS: MC 11.

the ISDN number of the other remote user;

ECT N03 011 clause 9.2.5

optional

Ensure that the IUT in state N10, in order to convey the following: information that the call has been transferred to a user in state U08; and restricted number information of the user to which the call has been transferred to; and subaddress information of the other user,

sends a FACILITY message containing:

- a Notification indicator information element coded as "call transferred, active";
- a Redirection number information element containing:

```
presentation indicator = "presentation restricted";
numbering plan identifier = "unknown";
type of number = "unknown"; and
no ISDN number;
```

a Facility information element with the SubaddressTransfer invoke component including the subaddress of the other remote user;

and remains in the same state.

ECT_N03_012 clause 9.2.5

optional

Ensure that the IUT in state N10, in order to convey the following: information that the call has been transferred to a user in state U08; and unknown number information of the user to which the call has been transferred to; and subaddress information of the other user,

sends a FACILITY message containing:

- a Notification indicator information element coded as "call transferred, active";
- a Redirection number information element containing:

```
presentation indicator = "number not available due to interworking";
numbering plan identifier = "unknown";
type of number = "unknown"; and
no ISDN number;
```

a Facility information element with the SubaddressTransfer invoke component including the subaddress of the other remote user;

and remains in the same state.

Selection: IUT supports ECT from state N04. PICS: MC 11.

ECT N03 013 clause 9.2.5

optional

Ensure that the IUT in state N10, in order to convey the following: information that the call has been transferred to a user in state U08; and unrestricted number information of the user to which the call has been transferred to; and NO subaddress information of the other user,

sends a NOTIFY message containing:

- a Notification indicator information element coded as "call transferred, active";
- a Redirection number information element containing:

```
presentation indicator = "presentation allowed";
numbering plan identifier = "ISDN/telephony numbering plan" or "unknown";
type of number = "international number", "national number" or "unknown"; and
the ISDN number of the other remote user;
```

and remains in the same state.

ECT_N03_014 clause 9.2.5

optional

Ensure that the IUT in state N10, in order to convey the following: information that the call has been transferred to a user in state U08; and restricted number information of the user to which the call has been transferred to; and NO subaddress information of the other user,

sends a NOTIFY message containing:

- a Notification indicator information element coded as "call transferred, active";
- a Redirection number information element containing:

```
presentation indicator = "presentation restricted";
numbering plan identifier = "unknown";
type of number = "unknown"; and
no ISDN number;
```

and remains in the same state.

Selection: IUT supports ECT from state N04. PICS: MC 11.

Selection: IUT supports the COLR service.

ECT_N03_015 clause 9.2.5

optional

Ensure that the IUT in state N10 in order to convey the following: information that the call has been transferred to a user in state U08; and unknown number information of the user to which the call has been transferred to; and NO subaddress information of the other user,

sends a NOTIFY message containing:

- a Notification indicator information element coded as "call transferred, active";
- a Redirection number information element containing:

```
presentation indicator = "number not available due to interworking";
numbering plan identifier = "unknown";
type of number = "unknown"; and
no ISDN number;
```

and remains in the same state.

Selection: IUT supports ECT from state N04. PICS: MC 11.

5.2.2 Network (T)

5.2.2.1 Served user connected

5.2.2.1.1 Mechanism to avoid looping of uncontrolled circuits

Selection: IUT implements "the mechanism to avoid looping of uncontrolled circuits". PICS: MC 11.

ECT_N04_001 clause 10.3.1

Ensure that the IUT in the ECT Idle state and in state N10 (Idle) receiving a FACILITY message containing a Facility information element with an EctLoopTest invoke component and the IUT supports the loop checking for this particular call,

responds with a FACILITY message containing a Facility information element with an EctLoopTest return result component and remains in the same state.

mandatory

ECT_N04_002 clause 10.3.2 mandatory

Ensure that the IUT in the ECT Idle state and in state N10 (Idle) receiving a FACILITY message containing a Facility information element with an EctLoopTest invoke component and the IUT does not support the loop checking for this particular call,

responds with a FACILITY message containing a Facility information element with an EctLoopTest return error component indicating "notAvailable" and remains in the same state.

ECT N04 003 clause 10.3 mandatory

Ensure that the IUT in the ECT Idle state and in state N10 (Idle) receiving a FACILITY message containing a Facility information element with an EctLoopTest invoke component,

responds with a FACILITY message containing a Facility information element with an EctLoopTest return result component;

or

responds with a FACILITY message containing a Facility information element with an EctLoopTest return error component indicating "notAvailable".

And remains in the same state.

5.2.2.1.2 Call transfer performed by the public ISDN, served user is connected to the private ISDN

Selection: IUT supports procedures to invoke call transfer in the public network PICS: MC 15.

ECT_N05_001 clause 9.2.2.1.1 optional

Ensure that the IUT in the ECT Idle state with CR1 in call state N10 (Idle) and CR2 in call state N04 (Idle) receiving a valid FACILITY message with CR2 containing a Facility information element with an EctLinkIdRequest invoke component and the request is accepted,

responds with a FACILITY message with CR2 containing a Facility information element with an EctLinkIdRequest return result component including a LinkId value and remains in the same ECT and call states.

Selection: IUT supports ECT from state N04. PICS: MC 11.

ECT_N05_002 clause 10.4, 9.2.2.1.1 optional

Ensure that the IUT in the ECT Idle state with CR1 in call state N04 (Idle) and CR2 in call state N10 (Idle) receiving a valid FACILITY message with CR2 containing a Facility information element with an EctLinkIdRequest invoke component and the request is accepted,

responds with a FACILITY message with CR2 containing a Facility information element with an EctLinkIdRequest return result component including a LinkId value and remains in the same ECT and call states.

Selection: IUT supports ECT from state N04. PICS: MC 11.

ECT_N05_003 clause 10.4, 9.2.2.1.1 mandatory

Ensure that the IUT in the ECT Idle state with CR1 in call state N10 (Idle) and CR2 in call state N10 (Idle) receiving a valid FACILITY message with CR2 containing a Facility information element with an EctLinkIdRequest invoke component and the request is accepted,

responds with a FACILITY message with CR2 containing a Facility information element with an EctLinkIdRequest return result component including a LinkId value and remains in the same ECT and call states.

ECT_N05_004 clause 10.4, s 9.2.2.2.1, 9.2.3 optional

Ensure that the IUT in the ECT Idle state with CR1 in call state N10 (Idle) and CR2 in call state N04 (Idle) receiving a valid FACILITY message with CR1 containing a Facility information element with an ExplicitEctExecute invoke component with a LinkId value previously assigned on CR2,

releases the LinkId value;

sends a DISCONNECT message with CR1 containing a Facility information element with an ExplicitEctExecute return result component;

sends a DISCONNECT message with CR2;

and remains in the ECT state and enters call state N12 with CR1 and CR2.

ECT_N05_005 clause 10.4, s 9.2.2.2.1, 9.2.3

optional

Ensure that the IUT in the ECT Idle state with CR1 in call state N04 (Idle) and CR2 in call state N10 (Idle) receiving a valid FACILITY message with CR1 containing a Facility information element with an ExplicitEctExecute invoke component with a LinkId value previously assigned on CR2,

releases the LinkId value;

sends a DISCONNECT message with CR1 containing a Facility information element with an ExplicitEctExecute return result component;

sends a DISCONNECT message with CR2;

and remains in the ECT state and enters call state N12 with CR1 and CR2.

Selection: IUT supports ECT from state N04. PICS: MC 11.

ECT_N05_006 clause 10.4, s 9.2.2.2.1, 9.2.3

Ensure that the IUT in the ECT Idle state with CR1 in call state N10 (Idle) and CR2 in call state N10 (Idle) receiving a valid FACILITY message with CR1 containing a Facility information element with an ExplicitEctExecute invoke component with a LinkId value previously assigned on CR2,

releases the LinkId value;

sends a DISCONNECT message with CR1 containing a Facility information element with an ExplicitEctExecute return result component;

sends a DISCONNECT message with CR2;

and remains in the ECT state and enters call state N12 with CR1 and CR2.

ECT_N05_007 clause 10.4, 9.2.2.1.2

optional

mandatory

Ensure that the IUT in the ECT Idle state with CR1 in call state N10 (Idle) and CR2 in call state N04 (Idle) receiving a FACILITY message with CR2 containing a Facility information element with an EctLinkIdRequest invoke component and where it is unable to allocate a LinkId,

responds with a FACILITY message with CR2 containing a Facility information element with an EctLinkIdRequest return error component indicating "resourceUnavailable" and remains in the same ECT and call states.

Selection: IUT supports ECT from state N04. PICS: MC 11.

ECT_N05_008 clause 10.4, 9.2.2.1.2

optional

Ensure that the IUT in the ECT Idle state with CR1 in call state N04 (Idle) and CR2 in call state N10 (Idle) receiving a FACILITY message with CR2 containing a Facility information element with an EctLinkIdRequest invoke component and where it is unable to allocate a LinkId,

responds with a FACILITY message with CR2 containing a Facility information element with an EctLinkIdRequest return error component indicating "resourceUnavailable" and remains in the same ECT and call states.

Selection: IUT supports ECT from state N04. PICS: MC 11.

ECT_N05_009 clause 10.4, 9.2.2.1.2

mandatory

Ensure that the IUT in the ECT Idle state with CR1 in call state N10 (Idle) and CR2 in call state N10 (Idle) receiving a FACILITY message with CR2 containing a Facility information element with an EctLinkIdRequest invoke component and where it is unable to allocate a LinkId,

responds with a FACILITY message with CR2 containing a Facility information element with an EctLinkIdRequest return error component indicating "resourceUnavailable" and remains in the same ECT and call states.

ECT N05 010 clause 10.4, 9.2.2.1.2

optional

Ensure that the IUT in the ECT Idle state with CR1 in call state N10 (Idle) and CR2 in call state N04 (Idle) receiving a FACILITY message with CR2 containing a Facility information element with an EctLinkIdRequest invoke component and CR2 already has a LinkId allocated,

responds with a FACILITY message with CR2 containing a Facility information element with an EctLinkIdRequest return result component carrying the previously assigned LinkId value and remains in the same ECT and call states.

ECT N05 011 clause 10.4, 9.2.2.1.2

optional

Ensure that the IUT in the ECT Idle state with CR1 in call state N04 (Idle) and CR2 in call state N10 (Idle) receiving a FACILITY message with CR2 containing a Facility information element with an EctLinkIdRequest invoke component and CR2 already has a LinkId allocated,

responds with a FACILITY message with CR2 containing a Facility information element with an EctLinkIdRequest return result component carrying the previously assigned LinkId value and remains in the same ECT and call states.

Selection: IUT supports ECT from state N04. PICS: MC 11.

ECT_N05_012 clause 10.4, 9.2.2.1.2

mandatory

Ensure that the IUT in the ECT Idle state with CR1 in call state N10 (Idle) and CR2 in call state N10 (Idle) receiving a FACILITY message with CR2 containing a Facility information element with an EctLinkIdRequest invoke component and CR2 already has a LinkId allocated,

responds with a FACILITY message with CR2 containing a Facility information element with an EctLinkIdRequest return result component carrying the previously assigned LinkId value and remains in the same ECT and call states.

ECT_N05_013 clause 10.4, 9.2.2.2.2

optional

Ensure that the IUT in the ECT Idle state with CR1 in call state N10 (Idle) and CR2 in call state N04 (Idle) and receiving a FACILITY message with CR1 containing a Facility information element with an ExplicitEctExecute invoke component (with valid LinkId value) and the ECT supplementary service is not subscribed to,

responds with a FACILITY message with CR1 containing a Facility information element with an ExplicitEctExecute return error component indicating "notSubscribed" or "LinkIdNotAssignedByNetwork" and remains in the same ECT and call states.

Selection: IUT supports ECT from state N04. PICS: MC 11.

ECT_N05_014 clause 10.4, 9.2.2.2.2

optional

Ensure that the IUT in the ECT Idle state with CR1 in call state N04 (Idle) and CR2 in call state N10 (Idle) and receiving a FACILITY message with CR1 containing a Facility information element with an ExplicitEctExecute invoke component (with valid LinkId value) and the ECT supplementary service is not subscribed to,

responds with a FACILITY message with CR1 containing a Facility information element with an ExplicitEctExecute return error component indicating "notSubscribed" or "LinkIdNotAssignedByNetwork" and remains in the same ECT and call states.

Selection: IUT supports ECT from state N04. PICS: MC 11.

ECT_N05_015 clause 10.4, 9.2.2.2.2

mandatory

Ensure that the IUT in the ECT Idle state with CR1 in call state N10 (Idle) and CR2 in call state N10 (Idle) and receiving a FACILITY message with CR1 containing a Facility information element with an ExplicitEctExecute invoke component (with valid LinkId value) and the ECT supplementary service is not subscribed to,

responds with a FACILITY message with CR1 containing a Facility information element with an ExplicitEctExecute return error component indicating "notSubscribed" or "LinkIdNotAssignedByNetwork" and remains in the same ECT and call states.

ECT_N05_016 clause 10.4, 9.2.2.2.2

optional

Ensure that the IUT in the ECT Idle state with CR1 in call state N10 (Idle) and CR2 in call state N04 (Idle) receiving a FACILITY message with CR1 containing a Facility information element with an ExplicitEctExecute invoke component with a LinkId value previously assigned on CR2 and the network recognizes a looping condition,

responds with a FACILITY message with CR1 containing a Facility information element with an ExplicitEctExecute return error component indicating "notAvailable" and remains in the same ECT and call states.

ECT_N05_017 clause 10.4, 9.2.2.2.2

optional

Ensure that the IUT in the ECT Idle state with CR1 in call state N04 (Idle) and CR2 in call state N10 (Idle) receiving a FACILITY message with CR1 containing a Facility information element with an ExplicitEctExecute invoke component with a LinkId value previously assigned on CR2 and the network recognizes a looping condition,

responds with a FACILITY message with CR1 containing a Facility information element with an ExplicitEctExecute return error component indicating "notAvailable" and remains in the same ECT and call states.

Selection: IUT supports ECT from state N04. PICS: MC 11.

ECT_N05_018 clause 10.4, 9.2.2.2.2

mandatory

Ensure that the IUT in the ECT Idle state with CR1 in call state N10 (Idle) and CR2 in call state N10 (Idle) receiving a FACILITY message with CR1 containing a Facility information element with an ExplicitEctExecute invoke component with a LinkId value previously assigned on CR2 and the network recognizes a looping condition,

responds with a FACILITY message with CR1 containing a Facility information element with an ExplicitEctExecute return error component indicating "notAvailable" and remains in the same ECT and call states.

ECT_N05_019 clause 10.4, 9.2.2.2.2

optional

Ensure that the IUT in the ECT Idle state with CR1 in call state N10 (Idle) and CR2 in call state N04 (Idle) receiving a FACILITY message with CR1 containing a Facility information element with an ExplicitEctExecute invoke component with a LinkId value previously assigned on CR2 and the network cannot accept the transfer request due to internal network restrictions,

responds with a FACILITY message with CR1 containing a Facility information element with an ExplicitEctExecute return error component indicating "notAvailable" and remains in the same ECT and call states.

Selection: IUT supports ECT from state N04. PICS: MC 11.

ECT_N05_020 clause 10.4, 9.2.2.2.2

optional

Ensure that the IUT in the ECT Idle state with CR1 in call state N04 (Idle) and CR2 in call state N10 (Idle) receiving a FACILITY message with CR1 containing a Facility information element with an ExplicitEctExecute invoke component with a LinkId value previously assigned on CR2 and the network cannot accept the transfer request due to internal network restrictions,

responds with a FACILITY message with CR1 containing a Facility information element with an ExplicitEctExecute return error component indicating "notAvailable" and remains in the same ECT and call states.

Selection: IUT supports ECT from state N04. PICS: MC 11.

ECT_N05_021 clause 10.4, 9.2.2.2.2

mandatory

Ensure that the IUT in the ECT Idle state with CR1 in call state N10 (Idle) and CR2 in call state N10 (Idle) receiving a FACILITY message with CR1 containing a Facility information element with an ExplicitEctExecute invoke component with a LinkId value previously assigned on CR2 and the network cannot accept the transfer request due to internal network restrictions.

responds with a FACILITY message with CR1 containing a Facility information element with an ExplicitEctExecute return error component indicating "notAvailable" and remains in the same ECT and call states.

ECT N05 022 clause 10.4, 9.2.2.2.2

mandatory

Ensure that the IUT in the ECT Idle state with CR1 in call state N02 and CR2 in call state N10 (Idle) receiving a FACILITY message with CR1 containing a Facility information element with an ExplicitEctExecute invoke component with valid LinkId value,

responds with a FACILITY message with CR1 containing a Facility information element with an ExplicitEctExecute return error component indicating "invalidCallState" and remains in the same ECT and call states.

ECT_N05_023 clause 10.4, 9.2.2.2.2

mandatory

Ensure that the IUT in the ECT Idle state with CR1 in call state N03 and CR2 in call state N10 (Idle) receiving a FACILITY message with CR1 containing a Facility information element with an ExplicitEctExecute invoke component with valid LinkId value,

responds with a FACILITY message with CR1 containing a Facility information element with an ExplicitEctExecute return error component indicating "invalidCallState" and remains in the same ECT and call states.

ECT N05 024 clause 10.4, 9.2.2.2.2

mandatory

Ensure that the IUT in the ECT Idle state with CR1 in call state N05 and CR2 in call state N10 (Idle) receiving a FACILITY message with CR1 containing a Facility information element with an ExplicitEctExecute invoke component with valid LinkId value,

responds with a FACILITY message with CR1 containing a Facility information element with an ExplicitEctExecute return error component indicating "invalidCallState" and remains in the same ECT and call states.

ECT N05 025 clause 10.4, 9.2.2.2.2

mandatory

Ensure that the IUT in the ECT Idle state with CR1 in call state N07 and CR2 in call state N10 (Idle) receiving a FACILITY message with CR1containing a Facility information element with an ExplicitEctExecute invoke component with valid LinkId value,

responds with a FACILITY message with CR1 containing a Facility information element with an ExplicitEctExecute return error component indicating "invalidCallState" and remains in the same ECT and call states

ECT N05 026 clause 10.4, 9.2.2.2.2

mandatory

Ensure that the IUT in the ECT Idle state with CR1 in call state N09 and CR2 in call state N10 (Idle) receiving a FACILITY message with CR1 containing a Facility information element with an ExplicitEctExecute invoke component with valid LinkId value,

responds with a FACILITY message with CR1 containing a Facility information element with an ExplicitEctExecute return error component indicating "invalidCallState" and remains in the same ECT and call states.

ECT N05 027 clause 10.4, 9.2.2.2.2

mandatory

Ensure that the IUT in the ECT Idle state with CR1 in call state N12 and CR2 in call state N10 (Idle) receiving a FACILITY message with CR1 containing a Facility information element with an ExplicitEctExecute invoke component with valid LinkId value,

responds with a FACILITY message with CR1 containing a Facility information element with an ExplicitEctExecute return error component indicating "invalidCallState" and remains in the same ECT and call states

ECT N05 028 clause 10.4, 9.2.2.2.2

mandatory

Ensure that the IUT in the ECT Idle state with CR1 in call state N19 and CR2 in call state N10 (Idle) receiving a FACILITY message with CR1 containing a Facility information element with an ExplicitEctExecute invoke component with valid LinkId value.

responds with a FACILITY message with CR1 containing a Facility information element with an ExplicitEctExecute return error component indicating "invalidCallState" and remains in the same ECT and call states

ECT_N05_029 clause 10.4, 9.2.2.2.2

optional

Ensure that the IUT in the ECT Idle state with CR1in call state N25 and CR2 in call state N10 (Idle) receiving a FACILITY message with CR1 containing a Facility information element with an ExplicitEctExecute invoke component with valid LinkId value,

responds with a FACILITY message with CR1 containing a Facility information element with an ExplicitEctExecute return error component indicating "invalidCallState" and remains in the same ECT and call states

Selection: IUT supports overlap receiving. Basic Call PICS: MCn 2.2.

ECT_N05_030 clause 10.4, 9.2.2.2.2

optional

Ensure that the IUT in the ECT Idle state with CR1 in call state N02 and CR2 in call state N04 (Idle) receiving a FACILITY message with CR1 containing a Facility information element with an ExplicitEctExecute invoke component with valid LinkId value,

responds with a FACILITY message with CR1 containing a Facility information element with an ExplicitEctExecute return error component indicating "invalidCallState" and remains in the same ECT and call states.

ECT N05 031 clause 10.4, 9.2.2.2.2

optional

Ensure that the IUT in the ECT Idle state with CR1 in call state N03 and CR2 in call state N04 (Idle) receiving a FACILITY message with CR1 containing a Facility information element with an ExplicitEctExecute invoke component with valid LinkId value,

responds with a FACILITY message with CR1 containing a Facility information element with an ExplicitEctExecute return error component indicating "invalidCallState" and remains in the same ECT and call states

Selection: IUT supports ECT from state N04. PICS: MC 11.

ECT_N05_032 clause 10.4, 9.2.2.2.2

mandatory

Ensure that the IUT in the ECT Idle state with CR1 in call state N06 and CR2 in call state N04 (Idle) receiving a FACILITY message with CR1 containing a Facility information element with an ExplicitEctExecute invoke component with valid LinkId value,

responds with a FACILITY message with CR1 containing a Facility information element with an ExplicitEctExecute return error component indicating "invalidCallState" and remains in the same ECT and call states.

ECT N05 033 clause 10.4, 9.2.2.2.2

optional

Ensure that the IUT in the ECT Idle state with CR1 in call state N07 and CR2 in call state N04 (Idle) receiving a FACILITY message with CR1 containing a Facility information element with an ExplicitEctExecute invoke component with valid LinkId value,

responds with a FACILITY message with CR1 containing a Facility information element with an ExplicitEctExecute return error component indicating "invalidCallState" and remains in the same ECT and call states

Selection: IUT supports ECT from state N04. PICS: MC 11.

ECT_N05_034 clause 10.4, 9.2.2.2.2

optional

Ensure that the IUT in the ECT Idle state with CR1 in call state N09 and CR2 in call state N04 (Idle) receiving a FACILITY message with CR1 containing a Facility information element with an ExplicitEctExecute invoke component with valid LinkId value,

responds with a FACILITY message with CR1 containing a Facility information element with an ExplicitEctExecute return error component indicating "invalidCallState" and remains in the same ECT and call states.

Selection: IUT supports ECT from state N04. PICS: MC 11.

ECT_N05_035 clause 10.4, 9.2.2.2.2

optional

Ensure that the IUT in the ECT Idle state with CR1 in call state N12 and CR2 in call state N04 (Idle) receiving a FACILITY message with CR1 containing a Facility information element with an ExplicitEctExecute invoke component with valid LinkId value,

responds with a FACILITY message with CR1 containing a Facility information element with an ExplicitEctExecute return error component indicating "invalidCallState" and remains in the same ECT and call states.

Selection: IUT supports ECT from state N04. PICS: MC 11.

ECT N05 036 clause 10.4, 9.2.2.2.2

optional

Ensure that the IUT in the ECT Idle state with CR1 in call state N19 and CR2 in call state N04 (Idle) receiving a FACILITY message with CR1 containing a Facility information element with an ExplicitEctExecute invoke component with valid LinkId value,

responds with a FACILITY message with CR1 containing a Facility information element with an ExplicitEctExecute return error component indicating "invalidCallState" and remains in the same ECT and call states.

ECT_N05_037 clause 10.4, 9.2.2.2.2

optional

Ensure that the IUT in the ECT Idle state with CR1 in call state N25 and CR2 in call state N04 (Idle) receiving a FACILITY message with CR1 containing a Facility information element with an ExplicitEctExecute invoke component with valid LinkId value,

responds with a FACILITY message with CR1 containing a Facility information element with an ExplicitEctExecute return error component indicating "invalidCallState" and remains in the same ECT and call states.

Selection: IUT supports ECT from state N04. PICS: MC 11.

Selection: IUT supports overlap receiving. Basic Call PICS: MCn 2.2.

ECT N05 038 clause 10.4, 9.2.2.2.2

optional

Ensure that the IUT in the ECT Idle state with CR1 in call state N04 (Idle) and CR2 in call state N04 (Idle) receiving a FACILITY message with CR1 containing a Facility information element with an ExplicitEctExecute invoke component with valid LinkId value,

responds with a FACILITY message with CR1 containing a Facility information element with an ExplicitEctExecute return error component indicating "invalidCallState" and remains in the same ECT and call states.

Selection: IUT supports ECT from state N04. PICS: MC 11.

ECT_N05_039 clause 10.4, 9.2.2.2.2

optional

Ensure that the IUT in the ECT Idle state with CR1 in call state N10 (Idle) and CR2 in call state N04 (Idle) and receiving a FACILITY message with CR1 containing a Facility information element with an ExplicitEctExecute invoke component with valid LinkId value and another service is already activated and this service interaction is not allowed, responds with a FACILITY message with CR1 containing a Facility information element with an

ExplicitEctExecute return error component indicating "supplementaryServiceInteractionNotAllowed" and remains in the same ECT and call states.

Selection: IUT supports ECT from state N04. PICS: MC 11.

ECT_N05_040 clause 10.4, 9.2.2.2.2

optional

Ensure that the IUT in the ECT Idle state with CR1 in call state N04 (Idle) and CR2 in call state N10 (Idle) and receiving a FACILITY message with CR1 containing a Facility information element with an ExplicitEctExecute invoke component with valid LinkId value and another service is already activated and this service interaction is not allowed,

responds with a FACILITY message with CR1 containing a Facility information element with an ExplicitEctExecute return error component indicating "supplementaryServiceInteractionNotAllowed" and remains in the same ECT and call states.

Selection: IUT supports ECT from state N04. PICS: MC 11.

ECT_N05_041 clause 10.4, 9.2.2.2.2

mandatory

Ensure that the IUT in the ECT Idle state with CR1 in call state N10 (Idle) and CR2 in call state N10 (Idle) and receiving a FACILITY message with CR1 containing a Facility information element with an ExplicitEctExecute invoke component with valid LinkId value and another service is already activated and this service interaction is not allowed,

responds with a FACILITY message with CR1 containing a Facility information element with an ExplicitEctExecute return error component indicating "supplementaryServiceInteractionNotAllowed" and remains in the same ECT and call states.

ECT_N05_042 clause 10.4, 9.2.2.2.2

optional

Ensure that the IUT in the ECT Idle state with CR1 in call state N10 (Idle) and CR2 in call state N04 (Idle) and receiving a FACILITY message with CR1 containing a Facility information element with an ExplicitEctExecute invoke component including a LinkId value which has not been assigned,

responds with a FACILITY message with CR1 containing a Facility information element with an ExplicitEctExecute return error component indicating "LinkIdNotAssignedByNetwork" and remains in the same ECT and call states.

ECT N05 043 clause 10.4, 9.2.2.2.2

optional

Ensure that the IUT in the ECT Idle state with CR1 in call state N04 (Idle) and CR2 in call state N10 (Idle) and receiving a FACILITY message with CR1 containing a Facility information element with an ExplicitEctExecute invoke component including a LinkId value which has not been assigned,

responds with a FACILITY message with CR1 containing a Facility information element with an ExplicitEctExecute return error component indicating "LinkIdNotAssignedByNetwork" and remains in the same ECT and call states.

Selection: IUT supports ECT from state N04. PICS: MC 11.

ECT_N05_044 clause 10.4, 9.2.2.2.2

mandatory

Ensure that the IUT in the ECT Idle state with CR1 in call state N10 (Idle) and CR2 in call state N10 (Idle) and receiving a FACILITY message with CR1 containing a Facility information element with an ExplicitEctExecute invoke component including a LinkId value which has not been assigned,

responds with a FACILITY message with CR1 containing a Facility information element with an ExplicitEctExecute return error component indicating "LinkIdNotAssignedByNetwork" and remains in the same ECT and call states.

5.2.2.2 Remote user connected

ECT N06 001 clause 10.2.1

optional

Ensure that the IUT in state N10, with a separate call to another user also in state N10, where the IUT knows that the call is to a user connected to a private ISDN, before completion of call transfer,

sends a FACILITY message containing a Facility information element with an EctLoopTest invoke component and remains in the same state.

Selection: IUT implements "the mechanism to avoid looping of uncontrolled circuits".

PICS: MC 11.

ECT N06 002 clause 10.2.1

mandatory

Ensure that the IUT in state N10 in order to convey the following: information that the call has been transferred to another user in state U10; unrestricted number information of the user to which the call has been transferred to, sends a FACILITY message containing:

a Facility information element with an EctInform invoke component indicating that the other call is "active" and including a redirectionNumber parameter indicating:

presentationAllowedNumber (presentation indicator = "presentation allowed");

PartyNumber = publicPartyNumber or unknownPartyNumber

(numbering plan identifier = "ISDN/telephony numbering plan" or "unknown");

Public Type Of Number = international Number, national Number or unknown

(type of number = "international number", "national number" or "unknown");

and remains in the same state.

ECT_N06_003 clause 10.2.1

mandatory

Ensure that the IUT in state N10 in order to convey the subaddress information of the other user, that user being in state U10 before transfer of the call,

sends a FACILITY message containing a Facility information element with the SubaddressTransfer invoke component including the subaddress of the other remote user and remains in the same state.

ECT_N06_004 clause 10.2.1

optional

Ensure that the IUT in state N10, on completion of call transfer in order to convey the information that the call has been transferred to another user in state U07,

sends a FACILITY message containing a Facility information element with a EctInform invoke component indicating that the other call is "alerting" and including no redirectionNumber parameter and remains in the same state.

ECT_N06_005 clause 10.2.1

optional

Ensure that the IUT in state N10 in order to convey the following: information that the call has been transferred to a user in state U08; unrestricted number information and subaddress information of the user to which the call has been transferred to,

sends a FACILITY message containing:

a Facility information element with an EctInform invoke component indicating that the other call is now "active" and containing a redirectionNumber parameter indicating:

presentationAllowedNumber (presentation indicator = "presentation allowed");

PartyNumber = publicPartyNumber or unknownPartyNumber

(numbering plan identifier = "ISDN/telephony numbering plan" or "unknown");

PublicTypeOfNumber = internationalNumber, nationalNumber or unknown

(type of number = "international number", "national number" or "unknown");

a Facility information element with the SubaddressTransfer invoke component including the subaddress of the other remote user;

and remains in the same state.

Selection: IUT supports ECT from state N04. PICS: MC 11.

ECT_N06_006 clause 10.2.1

optional

Ensure that the IUT in state N10 in order to convey the following: information that the call has been transferred to a user in state U08; unrestricted number information of the user to which the call has been transferred to, sends a FACILITY message containing:

a Facility information element with an EctInform invoke component indicating that the other call is now "active" and containing a redirectionNumber parameter indicating:

presentationAllowedNumber (presentation indicator = "presentation allowed");

PartyNumber = publicPartyNumber or unknownPartyNumber

(numbering plan identifier = "ISDN/telephony numbering plan" or "unknown");

PublicTypeOfNumber = internationalNumber, nationalNumber or unknown

(type of number = "international number", "national number" or "unknown");

and remains in the same state.

Selection: IUT supports ECT from state N04. PICS: MC 11.

6 Compliance

An ATS which complies with this TSS&TP specification shall:

- a) consist of a set of test cases corresponding to the set or to a subset of the TPs specified in clause 5;
- b) use a TSS which is an appropriate subset of the whole of the TSS specified in clause 4;
- c) use the same naming conventions for the test groups and test cases;
- d) maintain the relationship specified in clause 5 between the test groups and TPs and the entries in the PICS proforma to be used for test case deselection;
- e) comply with ISO/IEC 9646-2 [4].

In the case of a) or b) above, a subset shall be used only where a particular Abstract Test Method (ATM) makes some TPs untestable. All testable TPs from clause 6 shall be included in a compliant ATS.

7 Requirements for a comprehensive testing service

As a minimum the Remote test method, as specified in ISO/IEC 9646-2 [4], shall be used by any organization claiming to provide a comprehensive testing service for network equipment claiming conformance to EN 300 369-1 [1].

Annex A (informative): Changes with respect to the previous EN 301 065-5

A.1 Changes with respect to the previous EN 300 369-4 V1.2.4

The following changes have been done:

- updating related to comments received in TD059 of the February Meeting 2000;
- editorial updates.

A.2 Relationship between edition 1 and V1.2.4

The TPs in the present document have been renumbered from the first editions of ETS 300 369-5 [13] and ETS 300 369-6 [14]. The relationship between the old and new numbers is given in table A.1. TPs identified in this table as equivalent are not necessarily identical.

Table A.1: Mapping of test purpose identifiers

ETS 300 369-5 edition 1 [13]	ETS 300 369-6 edition 1 [14]	EN 300 369-5 (V1.2.4) EN 300 369-6 (V1.2.4)
ECT_N01_001 - 012	ECT_N01_001 - 012	ECT_N01_001 - 012
ECT_N01_018 - 024 (see note)	ECT_N01_013 - 019	ECT_N01_013 - 019
ECT_N01_026 (see note)	ECT_N01_020	ECT_N01_020
ECT_N01_013 - 017	ECT_N01_021 - 025	ECT_N01_021 - 025
ECT_N01_018 - 024 (see note)	ECT_N01_026 - 032	ECT_N01_016 - 032
ECT_N01_025	ECT_N01_033	ECT_N01_033
ECT_N01_026 (see note)	ECT_N01_034	ECT_N01_034
ECT_N01_027 - 043	ECT_N01_035 - 051	ECT_N01_035 - 051
ECT_N02_001 - 003	ECT_N02_001 - 003	ECT_N02_001 - 003
		ECT_N02_004 - 006
ECT_N02_004 - 006	ECT_N02_004 - 006	ECT_N02_007 - 009
		ECT_N02_010 - 012
ECT_N02_007 - 009	ECT_N02_007 - 009	ECT_N02_013 - 015
		ECT_N02_016 - 018
ECT_N02_010 - 012	ECT_N02_010 - 012	ECT_N02_019 - 021
		ECT_N02_022 - 024
ECT_N02_013 - 015	ECT_N02_013 - 015	ECT_N02_025 - 027
		ECT_N02_028 - 030
ECT_N02_016 - 018	ECT_N02_016 - 018	ECT_N02_031 - 033
		ECT_N02_034 - 036
ECT_N02_019 - 021	ECT_N02_019 - 021	ECT_N02_037 - 039
		ECT_N02_040 - 042
ECT_N02_022 - 037	ECT_N02_022 - 037	ECT_N02_043 - 058
ECT_N02_038 - 040	ECT_N02_038 - 040	Deleted
ECT_N02_041 - 046	ECT_N02_041 - 046	ECT_N02_059 - 064
ECT_N02_048, 049, 047	ECT_N02_048, 049, 047	ECT_N02_065 - 067
		ECT_N02_068 - 070
ECT_N02_050, 052, 051	ECT_N02_050, 052, 051	ECT_N02_071 - 073
		ECT_N02_074 - 076
ECT_N03_001 - 015	ECT_N03_001 - 015	ECT_N03_001 - 015
ECT_N04_001 - 003	ECT_N04_001 - 003	ECT_N04_001 - 003
		ECT_N05_001 - 044
ECT_N05_001 - 006		ECT_N06_001 - 006
	edition [13] the identifiers ECT_N	101_018 to 024 and 026 are
each used for two diffe	rent test purposes.	

History

Document history		
Edition 1	October 1996	Publication as ETS 300 369-5
V1.2.4	September 1999	Publication
V1.3.1	January 2002	One-step Approval Procedure OAP 20020517: 2002-01-16 to 2002-05-17