
ETSI EN 300 207-6 V1.2.3 (2000-03)

European Standard (Telecommunications series)

Integrated Services Digital Network (ISDN); Diversion supplementary services; Digital Subscriber Signalling System No. one (DSS1) protocol; Part 6: Abstract Test Suite (ATS) and partial Protocol Implementation eXtra Information for Testing (PIXIT) proforma specification for the network



Reference REN/SPS-05065-6

Keywords

ISDN, DSS1, supplementary service, SCF, testing, ATS, PIXIT, network

ETSI

Postal address F-06921 Sophia Antipolis Cedex - FRANCE

Office address

650 Route des Lucioles - Sophia Antipolis Valbonne - FRANCE Tel.: +33 4 92 94 42 00 Fax: +33 4 93 65 47 16 Siret N° 348 623 562 00017 - NAF 742 C Association à but non lucratif enregistrée à la Sous-Préfecture de Grasse (06) N° 7803/88

Internet

secretariat@etsi.fr Individual copies of this ETSI deliverable can be downloaded from http://www.etsi.org If you find errors in the present document, send your comment to: editor@etsi.fr

Important notice

This ETSI deliverable may be made available in more than one electronic version or in print. In any case of existing or perceived difference in contents between such versions, the reference version is the Portable Document Format (PDF). In case of dispute, the reference shall be the printing on ETSI printers of the PDF version kept on a specific network drive within ETSI Secretariat.

Copyright Notification

No part may be reproduced except as authorized by written permission. The copyright and the foregoing restriction extend to reproduction in all media.

> © European Telecommunications Standards Institute 2000. All rights reserved.

Contents

Intelle	ectual Property Rights	5
Forev	word	5
1	Scope	6
2	References	6
3 3.1 3.2	Definitions and abbreviations Definitions Abbreviations	7
4 4.1 4.2	Abstract Test Method CDIV network side ATS SCF network side ATS	8
5	Untestable test purposes	9
6 6.1 6.2 6.2.1 6.2.2 6.3	ATS conventions Version of TTCN used Use of ASN.1 Situations where ASN.1 is used Specification of encoding rules Conventions for variables and parameters.	10 10 10 10
7	ATS to TP map	12
8	PCTR conformance	12
9	PIXIT conformance	12
10	ATS conformance	13
11	Configurations required in testing	13
Anne	ex A (normative): Protocol Conformance Test Report (PCTR) proforma	16
A.1 A.1.1 A.1.2 A.1.3 A.1.4 A.1.5	Testing environment Limits and reservations	16 16 17 17
A.2	IUT conformance status	17
A.3	Static conformance summary	18
A.4	Dynamic conformance summary	18
A.5	Static conformance review report	18
A.6 A.6.1 A.6.2	Test campaign report Test campaign report for CDIV Test campaign report for SCF	

A.7	Observations	
Anne	ex B (normative): Partial PIXIT proforma	29
B .1	Identification summary	29
B.2	Abstract test suite summary	29
B.3	Test laboratory	29
B.4	Client (of the test laboratory)	
B.5	System Under Test (SUT)	
B.6	Protocol information	
B.6.1	Protocol identification	
B.6.2		
B.6.3	8	
B.6.3	8	
B.6.3		
B.6.4		
B.6.5		
B.6.6 B.6.7	~ ~ ~ ~ ~ ~ ~ ~ ~ ~ ~ ~ ~ ~ ~ ~ ~ ~ ~ ~	
D .0.7		
B .7	Basic call PIXIT items	
B.7.1	Parameter Values - Information element coding	
Anne	ex C (normative): Abstract Test Suite (ATS)	
C1	The TTCN Graphical form (TTCN.GR)	
C2	The TTCN Machine Processable form (TTCN.MP)	
Histo	ory	

Intellectual Property Rights

IPRs essential or potentially essential to the present document may have been declared to ETSI. The information pertaining to these essential IPRs, if any, is publicly available for **ETSI members and non-members**, and can be found in SR 000 314: "Intellectual Property Rights (IPRs); Essential, or potentially Essential, IPRs notified to ETSI in respect of ETSI standards", which is available from the ETSI Secretariat. Latest updates are available on the ETSI Web server (http://www.etsi.org/ipr).

Pursuant to the ETSI IPR Policy, no investigation, including IPR searches, has been carried out by ETSI. No guarantee can be given as to the existence of other IPRs not referenced in SR 000 314 (or the updates on the ETSI Web server) which are, or may be, or may become, essential to the present document.

Foreword

This European Standard (Telecommunications series) has been produced by ETSI Technical Committee Signalling Protocol and Switching (SPS).

The present document is part 6 of a multi-part EN covering the Digital Subscriber Signalling System No. one (DSS1) protocol specification for the Integrated Services Digital Network (ISDN) diversion supplementary service, as described below:

- Part 1: "Protocol specification";
- Part 2: "Protocol Implementation Conformance Statement (PICS) proforma specification";
- Part 3: "Test Suite Structure and Test Purposes (TSS&TP) specification for the user";
- Part 4: "Abstract Test Suite (ATS) and partial Protocol Implementation eXtra Information for Testing (PIXIT) proforma specification for the user";
- Part 5: "Test Suite Structure and Test Purposes (TSS&TP) specification for the network";
- Part 6: "Abstract Test Suite (ATS) and partial Protocol Implementation eXtra Information for Testing (PIXIT) proforma specification for the network".

National transposition dates		
Date of adoption of this EN:	25 February 2000	
Date of latest announcement of this EN (doa):	31 May 2000	
Date of latest publication of new National Standard or endorsement of this EN (dop/e):	30 November 2000	
Date of withdrawal of any conflicting National Standard (dow):	30 November 2000	

1 Scope

The present document specifies the Abstract Test Suites (ATS) and partial Protocol Implementation eXtra Information for Testing (PIXIT) proforma for the Network side of the T reference point or coincident S and T reference point of implementations conforming to the stage three standard for the diversion supplementary services for the pan-European Integrated Services Digital Network (ISDN) by means of the Digital Subscriber Signalling System No. one (DSS1) protocol, EN 300 207-1 [1].

EN 300 207-5 [3] specifies the Test Suite Structure and Test Purposes (TSS&TP) related to this ATS and partial PIXIT proforma specification. Other parts specify the TSS&TP and the ATS and partial PIXIT proforma for the User side of the T reference point or coincident S and T reference point of implementations conforming to EN 300 207-1 [1].

The present document contains two ATSs for different parts of the protocol; one (CDIV) for Call Forwarding Busy, Call Forwarding Unconditional, Call Forwarding No Response and Call Deflection and the other (SCF) for Selective Call Forwarding Busy, Selective Call Forwarding Unconditional and Selective Call Forwarding No Response. Common parts of the protocol are covered by the CDIV ATS.

2 References

The following documents contain provisions which, through reference in this text, constitute provisions of the present document.

- References are either specific (identified by date of publication, edition number, version number, etc.) or non-specific.
- For a specific reference, subsequent revisions do not apply.
- For a non-specific reference, the latest version applies.
- A non-specific reference to an ETS shall also be taken to refer to later versions published as an EN with the same number.
- [1] ETSI EN 300 207-1 (V1.2): "Integrated Services Digital Network (ISDN); Diversion supplementary services; Digital Subscriber Signalling System No. one (DSS1) protocol; Part 1: Protocol specification".
- [2] ETSI EN 300 207-2 (V1.2): "Integrated Services Digital Network (ISDN); Diversion supplementary services; Digital Subscriber Signalling System No. one (DSS1) protocol; Part 2: Protocol Implementation Conformance Statement (PICS) proforma specification".
- [3] ETSI EN 300 207-5 (V1.2): "Integrated Services Digital Network (ISDN); Diversion supplementary services; Digital Subscriber Signalling System No. one (DSS1) protocol; Part 5: Test Suite Structure and Test Purposes (TSS&TP) specification for the network".
- [4] ETSI EN 300 196-1: "Integrated Services Digital Network (ISDN); Generic functional protocol for the support of supplementary services; Digital Subscriber Signalling System No. one (DSS1) protocol; Part 1: Protocol specification".
- NOTE: ETSI EN 300 207-1 [1] has an undated reference to ETSI EN 300 196-1 [4]. Some ASN.1 definitions from ETSI EN 300 196-1 [4] are referenced by ETSI EN 300 207-1 and are reproduced in the TTCN ATSs in the present document. The version of these definitions used in the present document are based on those in ETSI EN 300 196-1 V1.2.
- [5] ETSI ETS 300 196-2 (1996): "Integrated Services Digital Network (ISDN); Generic functional protocol for the support of supplementary services; Digital Subscriber Signalling System No. one (DSS1) protocol; Part 2: Protocol Implementation Conformance Statement (PICS) proforma specification".
- [6] ETSI EN 300 403-1: "Integrated Services Digital Network (ISDN); Digital Subscriber Signalling System No. one (DSS1) protocol; Signalling network layer for circuit-mode basic call control; Part 1: Protocol specification [ITU-T Recommendation Q.931 (1993), modified]".

[7]	ETSI EN 300 403-3: "Integrated Services Digital Network (ISDN); Digital Subscriber Signalling System No. one (DSS1) protocol; Signalling network layer for circuit-mode basic call control; Part 3: Protocol Implementation Conformance Statement (PICS) proforma specification".
[8]	ETSI EN 300 097-1: "Integrated Services Digital Network (ISDN); Connected Line Identification Presentation (COLP) supplementary service; Digital Subscriber Signalling System No. one (DSS1) protocol; Part 1: Protocol specification".
[9]	ISO/IEC 9646: "Information technology - Open Systems Interconnection - Conformance Testing Methodology and Framework" (all parts).
[10]	ETSI TR 101 101 (V1.1): "Methods for Testing and Specification (MTS); TTCN interim version including ASN.1 1994 support [ISO/IEC 9646-3] (Second Edition Mock-up for JTC1/SC21 Review)".
[11]	ISO/IEC 8825-1 (1994): "Information technology - ASN.1 encoding rules: Specification of Basic Encoding Rules (BER), Canonical Encoding Rules (CER) and Distinguished Encoding Rules (DER)" (See also ITU-T Recommendation X.690: 1994).

3 Definitions and abbreviations

3.1 Definitions

For the purposes of the present document, the terms and definitions given in ISO/IEC 9646 [9] apply.

3.2 Abbreviations

For the purposes of the present document, the following abbreviations apply:

АТМ	Abstract Test Method
ATS	Abstract Test Nutliou
BER	Basic Encoding Rules
CD	Call Diversion
CDIV	Call DIVersion (this is used to refer collectively to the CD, CFB, CFNR and CFU services)
CFB	Call Forward Busy
CFNR	Call Forward No Reply
CFU	Call Forward Unconditional
CM	Co-ordination Message
CP	Co-ordination Point
ETS	Executable Test Suite
IUT	Implementation Under Test
	Lower Tester
MOT	
-	Means Of Testing
MTC	Main Test Component
PCO	Point of Control and Observation
PICS	Protocol Implementation Conformance Statement
PIXIT	Protocol Implementation eXtra Information for Testing
PTC	Parallel Test Component
SCF	Selective Call Forwarding (this is used to refer collectively to the SCFB, SCFNR and SCFU
	services)
SUT	System Under Test
TP	Test Purpose
TTCN	Tree and Tabular Combined Notation

4 Abstract Test Method

4.1 CDIV network side ATS

The multi-party test method is applied for the CDIV network side ATS.

The requirement for testing the network IUT is to focus on the behaviour of the network IUT at the user-network interface where a T reference point or coincident S and T reference point applies. Thus the IUT is the network DSS1 protocol entity at a particular user-network interface and is not the whole network.

In practice the behaviour at a single user-network interface does not occur in isolation, but depends on the activity at other user-network interfaces. Therefore a multi-party test method is used.

The general configuration used is shown in figure 1. In this ATS the PTCs act as slaves to the MTC; all active behaviour at the PTCs is initiated by CMs sent by the MTC and all verdicts are assigned by the MTC. Not all components are used in every test case.

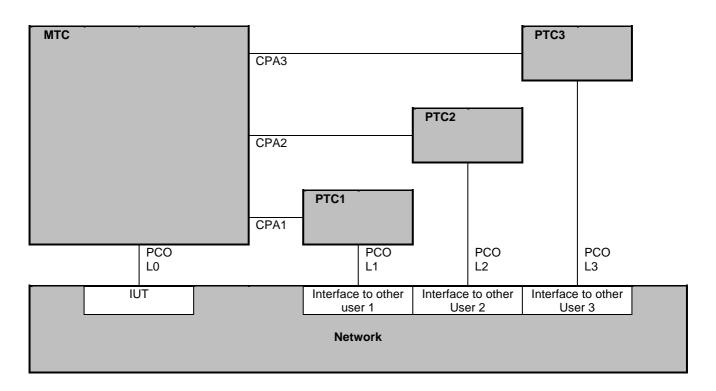


Figure 1: Multi-party test method

For each test case the interface to which the MTC connected is the IUT, which may be the interface of the calling user, served user or diverted-to user depending on the test group. PTCs are connected to any other interfaces where activity is necessary. The association between the network interfaces and PTCs that is typically used is described in table 1.

	Calling user	(First) served	Second served	Diverted-to
		user	user	user
Calling user tests - one diversion	MTC	PTC1		PTC2
Calling user tests - two diversions	MTC	PTC1	PTC2	PTC3
Served user tests - activation, deactivation and interrogation		MTC		
Served user tests - one diversion	PTC1	MTC		PTC2 (note)
Served user tests - two diversions	PTC1	PTC2	MTC	PTC3
Called user tests - one diversion	PTC1	PTC2		MTC
Called user tests - two diversions	PTC3	PTC1	PTC2	MTC
NOTE: In some TCs PCO L2 is connected to the interface of the diverted-to user but no PTC is associated with that PCO.				

9

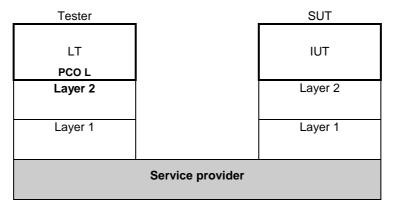
4.2 SCF network side ATS

The remote test method is applied for the SCF network side ATS as illustrated in figure 2.

The parts of the protocol specific to SCF (i.e. activation, deactivation and interrogation of the SCF services) do not involve any activity at interfaces of users other than the served user and therefore it is not appropriate to use a multi-party test method.

A Point of Control and Observation (PCO) resides at the service access point between layers 2 and 3 in the test system. This PCO is named "L" (for Lower). The L PCO is used to control and observe the behaviour of the Implementation Under Test (IUT) and test case verdicts are assigned depending on the behaviour observed at this PCO.

Within test cases all communication with the IUT is via PCO L. However in some cases informal test co-ordination is performed by re-configuration of the IUT between test cases.





5 Untestable test purposes

There are no untestable test purposes associated with these ATSs.

6 ATS conventions

6.1 Version of TTCN used

The version of TTCN used is that defined in TR 101 101 [10].

6.2 Use of ASN.1

6.2.1 Situations where ASN.1 is used

ASN.1 has been used for three major reasons. First, types defined in ASN.1 can model problems that "pure" TTCN cannot. For instance, data structures modelling ordered or unordered sequences of data are preferably defined in ASN.1. Second, ASN.1 provides a better restriction mechanism for type definitions by using sub-type definitions. Third, it is necessary to use ASN.1 to reproduce the type definitions for remote operation components specified in the base standards in ASN.1.

The possibility to use TTCN and ASN.1 in combination is used, i.e. referring to an ASN.1 type from a TTCN type.

6.2.2 Specification of encoding rules

There is a variation in the encoding rules applied to ASN.1 types and constraints specified in this ATS and therefore a mechanism is needed to differentiate the encoding rules. However the mechanism specified in ISO/IEC 9646-3/AM2 [9] and in TR 101 101 [10] does not facilitate definition of the encoding rules as needed for this ATS. A solution is therefore used which is broadly in the spirit of ISOIEC 9646-3/AM2 [9] in which comment fields have been used as a means of encoding rules.

For ASN.1 used in this ATS, two variations of encoding rules are used. One is the commonly known Basic Encoding Rules (BER) as specified in ISO/IEC 8825-1 [11]. In the second case the encoding is according to ISDN, i.e. the ASN.1 data types are a representation of structures contained within the ISDN specification (basic call, Generic functional protocol or individual supplementary service). For example, if octets of an information element are specified in ASN.1 as a SEQUENCE then this should be encoded in an Executable Test Suite (ETS) as any other ISDN information element specified using tabular TTCN. This ISDN encoding variation is the default encoding rule for this ATS. This means that all ASN.1 constraint tables are encoded using ISDN (non-BER) encoding unless stated otherwise. BER encoding should never be applied to an ASN.1 constraint where BER encoding has not been specified. This encoding rule is sometimes named "Direct Encoding".

For BER encoding, an indication is given in the comments field of the table header. For this ATS such indications appear in the ASN.1 type constraint declaration tables only. In the first line of the table header comment field, the notation "ASN1_Encoding: *BER*" is used.

Note that within BER, there are a number of variations for the encoding of lengths of fields. According to EN 300 196-1 [4], an IUT should be able to interpret all length forms within BER for received PDUs. When sending PDUs containing BER encoding, EN 300 196-1 [4] gives guidelines but makes no restrictions on the length forms within BER which an IUT may apply.

In this particular ATS all ASN.1 type constraints which are of type "Component" are to be encoded using BER.

Table 2: ASN.1 type constraint declaration showing use of encoding variation

ASN.1 Type Constraint Declaration			
Constraint Name	: Beg3PTYinv		
ASN.1 Type	: Component		
Derivation Path	:		
Comments	: ASN1_Encoding: BER		
	Receive component: Begin3PTY invoke component		
Description			
begin3PTY Components			
begin3PTY_InvokeComp			
{ invokeID	? (
operation_value localValue 4}			
Detailed comments :			

6.3 Conventions for variables and parameters

This is applicable to the CDIV ATS only (no calls are used in the SCF ATS).

MTCA

call reference	CREF1
B channel (basic)	bch_num1
channel number (primary)	CH_NUM1
PCO L0	IPNO, LIPNO

PTC1

call reference	P1_CREF
B channel (basic)	P1_bch_num
channel number (primary)	P1_CH_NUM
PCO L1	IPN1, LIPN1

PTC2

call reference	P2_CREF
B channel (basic)	P2_bch_num
channel number (primary)	P2_CH_NUM

PCO L2 IPN2, LIPN2

call reference	P3_CREF
B channel (basic)	P3_bch_num
channel number (primary)	P3_CH_NUM
PCO L3	IPN3, LIPN3

7 ATS to TP map

The identifiers used for the TPs are reused as test case names. Thus there is a straightforward one-to-one mapping.

12

8 PCTR conformance

A test laboratory, when requested by a client to produce a PCTR, is required, as specified in ISO/IEC 9646-5 [9], to produce a PCTR conformant with the PCTR template given in annex B of ISO/IEC 9646-5 [9].

Furthermore, a test laboratory, offering testing for either ATS specification contained in annex C, when requested by a client to produce a PCTR, is required to produce a PCTR conformant with the PCTR proforma contained in annex A.

A PCTR which conforms to this PCTR proform specification shall preserve the content and ordering of the clauses contained in annex A except that either A.6.1 or A.6.2 may be omitted. Clause A.6 of the PCTR may contain additional columns. If included, these shall be placed to the right of the existing columns. Text in italics may be retained by the test laboratory.

9 PIXIT conformance

A test realizer, producing an executable test suite for either ATS specification contained in annex C, is required, as specified in ISO/IEC 9646-4 [9], to produce an augmented partial PIXIT proforma conformant with this partial PIXIT proforma specification.

An augmented partial PIXIT proforma which conforms to this partial PIXIT proforma specification shall, as a minimum, have contents which are technically equivalent to annex B except as indicated below. The augmented partial PIXIT proforma may contain additional questions that need to be answered in order to prepare the Means Of Testing (MOT) for a particular IUT.

A test laboratory, offering testing for either ATS specification contained in annex C, is required, as specified in ISO/IEC 9646-5 [9], to further augment the augmented partial PIXIT proforma to produce a PIXIT proforma conformant with this partial PIXIT proforma specification.

A PIXIT proforma which conforms to this partial PIXIT proforma specification shall, as a minimum, have contents which are technically equivalent to annex B except as indicated below. The PIXIT proforma may contain additional questions that need to be answered in order to prepare the test laboratory for a particular IUT.

In an augmented partial PIXIT proforma or PIXIT proforma applicable to testing to only one of the ATSs in the present document the items in annex B for which responses are only required for testing to the other ATS may be omitted.

10 ATS conformance

The test realizer, producing MOT and ETS for this ATS specification, shall comply with the requirements of ISO/IEC 9646-4 [9]. In particular, these concern the realization of an ETS based on each ATS. The test realizer shall provide a statement of conformance of the MOT to this ATS specification.

13

An ETS which conforms to this ATS specification shall contain test groups and test cases which are technically equivalent to those contained in at least one ATS in annex C. All sequences of test events comprising an abstract test case shall be capable of being realized in the executable test case. Any further checking which the test system might be capable of performing is outside the scope of this ATS specification and shall not contribute to the verdict assignment for each test case.

Test laboratories running conformance test services using this ATS shall comply with ISO/IEC 9646-5 [9].

A test laboratory which claims to conform to this ATS specification shall use an MOT which conforms to this ATS.

11 Configurations required in testing

This clause applies to the SCF ATS only.

There are potentially a number of ways that the IUT can be configured (e.g. with different subscription options) and a number of test cases are applicable only to one or a subset of the configurations that a particular IUT may support. There are also a number of test purposes which require the IUT to be specially configured so that exception conditions which do not occur as a result of protocol action can be tested.

The conditions can be considered in four groups:

- subscription options;
- number of screening lists;
- special conditions incompatible with normal operation; and
- special conditions compatible with normal operation.

Table 3 describes the configurations relating to subscription options, it is necessary for the IUT to support at least one of the first four configurations. Table 4 describes the configurations relating to the number of screening lists, it is necessary for the IUT to support at least one of these configurations. It is only possible for a particular interface to be configured as one of each of these groups of configurations at a given time.

For the purposes of test case selection the test suite parameters relating to all the configurations supported (as identified in the PIXIT) shall be TRUE.

During test suite execution one parameter from each group shall be true indicating the actual configuration of the IUT. Any test cases which require different configurations are deselected. If more than one configuration is supported then it is necessary to re-configure the IUT and change the parameters in order to run all the test cases.

NOTE 1: The parameters CONF_ONE_LIST and CONF_MANY_LISTS are used for test case parameterization as well as selection.

Test cases	Configuration	Test suite parameter	PIXIT reference
SCF_N01_001, 002, 010, 011 (note 1)	SCF subscribed for the whole access	CONF_WHOLE_ACCESS	2a.1
SCF_N01_003, 004, 012, 013 (note 1)	SCF subscribed on a per ISDN number basis without MSN	CONF_PERNO_NO_MSN	2a.2
SCF_N01_005, 014 (notes 1,2) SCF_N01_006 (note 1)	SCF subscribed on a per ISDN number basis with MSN and with the subscription option "Activation, deactivation and interrogation for all ISDN-numbers on the same access" as "no"	CONF_PERNO_MSN_NO	2a.3
SCF_N01_005, 014 (note 1,2) SCF_N01_007 (note 1)	SCF subscribed on a per ISDN number basis with MSN and with the subscription option "Activation, deactivation and interrogation for all ISDN-numbers on the same access" as "yes"	CONF_PERNO_MSN_YES	2a.4
SCF_N01_020 (note 3) SCF_N07_004 SCF_N08_002	SCF not subscribed for any basic service	CONF_NOT_SUB_ALL	2a.5
SCF_N07_005 SCF_N08_003	SCF not available for any basic service	CONF_NOT_AVAIL_ALL	2a.6
NOTE 1: The TCs with the san configuration. NOTE 2: These TCs can be ru for all ISDN-numbers	ne serial numbers in groups N02, N03, N04 n with either value of the subscription option on the same access".	n "Activation, deactivation and	

NOTE 3: The TCs with the same serial numbers in groups N03, and N05 require the same configuration.

Table 4: SUT configurations for number of screening lists

Test cases	Configuration	Test suite parameter	PIXIT reference			
SCF_N01_008, 016 (note 1)	One screening list registered.	CONF_ONE_LIST	2a.7			
SCF_N01_009, 017 (note 1) SCF_N01_018 (note 2)	More than one screening list registered.	CONF_MANY_LIST	2a.8			
 NOTE 1: The TCs with the same serial numbers in groups N02, N03, N04, N05 and N06 require the same configuration. NOTE 2: The TCs with the same serial numbers in groups N03, and N05 require the same configuration. 						

Table 5 describes the configurations relating to special conditions. The first two listed are considered to be incompatible with normal operation.

For the purposes of test case selection the test suite parameters relating to all the configurations supported (as identified in the PIXIT) shall be TRUE.

During test suite execution the parameters describing the actual configuration of the IUT shall be true. Those test cases which require special conditions for which the IUT is not configured are deselected. Generally it will be necessary to re-configure the IUT and change the parameters in order to run all the test cases.

NOTE 2: Test cases not requiring special conditions are not deselected when the parameter indicates that the IUT is configured for a special condition.

Test cases	Configuration	Test suite parameter	PIXIT reference			
SCF_N01_23 (note 1)	An attempt to activate SCF is to be unsuccessful due to a supplementary service interaction	CONFIG_INTERACTION	2a.9			
SCF_N01_025 (note 1)	An attempt to activate SCF is to be unsuccessful due to a resources being unavailable	CONFIG_RESOURCE	2a.10			
SCF_N01_024 (note 1)	There is a basic service for which the IUT is not subscribed	PX_3_9	3.9			
SCF_N02_018 (note 2)	There is a basic service for which the SCF service is not subscribed.	PX_3_12	3.12			
SCF_N01_021 (note 1) SCF_N02_019 (note 2)	There is a basic service for which the SCF service is not available.	PX_3_13	3.13			
NOTE 1: The TCs with the same serial numbers in groups N03, and N05 require the same configuration. NOTE 2: The TCs with the same serial numbers in groups N04, and N06 require the same configuration.						

Table 5: SUT configurations for special conditions

15

Annex A (normative): Protocol Conformance Test Report (PCTR) proforma

Notwithstanding the provisions of the copyright clause related to the text of the present document, ETSI grants that users of the present document may freely reproduce the PCTR proforma in this annex so that it can be used for its intended purposes and may further publish the completed PCTR.

A.1 Identification summary

A.1.1 Protocol conformance test report

PCTR number:	
PCTR date:	
Corresponding SCTR number:	
Corresponding SCTR date:	
Test laboratory identification:	
Test laboratory manager:	
Signature:	

A.1.2 IUT identification

Name:	
Version:	
Protocol specification: PICS:	EN 300 207-1 Name(s) of service(s) tested
Previous PCTRs (if any):	

A.1.3 Testing environment

PIXIT Reference number:	
ATS Specification:	EN 300 207-6 (the present document?) CDIV / SCF (Delete CDIV or SCF as applicable)
Abstract Test Method:	Multi-party test method (CDIV) / Remote test method (SCF) (see ISO/IEC 9646-2) (Delete as applicable)
Means of Testing identification:	
Dates of testing:	
Conformance log reference(s):	
Retention date for log reference(s):	

17

A.1.4 Limits and reservations

Additional information relevant to the technical contents or further use of the test report, or to the rights and obligations of the test laboratory and the client, may be given here. Such information may include restriction on the publication of the report.

A.1.5 Comments

Additional comments may be given by either the client or the test laboratory on any of the contents of the PCTR, for example, to note disagreement between the two parties.

A.2 IUT conformance status

This IUT has / has not been shown by conformance assessment to be non-conforming to the specified protocol specification.

Strike the appropriate words in this sentence. If the PICS for this IUT is consistent with the static conformance requirements (as specified in clause A.3 of this report) and there are no "FAIL" verdicts to be recorded (in clause A.6) strike the word "has", otherwise strike the words "has not".

A.3 Static conformance summary

The PICS for this IUT is / is not consistent with the static conformance requirements in the specified protocol.

Strike the appropriate words in this sentence.

A.4 Dynamic conformance summary

The test campaign did / did not reveal errors in the IUT.

Strike the appropriate words in this sentence. If there are no "FAIL" verdicts to be recorded (in clause A.6 of this report) strike the word "did", otherwise strike the words "did not".

Summary of the results of groups of tests:

A.5 Static conformance review report

If clause A.3 indicates non-conformance, this clause itemizes the mismatches between the PICS and the static conformance requirements of the specified protocol specification.

A.6 Test campaign report

A.6.1 Test campaign report for CDIV

This subclause is only included in the PCTR if the test campaign was for one or more of CFB, CFU, CFNR or CD.

ATS reference	Selected? (Y/N)	Run? (Y/N)	Verdict	Observations
CDIV_N01_001				
CDIV_N01_002				
CDIV_N01_003				
CDIV_N01_004				
CDIV_N01_005				
CDIV_N02_001				
CDIV_N02_002				

ATS reference	Selected? (Y/N)	Run? (Y/N)	Verdict	Observations
CDIV_N02_003				
CDIV_N02_004				
CDIV_N02_005				
CDIV_N02_006				
CDIV_N02_007			_	
CDIV_N02_008				
CDIV_N03_CFB_001				
CDIV_N03_CFB_002				
CDIV_N03_CFB_003				
CDIV_N03_CFB_004				
CDIV_N03_CFB_005				
CDIV_N03_CFB_006				
CDIV_N03_CFB_007 CDIV_N03_CFB_008				
CDIV_N03_CFB_008 CDIV_N03_CFB_009				
CDIV_N03_CFB_010				-
CDIV_N03_CFB_010				
CDIV_N03_CFB_012				-
CDIV_N03_CFB_012				
CDIV_N03_CFB_013 CDIV_N03_CFB_014				
CDIV_N03_CFB_014 CDIV_N03_CFB_015				
CDIV_N03_CFB_016				
CDIV_N03_CFB_017				
CDIV_N03_CFB_018				
CDIV_N03_CFB_019				
CDIV_N03_CFB_020				
CDIV_N03_CFB_021				
CDIV_N03_CFB_022				
CDIV_N03_CFB_023				
CDIV_N03_CFB_024				
CDIV_N03_CFNR_001				
CDIV_N03_CFNR_002				
CDIV_N03_CFNR_003				
CDIV_N03_CFNR_004				
CDIV_N03_CFNR_005				
CDIV_N03_CFNR_006				
CDIV_N03_CFNR_007				
CDIV_N03_CFNR_008				
CDIV_N03_CFNR_009				
CDIV_N03_CFNR_010				
CDIV_N03_CFNR_011				
CDIV_N03_CFNR_012				
CDIV_N03_CFNR_013				
CDIV_N03_CFNR_014				
CDIV_N03_CFNR_015				
CDIV_N03_CFNR_016				
CDIV_N03_CFNR_017				
CDIV_N03_CFNR_018				
CDIV_N03_CFNR_019				
CDIV_N03_CFNR_020				
CDIV_N03_CFNR_021				
CDIV_N03_CFNR_022				<u> </u>
CDIV_N03_CFNR_023				
CDIV_N03_CFU_001				
CDIV_N03_CFU_002				
CDIV_N03_CFU_003				
CDIV_N03_CFU_004				
CDIV_N03_CFU_005				
CDIV_N03_CFU_006				+
CDIV_N03_CFU_007				+
CDIV_N03_CFU_008				+
CDIV_N03_CFU_009 CDIV_N03_CFU_010				
CDIV_1103_CFU_010				

ATS reference	Selected? (Y/N)	Run? (Y/N)	Verdict	Observations
CDIV_N03_CFU_011				
CDIV_N03_CFU_012				
CDIV_N03_CFU_013				
CDIV_N03_CFU_025				
CDIV_N03_CFU_014				
CDIV_N03_CFU_015				
CDIV_N03_CFU_016				
CDIV_N03_CFU_017				
CDIV_N03_CFU_018				
CDIV_N03_CFU_019				
CDIV_N03_CFU_020				
CDIV_N03_CFU_021				
CDIV_N03_CFU_022				
CDIV_N03_CFU_023				
CDIV_N04_CFB_001				
CDIV_N04_CFB_002				
CDIV_N04_CFB_003				
CDIV_N04_CFB_004				
CDIV_N04_CFB_005				
CDIV_N04_CFB_006				
CDIV_N04_CFB_007				
CDIV_N04_CFB_008				
CDIV_N04_CFB_009				
CDIV_N04_CFB_010				
CDIV_N04_CFB_011				
CDIV_N04_CFB_012				
CDIV_N04_CFB_013				
CDIV_N04_CFB_014				
CDIV_N04_CFB_015				
CDIV_N04_CFB_016				
CDIV_N04_CFB_017				
CDIV_N04_CFB_018				
CDIV_N04_CFB_019				
CDIV_N04_CFNR_001				
CDIV_N04_CFNR_002				
CDIV_N04_CFNR_003				
CDIV_N04_CFNR_004				
CDIV_N04_CFNR_005				
CDIV_N04_CFNR_006				
CDIV_N04_CFNR_007				
CDIV_N04_CFNR_008				
CDIV_N04_CFNR_009				
CDIV_N04_CFNR_010				
CDIV_N04_CFNR_011				
CDIV_N04_CFNR_012				
CDIV_N04_CFNR_013				
CDIV_N04_CFNR_014				
CDIV_N04_CFNR_015				
CDIV_N04_CFNR_016				
CDIV_N04_CFNR_017				
CDIV_N04_CFNR_018				
CDIV_N04_CFNR_019				
CDIV_N04_CFU_001				
CDIV_N04_CFU_002				
CDIV_N04_CFU_003				
CDIV_N04_CFU_004				
CDIV_N04_CFU_005				
CDIV_N04_CFU_005				
CDIV_N04_CFU_007				
CDIV_N04_CFU_007				
CDIV_N04_CFU_008 CDIV_N04_CFU_009				
CDIV_N04_CFU_009 CDIV_N04_CFU_010				+
CDIV_N04_CFU_010 CDIV_N04_CFU_011				
				1

ATS reference	Selected? (Y/N)	Run? (Y/N)	Verdict	Observations
CDIV_N04_CFU_012				
CDIV_N04_CFU_013				
CDIV_N04_CFU_014				
CDIV_N04_CFU_015				
CDIV_N04_CFU_016				
CDIV_N04_CFU_017				
CDIV_N04_CFU_018				
CDIV_N04_CFU_019				
CDIV_N05_001				
CDIV_N05_002				
CDIV_N05_003				
CDIV_N05_004				
CDIV_N05_005				
CDIV_N05_006				
CDIV_N05_007				
CDIV_N06_CFB_001				
CDIV_N06_CFB_002				
CDIV_N06_CFB_003				
CDIV_N06_CFB_004				
CDIV_N06_CFB_005				
CDIV_N06_CFB_006				
CDIV_N06_CFB_007				
CDIV_N06_CFB_008				
CDIV_N06_CFB_009				
CDIV_N06_CFB_010				
CDIV_N06_CFB_011				
CDIV_N06_CFB_012				
CDIV_N06_CFB_013				
CDIV_N06_CFNR_001				
CDIV_N06_CFNR_002				
CDIV_N06_CFNR_003				
CDIV_N06_CFNR_004				
CDIV_N06_CFNR_005				
CDIV_N06_CFNR_006				
CDIV_N06_CFNR_007				
CDIV_N06_CFNR_008				
CDIV_N06_CFNR_009 CDIV_N06_CFNR_010				
CDIV_N06_CFNR_010 CDIV_N06_CFNR_011				
CDIV_N06_CFNR_012 CDIV_N06_CFNR_013				
CDIV_N06_CFNR_013 CDIV_N06_CFU_001				
CDIV_N06_CFU_001 CDIV_N06_CFU_002				
CDIV_N06_CFU_002				
CDIV_N06_CFU_003 CDIV_N06_CFU_004				+
CDIV_N06_CFU_004 CDIV_N06_CFU_005				+
CDIV_N06_CFU_005				+
CDIV_N06_CFU_006				+
CDIV_N06_CFU_007 CDIV_N06_CFU_008				+
CDIV_N06_CFU_008 CDIV_N06_CFU_009				+
CDIV_N06_CFU_009				+
CDIV_N06_CFU_010				+
CDIV_N06_CFU_012				
CDIV_N06_CFU_012				+
CDIV_N07_001				+
CDIV_N07_002				
CDIV_N07_003				+
CDIV_N07_004				+
CDIV_N07_005				+
CDIV_N07_006	<u> </u>			+
CDIV_N07_007				+
CDIV_N07_008				+
CDIV_N07_009				+
0011_101_000	I	1	1	

CDIV_N08_002	ATS reference	Selected? (Y/N)	Run? (Y/N)	Verdict	Observations
CDIV_N08_003	CDIV_N08_001				
CDIV_N08_006	CDIV_N08_002				
CDV. N08.006					
CDV_N08_006					
CDV, N08, 009	CDIV_N08_005				
CDV_N08_008					
CDV. N08.009					
CDV. N09.001					
CDIV. N09.002					
CDIV. N09.003					
CDIV_N10_001					
CDIV. N10.002					
CDIV_N10_003	CDIV_N10_002				
CDIV_N10_004					
CDIV_N10_005					
CDIV_N10_006					
CDIV_N10_008	CDIV_N10_006				
CDIV_N10_009	CDIV_N10_007				
CDIV_N10_010 CDIV_N11_001 CDIV_N11_001 CDIV_N11_002 CDIV_N11_003 CDIV_N11_004 CDIV_N11_005 CDIV_N11_006 CDIV_N11_006 CDIV_N11_008 CDIV_N11_008 CDIV_N11_009 CDIV_N11_010 CDIV_N11_010 CDIV_N11_010 CDIV_N11_010 CDIV_N11_010 CDIV_N11_011 CDIV_N11_013 CDIV_N11_014 CDIV_N11_015 CDIV_N11_016 CDIV_N11_017 CDIV_N11_018 CDIV_N11_019 CDIV_N11_020 CDIV_N11_021 CDIV_N11_023 CDIV_N11_026 CDIV_N11_028 CDIV_N11_030<	CDIV_N10_008				
CDIV_N10_011	CDIV_N10_009				
CDIV_N11_001					
CDIV_N11_002					
CDIV_N11_003					
CDIV_N11_004					
CDIV_N11_005					
CDIV_N11_006					
CDIV_M11_007					
CDIV_N11_008					
CDIV_N11_009					
CDIV_N11_010					
CDIV_N11_011					
CDIV_N11_012					
CDIV_N11_013					
CDIV_N11_014					
CDIV_N11_016	CDIV_N11_014				
CDIV_N11_017	CDIV_N11_015				
CDIV_N11_018	CDIV_N11_016				
CDIV_N11_019	CDIV_N11_017				
CDIV_N11_020					
CDIV_N11_021					
CDIV_N11_022					
CDIV_N11_023					
CDIV_N11_024					
CDIV_N11_026					
CDIV_N11_027				+	
CDIV_N11_028				+	
CDIV_N11_029					
CDIV_N11_030					
CDIV_N11_031				+	
CDIV_N11_032				1	
CDIV_N11_033					
CDIV_N11_035					
CDIV_N11_036					
CDIV_N11_037 CDIV_N11_038 CDIV_N11_039 CDIV_N11_040 CDIV_N11_041 CDIV_N11_041	CDIV_N11_036				
CDIV_N11_038					
CDIV_N11_040 CDIV_N11_041	CDIV_N11_038				
CDIV_N11_041	CDIV_N11_039				
	CDIV_N11_040				
CDIV_N11_042					
	CDIV_N11_042				

ATS reference	Selected? (Y/N)	Run? (Y/N)	Verdict	Observations
CDIV_N11_044				
CDIV_N11_045				
CDIV_N11_046				
CDIV_N11_047				
CDIV_N11_048				
CDIV_N11_049				
CDIV_N11_050				
CDIV_N11_051				
CDIV_N11a_025				
CDIV_N11a_034 CDIV_N11a_043				
CDIV_N11a_043 CDIV_N12_001				
CDIV_N13_001				
CDIV_N13_002				
CDIV_N13_003				
CDIV_N13_004				
CDIV_N13_005				
CDIV_N13_006				
CDIV_N14_001				
CDIV_N14_002				
CDIV_N14_003				
CDIV_N14_004				
CDIV_N14_005				
CDIV_N14_006				
CDIV_N14_007				
CDIV_N14_008				
CDIV_N14_009				
CDIV_N14_010				
CDIV_N14_011				
CDIV_N14_012				
CDIV_N14_013				
CDIV_N14_014 CDIV_N14_015				
CDIV_N14_015 CDIV_N14_016				
CDIV_N14_017				
CDIV_N15_001				
CDIV_N15_002				
CDIV_N15_003				
CDIV_N15_004				
CDIV_N15_005				
CDIV_N15_006				
CDIV_N15_007				
CDIV_N15_008				
CDIV_N15_009				
CDIV_N15_010				
CDIV_N15_011				
CDIV_N16_001				
CDIV_N16_002				
CDIV_N17_001				
CDIV_N17_002				
CDIV_N17_003				
CDIV_N17_004				
CDIV_N17_005				+
CDIV_N17_006				+
CDIV_N17_007 CDIV_N17_008				+
CDIV_N17_008 CDIV_N17_009				+
CDIV_N17_009 CDIV_N17_010				+
CDIV_N17_010 CDIV_N17_011				+
CDIV_N17_012				+
CDIV_N17_012				+
CDIV_N17_014	1			+
CDIV_N17_015				+
	I.	1	L	

ATS reference	Selected? (Y/N)	Run? (Y/N)	Verdict	Observations
CDIV_N17_016		· ·		
CDIV_N17_017				
CDIV_N17_018				
CDIV_N17_019				
CDIV_N17_020				
CDIV_N17_021				
CDIV_N17_022				
CDIV_N17_023				
CDIV_N17_024				
CDIV_N17_025				
CDIV_N17_026				
CDIV_N17_027				
CDIV_N17_028				
CDIV_N17_029				
CDIV_N17_030				
CDIV_N17_031				
CDIV_N17_032				
CDIV_N17_033				
CDIV_N17_034				
CDIV_N17_035				
CDIV_N17_036				
CDIV_N17_037				
CDIV_N18_001				
CDIV_N18_002				

A.6.2 Test campaign report for SCF

This subclause is only included in the PCTR if the test campaign was for one or more of SCFB, SCFU or SCFNR.

SCF_N01_001	ATS reference	Selected? (Y/N)	Run? (Y/N)	Verdict	Observations
SCF_N01_002	SCF_N01_001				
SCF_N01_003					
SCF_N01_004					
SCF_N01_005					
SCF. N01_006					
SCF. N01_007					
SCF_N01_008					
SCF. N01_009					
SCF. N01_010					
SCF. N01_011					
SCF_N01_012					
SCF_N01_013					
SCF_N01_014					
SCF_N01_015					
SCF_N01_016					
SCF_N01_017					
SCF_N01_018		<u> </u>			
SCF_N01_019		<u> </u>			
SCF_N01_020 SCF_N01_021 SCF_N01_022 SCF_N01_023 SCF_N01_024 SCF_N01_025 SCF_N01_026 SCF_N01_026 SCF_N01_027 SCF_N01_028 SCF_N01_028 SCF_N01_029 SCF_N01_029 SCF_N02_001 SCF_N02_001 SCF_N02_002 SCF_N02_003 SCF_N02_003 SCF_N02_005 SCF_N02_006 SCF_N02_007 SCF_N02_008 SCF_N02_010 SCF_N02_01 SCF_N02_010 SCF_N02_01 SCF_N02_011 SCF_N02_01 SCF_N02_012 SCF_N02_01 SCF_N02_010 SCF_N02_011 SCF_N02_011 SCF_N02_011 SCF_N02_011 SCF_N02_011 SCF_N02_011 SCF_N02_011 SCF_N02_011 SCF_N02_011 SCF_N02_012 SCF_N02_013 SCF_N02_014 SCF_N02_015 SCF_N02_015 SCF_N02_016		<u> </u>			
SCF_N01_021					
SCF_N01_022					
SCF_N01_023					
SCF_N01_024					
SCF_N01_025					
SCF_N01_026					
SCF_N01_027					
SCF_N01_028					
SCF_N01_029					
SCF_N01_030 SCF_N02_001 SCF_N02_002 SCF_N02_003 SCF_N02_003 SCF_N02_004 SCF_N02_005 SCF_N02_006 SCF_N02_006 SCF_N02_007 SCF_N02_007 SCF_N02_008 SCF_N02_009 SCF_N02_010 SCF_N02_010 SCF_N02_011 SCF_N02_012 SCF_N02_012 SCF_N02_013 SCF_N02_014 SCF_N02_016 SCF_N02_016					
SCF_N02_001					
SCF_N02_002					
SCF_N02_003					
SCF_N02_004					
SCF_N02_005					
SCF_N02_006					
SCF_N02_007					
SCF_N02_008	SCF_N02_006				
SCF_N02_009	SCF_N02_007				
SCF_N02_010	SCF_N02_008				
SCF_N02_010	SCF_N02_009				
SCF_N02_011					
SCF_N02_012					
SCF_N02_013					
SCF_N02_014					
SCF_N02_015 SCF_N02_016			1		
SCF_N02_016			1	1	
			1	1	
		 	1	1	
SCF_N02_018	SCF N02 018				
SCF_N02_018		<u> </u>			
SCF_N02_019		<u> </u>			
SCF_N02_020		<u> </u>			
SCF_N02_021		<u> </u>			
SCF_N02_023					
SCF_N03_001					
SCF_N03_002					
SCF_N03_003					
SCF_N03_004					ļ
SCF_N03_005	SCF_N03_005				

ATS reference	Selected? (Y/N)	Run? (Y/N)	Verdict	Observations
SCF_N03_006				
SCF_N03_007				
SCF_N03_008				
SCF_N03_009				
SCF_N03_010				
SCF_N03_011				
SCF_N03_012				
SCF_N03_013				
SCF_N03_014				
SCF_N03_015				
SCF_N03_016				
SCF_N03_017				
SCF_N03_018				
SCF_N03_019				
SCF_N03_020				
SCF_N03_021				
SCF_N03_022				
SCF_N03_023				
SCF_N03_024				
SCF_N03_025				
SCF_N03_026				
SCF_N03_027				
SCF_N03_028				
SCF_N03_029				
SCF_N03_030				
SCF_N04_001				
SCF_N04_002				
SCF_N04_003				
SCF_N04_004				
SCF_N04_005				
SCF_N04_006				
SCF_N04_007				
SCF_N04_008				
SCF_N04_009				
SCF_N04_010				
SCF_N04_011				
SCF_N04_012				
SCF_N04_013				
SCF_N04_014				
SCF_N04_015				
SCF_N04_016				
SCF_N04_017				
SCF_N04_018				
SCF_N04_019				
SCF_N04_020				
SCF_N04_021				
SCF_N04_022				
SCF_N04_023				
SCF_N05_001				
SCF_N05_002				
SCF_N05_003				
SCF_N05_004				
SCF_N05_005				
SCF_N05_006				
SCF_N05_007				
SCF_N05_008				
SCF_N05_009				
SCF_N05_010				
SCF_N05_011				1
SCF_N05_012				1
SCF_N05_013				1 1
SCF_N05_014				1
SCF_N05_015				1 1
	1	1	l .	

ATS reference	Selected? (Y/N)	Run? (Y/N)	Verdict	Observations
SCF_N05_016				
SCF_N05_017				
SCF_N05_018				
SCF_N05_019				
SCF_N05_020				
SCF_N05_021				
SCF_N05_022				
SCF_N05_023				
SCF_N05_024				
SCF_N05_025				
SCF_N05_026				
SCF_N05_027				
SCF_N05_028				
SCF_N05_029				
SCF_N05_030				
SCF_N06_001				
SCF_N06_002				
SCF_N06_003				
SCF_N06_004				
SCF_N06_005				
SCF_N06_006				
SCF_N06_007				
SCF_N06_008				
SCF_N06_009				
SCF_N06_010				
SCF_N06_010				
SCF_N06_012				
SCF_N06_012				
SCF_N06_013				
SCF_N06_014				
SCF_N06_016				
SCF_N06_017				
SCF_N06_017				
SCF_N06_018				
SCF_N06_019 SCF_N06_020				
SCF_N06_020 SCF_N06_021				
SCF_N06_022 SCF_N06_023				
SCF_N07_001				
SCF_N07_002				
SCF_N07_003				
SCF_N07_004				
SCF_N07_005				
SCF_N07_006				
SCF_N07_007				
SCF_N08_001				
SCF_N08_002			-	
SCF_N08_003				
SCF_N08_004				
SCF_N08_005				
SCF_N08_006				

A.7 Observations

Additional information relevant to the technical content of the PCTR are given here.

28

Annex B (normative): Partial PIXIT proforma

Notwithstanding the provisions of the copyright clause related to the text of the present document, ETSI grants that users of the present document may freely reproduce the PIXIT proforma in this annex so that it can be used for its intended purposes and may further publish the completed PIXIT.

B.1 Identification summary

PIXIT number:

Test laboratory name:

.....

Date of issue:

Issued to:

B.2 Abstract test suite summary

Protocol specification: EN 300 207-1

ATS specification: EN 300 207-6

Abstract test method:

Multi-party test method (see ISO/IEC 9646-2) for CDIV Remote test method (see ISO/IEC 9646-2) for SCF

NOTE: Two separate ATSs cover the network side of EN 300 207-1. The CDIV ATS covers the CFB, CFU, CFNR and CD services and the SCF ATS covers the SCFB, SCFU and SCFNR services. This PIXIT proforma is applicable to both ATSs. If the IUT is only to be tested to one of the ATSs then it is not necessary for items indicated as only applicable to the other ATS to be completed.

B.3 Test laboratory

Test laboratory identification: Accreditation status of the test service: Accreditation reference: Test laboratory manager: Test laboratory contact: Means of testing: Test laboratory instructions for completion:

.....

.....

.....

.....

B.4 Client (of the test laboratory)

Client identification:

Client test manager:

Client contact:

Test facilities required:

B.5 System Under Test (SUT)

Name:

Version:
SCS reference:
Machine configuration:
Operating system identification:
IUT identification:
PICS (all layers):

Limitations of the SUT:

.....

31

Environmental conditions:

B.6 Protocol information

B.6.1 Protocol identification

Specification reference: EN 300 207-1

Protocol version:

PICS reference:

B.6.2 Parameter values

ltem	Question	Supported? (Y/N)	Allowed values	Value
1.1	Does the IUT support Basic Access?		N/A	N/A
1.2	What length of Call Reference is used?		1 for BA 2 for PRA	
1.3	Does the IUT support MSN?		N/A	N/A
1.4	Does the IUT support DDI?		N/A	N/A
1.5	Does the IUT support SUB?		N/A	N/A
1.6	Does the IUT support CLIP?		N/A	N/A
1.7	Does the IUT support COLR?		N/A	N/A
1.8	Does the IUT support UUS?		N/A	N/A

Table B.1: Configuration aspects

NOTE: The PICS reference should reference a completed PICS which is conformant with the PICS proforma contained in EN 300 207-2.

B.6.3.1 Configuration of the IUT for CDIV testing

Table B.2 only is only required for CDIV testing

Table B.2: Actions required to configure the IUT (CDIV)

ltem	Action: What actions, if possible, have to be taken to configure the IUT	Supported? (Y/N)	Stimulus (action taken)
2.1	for GFP/status notification and subscription to the whole access		
2.2	for GFP/status notification and subscription on a per number basis		
2.3	so that the subscription option for the use of all numbers is no		
2.4	for primary rate access or basic access point to point, subscription to the whole access		
2.5	for primary rate access or basic access point to point, subscription on a per number basis		
2.6	for primary rate access or basic access point to point, subscription on a per number basis and the subscription option for the use of all numbers is "yes"		
2.7	so that CFB is not subscribed to		
2.8	so that CFNR is not subscribed to		
2.9	so that CFU is not subscribed to		
2.10	so that a requested supplementary service is not available for the basic service		
2.11	to respond with "resourceUnavailable" when a call forwarding service is invoked		
2.12	so that the subscription option for activation, deactivation and interrogation, all ISDN numbers on the same access, is "yes"		
2.13	so that the requested interrogation information is not available		
2.14	so that the data provided by the network exceeds the maximum allowed length for a message (in response to an interrogation)		
2.15	so that the subscription option "served user receives notification that a call has been forwarded" is "yes, with call offering information"		
2.16	so that presentation of the calling address is not restricted		
2.17	so that the calling address is not available due to interworking		
2.18	so that the network provider option "served user call retention on invocation of diversion" is "clear call on invocation"		
2.19	so that the network provider option "served user call retention on invocation of diversion" is "retain call until alerting begins at diverted-to user"		
2.20	so that Call Deflection is not subscribed to		
2.21	so that Call Deflection is not available for any basic service		
2.22	so that the limit on the number of diversions is 1		
2.23	for the subscription option "served user receives reminder notification in outgoing calls that		
2.24	forwarding is currently activated" is "yes" so that the diverted to number is "not available" due to interworking		
2.25	so that on receipt of a SETUP message, it sends a CallRerouteing invoke component		

ltem	Action: What actions, if possible, have to be taken to configure the IUT	Supported? (Y/N)	Stimulus (action taken)
2.26	so that a forwarded call will encounter interworking		
2.27	so that the served user subscription option "calling user is notified of diversion" is "yes, with diverted-to number"		
2.28	so that the subscription option "calling user is notified of diversion" is yes, without diverted to number		
2.29	so that the subscription option "calling user is notified of diversion" is "no"		
2.30	so that for COLR, presentation is not allowed		
2.31	so that the user connected to the access related to the MTC is considered as being network determined user busy		

B.6.3.2 Configuration of the IUT for SCF testing

Table B.2a only is only required for SCF testing.

Table B.2a: Actions required to configure the IUT (SCF)

Item	Action:	Supported?	Stimulus (action taken)			
	What actions, if possible, have to be taken to	(Y/N)				
	configure the IUT					
2a.1	for SCF to be subscribed for the whole access?					
	(note 1)					
2a.2	for SCF to be subscribed on a per ISDN number					
	basis without MSN? (note 1)					
2a.3	for SCF to be subscribed on a per ISDN number					
	basis with MSN and with the subscription option					
	"Activation, deactivation and interrogation for all ISDN-numbers on the same access" as "no"?					
	(note 1)					
2a.4	for SCF to be subscribed on a per ISDN number					
2u.+	basis with MSN and with the subscription option					
	"Activation, deactivation and interrogation for all					
	ISDN-numbers on the same access" as "yes"?					
	(note 1)					
2a.5	for SCF to not be subscribed for any basic					
	service? (note 1)					
2a.6	for SCF not to be available for any basic					
	service? (note 1)					
2a.7	for there to be one screening list registered?					
	(note 2)					
2a.8	for there to be more than one screening list					
	registered? (note 2)					
2a.9	for an attempt to activate SCF to be					
	unsuccessful due to a supplementary service interaction? (note 3)					
2a.10	for an attempt to activate SCF to be					
2a.10	unsuccessful due to a resources being					
	unavailable? (note 3)					
NOTE 1:	Items 2a.1 to 2a.6 refer to mutually exclusive configu	rations at a given	access. It is necessary for an			
	implementation to support at least one of 2a.1 to 2a.4					
	configurations information concerning all that are sup					
NOTE 2:	Items 2a.7 and 2a.8 refer to mutually exclusive configurations at a given access. It is necessary for an					
	implementation to support at least one of them. As so					
	configurations information concerning both should be					
NOTE 3:	The basic service and forwarded-to number should be	e given if they are	different from those given in			
	items 3.9 and 1.4.1 respectively.					

B.6.4 Parameter values

ltem	Give an example of	Supported? (Y/N)	Allowed values	Value
3.1	an ISDN number, provided to identify the served user, that is not a valid number		N/A	
3.2	a basic service to which the served user has not subscribed			
3.3	an invalid diverted-to number			
3.4	a special service number to which forwarding is prohibited			
3.5	a coding of a compatible Bearer capability for use in the CallRerouteing component			
3.6	a coding of a compatible High layer compatibility for use in the CallRerouteing component			
3.7	a coding of a compatible low layer compatibility for use in the CallRerouteing component			
3.8	a Called party subaddress information element, which the IUT is compatible with			
3.9	a basic service to which the served user has subscribed			
3.10	a valid identifier for a registered screening list.			
3.11	an identifier for an invalid (e.g. unregistered) screening list.			
3.12	a basic service for which SCF is not subscribed.			
3.13	a basic service for which SCF is not available.			
	tems 3.5 to 3.9 are only required for CDIV testing. tems 3.10 to 3.13 are only required for SCF testing.			

Table B.3: Parameter values

B.6.5 Timer values

Table B.4: Timer values

Item	Timer duration	Supported? (Y/N)	Allowed values	Value		
4.1	T-CFNR duration in s?		N/A			
4.2	Timer that is used to wait for the test operator to perform an implicit send action or wait for a PTC to react (TWAIT)		N/A			
4.3	Timer that is used to wait for the IUT to respond to a stimulus sent by the tester (TAC)		N/A			
4.4	Timer that is used to control hat the IUT does not respond to a stimulus sent by the tester (TNOAC)		N/A			
4.5	Timer that is used to wait for the IUT to send a RESTART message following data link establishment (T_RESTART)		N/A			
	The IUT provider may fill in a range rather than a fixed value for the test management timers. During test execution the test laboratory will choose specific values for the timers dependant on the means of testing used. These specific values may be outside the range given by the IUT provider if this is necessary for achieving satisfactory test results.					
NOTE 2:	Items 4.1 and 4.2 are only required for CDIV testing.					

Table B.5 only is only required for CDIV testing

Table	B.5:	State	events
-------	------	-------	--------

Item	Question: When the IUT is in	Supported? (Y/N)	Allowed values	Value
5.1	state N07, and T-CFNR has expired, in what state shall the diverted to network be, before the IUT sends a DISCONNECT or RELEASE message with cause 31		N07, N08, N10	
5.2	state N07, and the call is deflected, in which state is the deflected-to network when the call to the served-user is cleared by a DISCONNECT or RELEASE message		N07, N08, N10	
5.3	state N09, and the call is deflected, in which state is the deflected-to network when the call to the served-user is cleared by a DISCONNECT or RELEASE message		N07, N08, N10	
5.4	state N10, and the call is deflected, in which state is the deflected-to network when the call to the served-user is cleared by a DISCONNECT or RELEASE message		N07, N08, N10	

B.6.7 Interactions

Table B.6 only is only required for CDIV testing

Table B.6: Interactions

ltem	Action: Does the IUT	Supported? (Y/N)	Stimulus (action taken)
6.1	on sending a SETUP message containing UUI to a user which does not support UUS, and the called user diverts the call after an alerting message has been received, send a CallRerouteing error component indicating "supplementaryServiceInteraction not allowed"?		

B.7 Basic call PIXIT items

B.7.1 Parameter Values - Information element coding

Table B.7: Coding of information elements

Item	Information element:	Supported?	Value	
	provide, if possible,	(Y/N)		
N1.1	a coding of a Bearer Capability information			
	element, which the IUT is compatible with, for			
	the purpose of accepting received SETUP			
	messages and which may be used in SETUP			
	messages to be transmitted			
N1.2	a coding of a High layer compatibility information			
	element, which the IUT is compatible with, for			
	the purpose of accepting received SETUP			
	messages and which may be used in SETUP			
	messages to be transmitted			
N1.3	a coding of a Low layer compatibility information			
	element, which the IUT is compatible with, for			
	the purpose of accepting received SETUP			
	messages and which may be used in SETUP			
N1.4	messages to be transmitted	the UIT is some		
-	a Called party number information element, which	the IUT is compa	atible with, for	
N1.4.1	served user access			
N1.4.2	first remote user access			
N1.4.3	second remote user access			
N1.4.4	third remote user access			
N1.5	preferred channel number to be used for the purp (note 1)	ose of accepting	received SETUP messages, for	
N1.5.1	single call at served user side			
N1.5.2	second call at served user side			
N1.5.3	first call at remote user side			
N1.5.4	second call at remote user side			
N1.5.5	third call at remote user side			
NOTE 1: I	tems N1.5.1 to N1.5.5 are applicable for primary rate	e access only.		
	s this is a general table used for all supplementary		N1.4.1 to N1.4.4, and N1.5.1 to	
١	11.5.5 (if primary rate access is supported), are not a	always required, b	out should be supplied if possible.	

Annex C (normative): Abstract Test Suite (ATS)

These ATS have been produced using the Tree and Tabular Combined Notation (TTCN) according to ISO/IEC 9646-3 [9].

These ATS were developed on a separate TTCN software tool and therefore the TTCN tables are not completely referenced in the table of contents. These ATS themselves contain a test suite overview part which provides additional information and references.

37

C1 The TTCN Graphical form (TTCN.GR)

The TTCN.GR representation of this ATS is contained in an Adobe Portable Document Format[™] file (Cdiv_n14.PDF contained in archive en_30020706v010203p0.ZIP) which accompanies the present document.

The TTCN.GR representation of this ATS is contained in an Adobe Portable Document Format[™] file (SCF_N02.PDF contained in archive en_30020706v010203p0.ZIP) which accompanies the present document.

C2 The TTCN Machine Processable form (TTCN.MP)

The TTCN.MP representation corresponding to this ATS is contained in an ASCII file (CDIV_N14.MP contained in archive en_30020706v010203p0.ZIP) which accompanies the present document.

The TTCN.MP representation corresponding to this ATS is contained in an ASCII file (SCF_N02.MP contained in archive en_30020706v010203p0.ZIP) which accompanies the present document.

History

Document history				
Edition 1	September 1997	Publication as ETS 300 207-6		
V1.2.2	April 1999	Public Enquiry	PE 9935:	1999-04-30 to 1999-08-27
V1.2.3	December 1999	Vote	V 200007:	1999-12-20 to 2000-02-18
V1.2.3	March 2000	Publication		