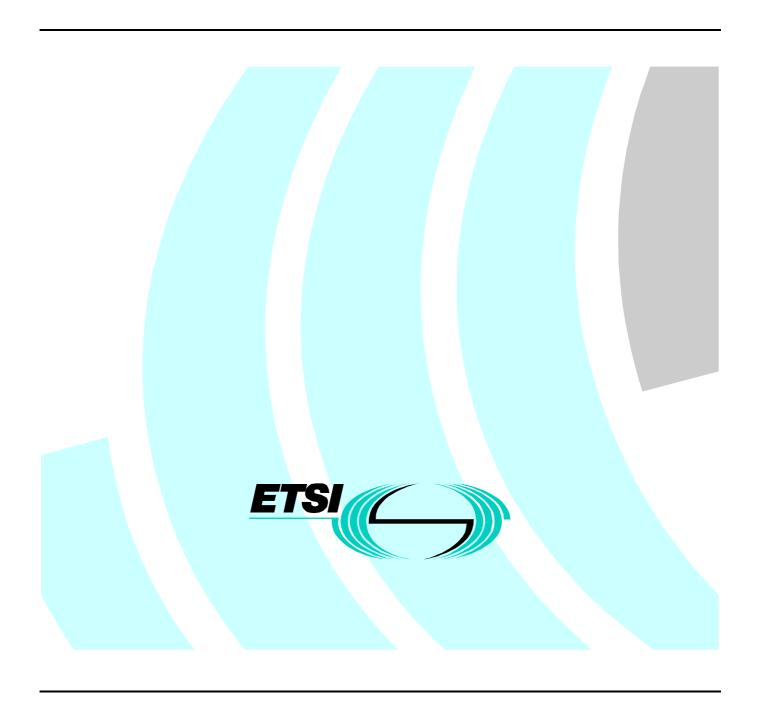
Final draft ETSI EN 300 207-3 V3.1.1 (2001-02)

European Standard (Telecommunications series)

Integrated Services Digital Network (ISDN);
Diversion supplementary services;
Digital Subscriber Signalling System No. one (DSS1) protocol;
Part 3: Test Suite Structure and Test Purposes (TSS&TP)
specification for the user



Reference

REN/SPAN-130226-3

Keywords

ISDN, DSS1, supplementary service, TSS&TP, user, SCF

ETSI

650 Route des Lucioles F-06921 Sophia Antipolis Cedex - FRANCE

Tel.: +33 4 92 94 42 00 Fax: +33 4 93 65 47 16

Siret N° 348 623 562 00017 - NAF 742 C Association à but non lucratif enregistrée à la Sous-Préfecture de Grasse (06) N° 7803/88

Important notice

Individual copies of the present document can be downloaded from: http://www.etsi.org

The present document may be made available in more than one electronic version or in print. In any case of existing or perceived difference in contents between such versions, the reference version is the Portable Document Format (PDF). In case of dispute, the reference shall be the printing on ETSI printers of the PDF version kept on a specific network drive within ETSI Secretariat.

Users of the present document should be aware that the document may be subject to revision or change of status. Information on the current status of this and other ETSI documents is available at http://www.etsi.org/tb/status/

If you find errors in the present document, send your comment to: editor@etsi.fr

Copyright Notification

No part may be reproduced except as authorized by written permission. The copyright and the foregoing restriction extend to reproduction in all media.

© European Telecommunications Standards Institute 2001.
All rights reserved.

Contents

Intelle	ectual Property Rights	5
Forew	ord	5
1	Scope	6
	•	
2	References	0
3	Definitions and abbreviations	7
3.1	Definitions	7
3.1.1	Definitions related to conformance testing	7
3.1.2	Definitions related to EN 300 207-1	7
3.2	Abbreviations	8
4	Test Suite Structure (TSS)	q
4.1	TSS for call diversion excluding SCF	
4.2	TSS for SCF	
5	Test Purposes (TP)	
5 5.1	Introduction	
5.1.1	TP naming convention	
5.1.1	Source of TP definition	
5.1.2	TP structure	
5.1.4	Test strategy	
5.2	User TPs for call diversion	
5.2.1	Common S/T or T	
5.2.1.1		
5.2.1.1		
5.2.1.1		
5.2.1.1		
5.2.1.1		
5.2.1.1		
5.2.1.2		
5.2.2	S/T only	
5.2.2.1	Reminder notification	23
5.2.3	T only	23
5.2.3.1	EN 300 207-1, clause 10.1	23
5.2.3.2		
5.2.3.3	· ·	
5.2.3.4		
5.3	User TPs for SCF	
5.3.1	Common S/T or T	
5.3.1.1		
5.3.1.1		
5.3.1.1		
5.3.1.2		
5.3.1.2		
5.3.1.2		
5.3.1.3		
5.3.1.3		
5.3.1.3		
5.3.1.4 5.3.1.5		
ل. ١ . ٧ . ٧	monogation - seconing not	၁၀

Final draft ETSI EN 300 207-3 V3.1.1 (2001-02)

6	Compliance		39
7	Requirements for a comprehensive testing service		
Ann	ex A (informative):	Change record	40
A.1	Changes with respect t	o EN 300 207-3 V1.3	40
Histo	orv		41

Intellectual Property Rights

IPRs essential or potentially essential to the present document may have been declared to ETSI. The information pertaining to these essential IPRs, if any, is publicly available for **ETSI members and non-members**, and can be found in ETSI SR 000 314: "Intellectual Property Rights (IPRs); Essential, or potentially Essential, IPRs notified to ETSI in respect of ETSI standards", which is available from the ETSI Secretariat. Latest updates are available on the ETSI Web server (http://www.etsi.org/ipr).

Pursuant to the ETSI IPR Policy, no investigation, including IPR searches, has been carried out by ETSI. No guarantee can be given as to the existence of other IPRs not referenced in ETSI SR 000 314 (or the updates on the ETSI Web server) which are, or may be, or may become, essential to the present document.

Foreword

This European Standard (Telecommunications series) has been produced by ETSI Technical Committee Services and Protocols for Advanced Networks (SPAN), and is now submitted for the ETSI standards One-step Approval Procedure.

The present document is part 3 of a multi-part deliverable covering the Digital Subscriber Signalling System No. one (DSS1) protocol specification for the Integrated Services Digital Network (ISDN); Diversion supplementary services, as described below:

Part 1: "Protocol specification";

Part 2: "Protocol Implementation Conformance Statement (PICS) proforma specification";

Part 3: "Test Suite Structure and Test Purposes (TSS&TP) specification for the user";

Part 4: "Abstract Test Suite (ATS) and partial Protocol Implementation eXtra Information for Testing (PIXIT) proforma specification for the user";

Part 5: "Test Suite Structure and Test Purposes (TSS&TP) specification for the network";

Part 6: "Abstract Test Suite (ATS) and partial Protocol Implementation eXtra Information for Testing (PIXIT) proforma specification for the network".

Proposed national transposition dates			
Date of latest announcement of this EN (doa):	3 months after ETSI publication		
Date of latest publication of new National Standard or endorsement of this EN (dop/e):	6 months after doa		
Date of withdrawal of any conflicting National Standard (dow):	6 months after doa		

1 Scope

The present document specifies the Test Suite Structure and Test Purposes (TSS&TP) for the User side of the T reference point or coincident S and T reference point (as defined in ITU-T Recommendation I.411 [7]) of implementations conforming to the stage three standard for the diversion supplementary services for the pan-European Integrated Services Digital Network (ISDN) by means of the Digital Subscriber Signalling System No. one (DSS1) protocol, EN 300 207-1 [1].

A further part of the present document specifies the Abstract Test Suite (ATS) and partial Protocol Implementation eXtra Information for Testing (PIXIT) proforma based on the present document. Other parts specify the TSS&TP and the ATS and partial PIXIT proforma for the Network side of the T reference point or coincident S and T reference point of implementations conforming to EN 300 207-1 [1].

2 References

The following documents contain provisions which, through reference in this text, constitute provisions of the present document.

- References are either specific (identified by date of publication and/or edition number or version number) or non-specific.
- For a specific reference, subsequent revisions do not apply.
- For a non-specific reference, the latest version applies.
- [1] ETSI EN 300 207-1 (V2.0.1): "Integrated Services Digital Network (ISDN); Diversion supplementary services; Digital Subscriber Signalling System No. one (DSS1) protocol; Part 1: Protocol specification".
- [2] ETSI EN 300 207-2 (V2.0.1): "Integrated Services Digital Network (ISDN); Diversion supplementary services; Digital Subscriber Signalling System No. one (DSS1) protocol; Part 2: Protocol Implementation Conformance Statement (PICS) proforma specification".
- [3] ISO/IEC 9646-1: "Information technology Open Systems Interconnection Conformance testing methodology and framework Part 1: General concepts".
- [4] ISO/IEC 9646-2: "Information technology Open Systems Interconnection Conformance testing methodology and framework Part 2: Abstract Test Suite specification".
- [5] Void.
- [6] ETSI EN 300 196-1: "Integrated Services Digital Network (ISDN); Generic functional protocol for the support of supplementary services; Digital Subscriber Signalling System No. one (DSS1) protocol; Part 1: Protocol specification".
- [7] ITU-T Recommendation I.411 (1993): "ISDN user-network interfaces Reference configurations".
- [8] ETSI EN 300 403-1: "Integrated Services Digital Network (ISDN); Digital Subscriber Signalling System No. one (DSS1) protocol; Signalling network layer for circuit-mode basic call control; Part 1: Protocol specification [ITU-T Recommendation Q.931 (1993), modified]".
- [9] ITU-T Recommendation I.112 (1993): "Vocabulary of terms for ISDNs".
- [10] ITU-T Recommendation E.164 (1991): "The international public telecommunication numbering plan".
- [11] ITU-T Recommendation I.210 (1993): "Principles of telecommunication services supported by an ISDN and the means to describe them".

- 7
- [12] ETSI EN 300 403-3: "Integrated Services Digital Network (ISDN); Digital Subscriber Signalling System No. one (DSS1) protocol; Signalling network layer for circuit-mode basic call control; Part 3: Protocol Implementation Conformance Statement (PICS) proforma specification".
- [13] ETSI EN 300 196-2: "Integrated Services Digital Network (ISDN); Generic functional protocol for the support of supplementary services; Digital Subscriber Signalling System No. one (DSS1) protocol; Part 2: Protocol Implementation Conformance Statement (PICS) proforma specification".

3 Definitions and abbreviations

3.1 Definitions

3.1.1 Definitions related to conformance testing

For the purposes of the present document, the following terms and definitions apply:

abstract test case: refer to ISO/IEC 9646-1 [3]

Abstract Test Suite (ATS): refer to ISO/IEC 9646-1 [3]

Implementation Under Test (IUT): refer to ISO/IEC 9646-1 [3]

Protocol Implementation Conformance Statement (PICS): refer to ISO/IEC 9646-1 [3]

PICS proforma: refer to ISO/IEC 9646-1 [3]

Protocol Implementation eXtra Information for Testing (PIXIT): refer to ISO/IEC 9646-1 [3]

PIXIT proforma: refer to ISO/IEC 9646-1 [3]

System Under Test (SUT): refer to ISO/IEC 9646-1 [3]

Test Purpose (TP): refer to ISO/IEC 9646-1 [3]

3.1.2 Definitions related to EN 300 207-1

For the purposes of the present document, the following terms and definitions apply:

call reference: see EN 300 403-1 [8], clause 4.3

component: see EN 300 196-1 [6], clause 11.2.2.1

Integrated Services Digital Network (ISDN): see ITU-T Recommendation I.112 [9], definition 308

ISDN number: number conforming to the numbering and structure specified in ITU-T Recommendation E.164 [10]

invoke component: see EN 300 196-1 [6], clause 11.2.2.1

return error component: see EN 300 196-1 [6], clause 11.2.2.1

return result component: see EN 300 196-1 [6], clause 11.2.2.1

served user: user who invokes the call diversion supplementary service

service; telecommunication service: see ITU-T Recommendation I.112 [9], definition 201

supplementary service: see ITU-T Recommendation I.210 [11], clause 2.4

user: DSS1 protocol entity at the User side of the user-network interface where a T reference point or coincident S and

T reference point applies

user (S/T): DSS1 protocol entity at the User side of the user-network interface where a coincident S and T reference point applies

user (**T**): DSS1 protocol entity at the User side of the user-network interface where a T reference point applies (User is the Private ISDN)

3.2 Abbreviations

For the purposes of the present document, the following abbreviations apply:

ATM Abstract Test Method
ATS Abstract Test Suite
CD Call Deflection
CFB Call Forwarding Busy
CFNR Call Forwarding No Reply
CFU Call Forwarding Unconditional

DSS1 Digital Subscriber Signalling System No. one

ISDN Integrated Services Digital Network

IUT Implementation Under Test

PICS Protocol Implementation Conformance Statement
PIXIT Protocol Implementation eXtra Information for Testing

SCF Selective Call Forwarding
SCFB Selective Call Forwarding Busy
SCFNR Selective Call Forwarding No Reply
SCFU Selective Call Forwarding Unconditional

SUT System Under Test
TP Test Purpose
TSS Test Suite Structure
U00 Null call state

U03 Outgoing Call Proceeding call state

U04 Call Delivered call state
U07 Call Received call state

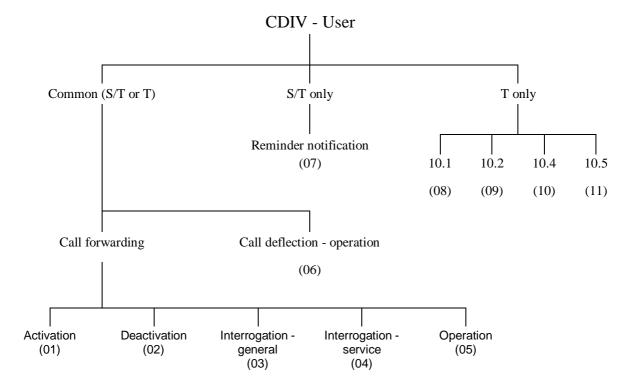
U09 Incoming Call Proceeding call state

U10 Active call state

U25 Overlap Receiving call state

4 Test Suite Structure (TSS)

4.1 TSS for call diversion excluding SCF

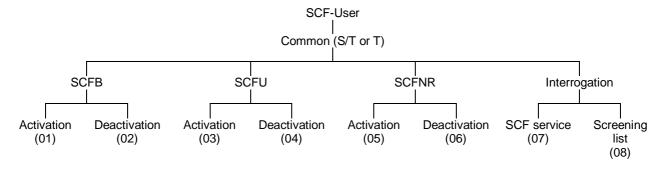


NOTE 1: Numbers in brackets represent group numbers and are used in TP identifiers.

NOTE 2: See EN 300 207-1 [1] for titles of referenced clauses (9.2.2 etc.).

Figure 1: Test suite structure for CFB, CFU, CFNR and CD

4.2 TSS for SCF



NOTE: Numbers in brackets represent group numbers and are used in TP identifiers.

Figure 2: Test suite structure for SCF

5 Test Purposes (TP)

5.1 Introduction

For each test requirement a TP is defined.

5.1.1 TP naming convention

TPs are numbered, starting at 001, within each group. Groups are organized according to the TSS. Additional references are added to identify the actual supplementary service and whether it applies to the network or the user (see table 1).

Table 1: TP identifier naming convention scheme

```
Identifier: <ss>_<iut><group>_[<service>_]<nnn>
                   supplementary service:
                                             "CDIV" or "SCF"
   \langle ss \rangle
                  type of IUT:
                                             U
   <iut>
                                                          User
                                             N
                                                          Network
                                             2 digit field representing group reference according to TSS
   <group> =
                   group
                   forwarding service field designating CFNR, CFB or CFU
   <service> =
                   sequential number
                                             (001-999)
   <nnn>
```

5.1.2 Source of TP definition

The TPs are based on EN 300 207-1 [1].

5.1.3 TP structure

A particular structure has been used and this is illustrated in table 2. This table should be read in conjunction with any TP, i.e. use a TP as an example to fully understand the table.

Table 2: Structure of a single TP

TP Part	Text	Example
Header	TP Identifier	see table 1
	Reference to the clause of the base specification containing	
	the conformance requirement.	clause 9.1.1
	Reference to selection criteria	see note 1
Stimulus	Ensure that the IUT in the	
	<basic call="" state=""></basic>	U00, U10 etc.
	and <supplementary service="" state=""></supplementary>	SCNFR Wait Deactivation state
	<trigger> see below for message structure</trigger>	receiving a XXXX message
	or <goal></goal>	to request a
Reaction	<action></action>	sends, saves, does, etc.
	<conditions></conditions>	using en-bloc sending,
	if the action is sending	
	see below for message structure	
	<next action="">, etc.</next>	
	and enters <supplementary service="" state=""></supplementary>	
	and/or and remains in the same call state(s)	
	or and enters call state <state></state>	
Message	<message type=""></message>	SETUP, FACILITY, CONNECT,
structure	message containing a	
	a) <info element=""></info>	Bearer capability, Facility,
	information element with	
	b) a <field name=""></field>	see note 2
	encoded as <i>or</i> including	
	<pre><coding field="" of="" the=""> and back to a or b,</coding></pre>	
Selection	Selection criteria reference	Call forwarding supported. PICS: R 1.3
NOTE 1: In	order to use the same structure as for test group selection, th	e selection criteria is indicated at the

NOTE 1: In order to use the same structure as for test group selection, the selection criteria is indicated at the bottom of the test purpose.

NOTE 2: Unless specified the messages are valid and contain at least the mandatory information elements and possibly optional information elements, the information elements are valid and contain at least the mandatory parameters and possibly optional parameters.

5.1.4 Test strategy

The TPs were generated as a result of an analysis of the base standard EN 300 207-1 [1] and the PICS specification EN 300 207-2 [2].

The TPs are only based on conformance requirements related to the externally observable behaviour of the IUT, and are limited to conceivable situations to which a real implementation is likely to be faced.

All the test purposes are mandatory unless they have a selection criteria. Optional test purposes (with selection criteria), are applicable according to the configuration options of the IUT. The configuration option shall be covered by a PICS item.

5.2 User TPs for call diversion

5.2.1 Common S/T or T

Selection: IUT supports served user requirements. PICS: R 4.1.

NOTE: This clause contains TPs for implementations which support coincident S and T reference point procedures and for implementations which support T reference point procedures. Thus this clause contains TPs which are generally independent of the reference point configuration. Note, however, that there are a number of exceptions, and in these cases the selection expression attached to the TP gives a clear indication of which reference point configuration is appropriate.

5.2.1.1 Call forwarding

Selection: Call forwarding supported. PICS: R 1.1.

<service> = CFB or CFNR or CFU

NOTE:

As a large amount of the protocol for CFB, CFNR and CFU is independent of which of the three services is supported, the TPs have mostly been written in a general way. This ensures consistent TPs and should help in the development of consistent test cases and in their maintenance. Each TP containing "<service>" will expand into three test cases - one for each of the three services.

5.2.1.1.1 Activation

CDIV_U01_<service>_001 clause 9.1.1.1

Ensure that the IUT in call state U00 in order to activate the call forwarding supplementary service <service>, sends a <service> ActivationDiversion invoke component in the Facility information element of a FACILITY message using the dummy call reference and enters the <service> Wait Activation state.

CDIV U01 <service> 002 clause 9.1.1.1

Ensure that the IUT in call state U00 in order to reactivate the call forwarding supplementary service <service>successfully activated,

sends a <service> ActivationDiversion invoke component in the Facility information element of a FACILITY message using the dummy call reference and enters the <service> Wait Activation state.

CDIV_U01_<service>_003 clause 9.1.1.1

Ensure that the IUT in call state U00 and in the <service> Wait Activation state, on receipt of a <service> ActivationDiversion return result component in the Facility information element of a FACILITY message using the dummy call reference.

enters the <service> Idle state.

CDIV_U01_<service>_004 clause 9.1.1.1

Ensure that the IUT in call state U00 and in the <service> Idle state, on receipt of a <service> ActivationStatusNotificationDiv invoke component in the Facility information element of a FACILITY message using the dummy call reference via broadcast data link,

accepts the provided information and does not respond and remains in the same states.

Selection: IUT supports basic access, point-to-multipoint configuration? PICS: R 7.2 [12].

CDIV_U01_<service>_005 clause 9.1.1.1

Ensure that the IUT in call state U00 and in the <service> Activation Request state, on receipt of a <service> ActivationStatusNotificationDiv invoke component in the Facility information element of a FACILITY message using the dummy call reference via broadcast data link,

accepts the provided information and does not respond and remains in the same states.

Selection: IUT supports basic access, point-to-multipoint configuration? PICS: R 7.2 [12].

CDIV_U01_<service>_006 clause 9.1.1.2

Ensure that the IUT in call state U00 and in the <service> Wait Activation state, on receipt of a <service> ActivationDiversion return error component containing the error value "notSubscribed" in the Facility information element of a FACILITY message using the dummy call reference,

enters the <service> Idle state.

CDIV_U01_<service>_007 clause 9.1.1.2

Ensure that the IUT in call state U00 and in the <service> Wait Activation state, on receipt of a <service> ActivationDiversion return error component containing the error value "notAvailable" in the Facility information element of a FACILITY message using the dummy call reference,

enters the <service> Idle state.

CDIV_U01_<service>_008 clause 9.1.1.2

Ensure that the IUT in call state U00 and in the <service> Wait Activation state, on receipt of a <service> ActivationDiversion return error component containing the error value "invalidServedUserNr" in the Facility information element of a FACILITY message using the dummy call reference,

enters the <service> Idle state.

CDIV_U01_<service>_009 clause 9.1.1.2

Ensure that the IUT in call state U00 and in the <service> Wait Activation state, on receipt of a <service> ActivationDiversion return error component containing the error value "supplementaryServiceInteractionNotAllowed" in the Facility information element of a FACILITY message using the dummy call reference,

enters the <service> Idle state.

Ensure that the IUT in call state U00 and in the <service> Wait Activation state, on receipt of a <service> ActivationDiversion return error component containing the error value "basicServiceNotProvided" in the Facility information element of a FACILITY message using the dummy call reference,

clause 9.1.1.2

enters the <service> Idle state.

CDIV U01 <service> 010

CDIV_U01_<service>_011 clause 9.1.1.2

Ensure that the IUT in call state U00 and in the <service> Wait Activation state, on receipt of a <service> ActivationDiversion return error component containing the error value "resourceUnavailable" in the Facility information element of a FACILITY message using the dummy call reference,

enters the <service> Idle state.

CDIV_U01_<service>_012 clause 9.1.1.2

Ensure that the IUT in call state U00 and in the <service> Wait Activation state, on receipt of a <service> ActivationDiversion return error component containing the error value "invalidDivertedToNr" in the Facility information element of a FACILITY message using the dummy call reference,

enters the <service> Idle state.

CDIV_U01_<service>_013 clause 9.1.1.2

Ensure that the IUT in call state U00 and in the <service> Wait Activation state, on receipt of a <service> ActivationDiversion return error component containing the error value "specialServiceNr" in the Facility information element of a FACILITY message using the dummy call reference,

enters the <service> Idle state.

CDIV_U01_<service>_014 clause 9.1.1.2

Ensure that the IUT in call state U00 and in the <service> Wait Activation state, on receipt of a <service> ActivationDiversion return error component containing the error value "diversionToServedUserNr" in the Facility information element of a FACILITY message using the dummy call reference,

enters the <service> Idle state.

CDIV_U01_<service>_015 clause 9.1.1.2

Ensure that the IUT in call state U00 while in the <service> Wait Activation state, on receipt of a FACILITY message using the dummy call reference with a Facility information element containing a reject component (resource-limitation), sends no message and enters the <service> Idle state.

CDIV U01 <service> 016 clause 9.1.1.2

Ensure that the IUT in call state U00 and in the <service> Wait Activation state, on expiry of timer T-ACTIVATE, enters the <service> Idle state.

CDIV_U01_<service>_017 clause 9.1.1.1

Ensure that the IUT in call state U10 in order to activate the call forwarding supplementary service <service>, sends a <service> ActivationDiversion invoke component in the Facility information element of a FACILITY message using the dummy call reference and enters the <service> Wait Activation state.

CDIV_U01_<service>_018 clause 9.1.1.1

Ensure that the IUT in call state U10 in order to reactivate the call forwarding supplementary service <service> successfully activated,

sends a <service> ActivationDiversion invoke component in the Facility information element of a FACILITY message using the dummy call reference and enters the <service> Wait Activation state.

CDIV_U01_<service>_019 clause 9.1.1.1

Ensure that the IUT in call state U10 and in the <service> Wait Activation state, on receipt of a <service> ActivationDiversion return result component in the Facility information element of a FACILITY message using the dummy call reference.

enters the <service> Idle state.

CDIV_U01_<service>_020 clause 9.1.1.1

Ensure that the IUT in call state U10 and in the <service> Idle state, on receipt of a <service> ActivationStatusNotificationDiv invoke component in the Facility information element of a FACILITY message using the dummy call reference via broadcast data link,

accepts the provided information and does not respond and remains in the same states.

Selection: IUT supports basic access, point-to-multipoint configuration? PICS: R 7.2 [12].

CDIV_U01_<service>_021 clause 9.1.1.1

Ensure that the IUT in call state U10 and in the <service> Activation Request state, on receipt of a <service> ActivationStatusNotificationDiv invoke component in the Facility information element of a FACILITY message using the dummy call reference via broadcast data link,

accepts the provided information and does not respond and remains in the same states.

Selection: IUT supports basic access, point-to-multipoint configuration? PICS: R 7.2 [12].

CDIV_U01_<service>_022 clause 9.1.1.2

Ensure that the IUT in call state U10 and in the <service> Wait Activation state, on receipt of a <service> ActivationDiversion return error component containing the error value "notSubscribed" in the Facility information element of a FACILITY message using the dummy call reference,

enters the <service> Idle state.

Ensure that the IUT in call state U10 and in the <service> Wait Activation state, on receipt of a <service> ActivationDiversion return error component containing the error value "notAvailable" in the Facility information element of a FACILITY message using the dummy call reference,

enters the <service> Idle state.

CDIV_U01_<service>_024 clause 9.1.1.2

Ensure that the IUT in call state U10 and in the <service> Wait Activation state, on receipt of a <service> ActivationDiversion return error component containing the error value "invalidServedUserNr" in the Facility information element of a FACILITY message using the dummy call reference,

enters the <service> Idle state.

CDIV_U01_<service>_025 clause 9.1.1.2

Ensure that the IUT in call state U10 and in the <service> Wait Activation state, on receipt of a <service> ActivationDiversion return error component containing the error value "supplementaryServiceInteractionNotAllowed" in the Facility information element of a FACILITY message using the dummy call reference,

enters the <service> Idle state.

CDIV_U01_<service>_026 clause 9.1.1.2

Ensure that the IUT in call state U10 and in the <service> Wait Activation state, on receipt of a <service> ActivationDiversion return error component containing the error value "basicServiceNotProvided" in the Facility information element of a FACILITY message using the dummy call reference,

enters the <service> Idle state.

CDIV_U01_<service>_027 clause 9.1.1.2

Ensure that the IUT in call state U10 and in the <service> Wait Activation state, on receipt of a <service> ActivationDiversion return error component containing the error value "resourceUnavailable" in the Facility information element of a FACILITY message using the dummy call reference,

enters the <service> Idle state.

CDIV_U01_<service>_028 clause 9.1.1.2

Ensure that the IUT in call state U10 and in the <service> Wait Activation state, on receipt of a <service> ActivationDiversion return error component containing the error value "invalidDivertedToNr" in the Facility information element of a FACILITY message using the dummy call reference,

enters the <service> Idle state.

CDIV_U01_<service>_029 clause 9.1.1.2

Ensure that the IUT in call state U10 and in the <service> Wait Activation state, on receipt of a <service> ActivationDiversion return error component containing the error value "specialServiceNr" in the Facility information element of a FACILITY message using the dummy call reference,

enters the <service> Idle state.

CDIV_U01_<service>_030 clause 9.1.1.2

Ensure that the IUT in call state U10 and in the <service> Wait Activation state, on receipt of a <service> ActivationDiversion return error component containing the error value "diversionToServedUserNr" in the Facility information element of a FACILITY message using the dummy call reference,

enters the <service> Idle state.

CDIV U01 <service> 031 clause 9.1.1.2

Ensure that the IUT in call state U10 while in the <service> Wait Activation state on receipt of a FACILITY message using the dummy call reference with a Facility information element containing a reject component (resource-limitation), sends no message and enters the <service> Idle state.

CDIV_U01_<service>_032 clause 9.1.1.2

Ensure that the IUT in call state U10 and in the <service> Wait Activation state, on expiry of timer T-ACTIVATE, enters the <service> Idle state.

Ensure that the IUT in call state U00 in order to activate the call forwarding supplementary service <service> for the whole access.

sends a <service> ActivationDiversion invoke component with the servedUserNr parameter encoded as "allNumbers" in the Facility information element of a FACILITY message using the dummy call reference and enters the <service> Wait Activation state.

Ensure that the IUT in call state U00 in order to activate the call forwarding supplementary service <service> for the a DDI range,

sends a <service> ActivationDiversion invoke component with the servedUserNr parameter encoded as "individualNumber" and containing a DDI range identifier in the Facility information element of a FACILITY message using the dummy call reference and enters the <service> Wait Activation state.

Selection: IUT is a private network interworking at the T reference point PICS: R 3.2.

Selection: IUT supports <service> on DDI ranges PICS: R 1.4.n.

5.2.1.1.2 Deactivation

CDIV_U02_<service>_001 clause 9.1.2.1

Ensure that the IUT in call state U00 in order to deactivate the call forwarding supplementary service, sends a <service> DeactivationDiversion invoke component in the Facility information element of a FACILITY message using the dummy call reference and enters the <service> Wait Deactivation state.

CDIV U02 <service> 002 clause 9.1.2.1

Ensure that the IUT in call state U00 and in the <service> Wait Deactivation state, on receipt of a <service> DeactivationDiversion return result component in the Facility information element of a FACILITY message using the dummy call reference.

enters the <service> Idle state.

CDIV_U02_<service>_003 clause 9.1.2.1

using the dummy call reference via broadcast data link,

Ensure that the IUT in call state U00 and in the <service> Idle state, on receipt of a <service> DeactivationStatusNotificationDiv invoke component in the Facility information element of a FACILITY message

accepts the provided information and does not respond and remains in the same states.

Selection: IUT supports basic access, point-to-multipoint configuration? PICS: R 7.2 [12].

CDIV_U02_<service>_004 clause 9.1.2.1

Ensure that the IUT in call state U00 and in the <service> Wait Deactivation state, on receipt of a <service> DeactivationStatusNotificationDiv invoke component in the Facility information element of a FACILITY message using the dummy call reference via broadcast data link,

accepts the provided information and does not respond and remains in the same states.

Selection: IUT supports basic access, point-to-multipoint configuration? PICS: R 7.2 [12].

CDIV U02 <service> 005 clause 9.1.2.2

Ensure that the IUT in call state U00 and in the <service> Wait Deactivation state, on receipt of a <service> DeactivationDiversion return error component containing the error value "notAvailable" in the Facility information element of a FACILITY message using the dummy call reference,

enters the <service> Idle state.

CDIV U02 <service> 006 clause 9.1.2.2

Ensure that the IUT in call state U00 and in the <service> Wait Deactivation state, on receipt of a <service> DeactivationDiversion return error component containing the error value "notSubscribed" in the Facility information element of a FACILITY message using the dummy call reference,

enters the <service> Idle state.

CDIV_U02_<service>_007 clause 9.1.2.2

Ensure that the IUT in call state U00 and in the <service> Wait Deactivation state, on receipt of a <service> DeactivationDiversion return error component containing the error value "invalidServedUserNr" in the Facility information element of a FACILITY message using the dummy call reference,

enters the <service> Idle state.

CDIV_U02_<service>_008 clause 9.1.2.2

Ensure that the IUT in call state U00 and in the <service> Wait Deactivation state, on receipt of a <service> DeactivationDiversion return error component containing the error value "notActivated" in the Facility information element of a FACILITY message using the dummy call reference,

enters the <service> Idle state.

CDIV_U02_<service>_009 clause 9.1.2.2

Ensure that the IUT in call state U00 while in the <service> Wait Deactivation state on receipt of a FACILITY message using the dummy call reference with a Facility information element containing a reject component (unrecognized operation),

sends no message and enters the <service> Idle state.

CDIV_U02_<service>_010 clause 9.1.2.2

Ensure that the IUT in call state U00 and in the <service> Wait Deactivation state, on expiry of timer T-DEACTIVATE.

enters the <service> Idle state.

CDIV_U02_<service>_011 clause 9.1.2.1

Ensure that the IUT in call state U10 in order to deactivate the call forwarding supplementary service, sends a <service> DeactivationDiversion invoke component in the Facility information element of a FACILITY message using the dummy call reference and enters the <service> Wait Deactivation state.

CDIV_U02_<service>_012 clause 9.1.2.1

Ensure that the IUT in call state U10 and in the <service> Wait Deactivation state, on receipt of a <service> DeactivationDiversion return result component in the Facility information element of a FACILITY message using the dummy call reference,

enters the <service> Idle state.

CDIV_U02_<service>_013 clause 9.1.2.1

Ensure that the IUT in call state U10 and in the <service> Idle state, on receipt of a <service> DeactivationStatusNotificationDiv invoke component in the Facility information element of a FACILITY message using the dummy call reference via broadcast data link,

accepts the provided information and does not respond and remains in the same states.

Selection: IUT supports basic access, point-to-multipoint configuration? PICS: R 7.2 [12].

CDIV_U02_<service>_014 clause 9.1.2.1

Ensure that the IUT in call state U10 and in the <service> Wait Deactivation state, on receipt of a <service> DeactivationStatusNotificationDiv invoke component in the Facility information element of a FACILITY message using the dummy call reference via broadcast data link,

accepts the provided information and does not respond and remains in the same states.

Selection: IUT supports basic access, point-to-multipoint configuration? PICS: R 7.2 [12].

CDIV U02 <service> 015 clause 9.1.2.2

Ensure that the IUT in call state U10 and in the <service> Wait Deactivation state, on receipt of a <service> DeactivationDiversion return error component containing the error value "notAvailable" in the Facility information element of a FACILITY message using the dummy call reference,

enters the <service> Idle state.

CDIV U02 <service> 016 clause 9.1.2.2

Ensure that the IUT in call state U10 and in the <service> Wait Deactivation state, on receipt of a <service> DeactivationDiversion return error component containing the error value "notSubscribed" in the Facility information element of a FACILITY message using the dummy call reference,

enters the <service> Idle state.

CDIV_U02_<service>_017 clause 9.1.2.2

Ensure that the IUT in call state U10 and in the <service> Wait Deactivation state, on receipt of a <service> DeactivationDiversion return error component containing the error value "invalidServedUserNr" in the Facility information element of a FACILITY message using the dummy call reference,

enters the <service> Idle state.

CDIV_U02_<service>_018 clause 9.1.2.2

Ensure that the IUT in call state U10 and in the <service> Wait Deactivation state, on receipt of a <service> DeactivationDiversion return error component containing the error value "notActivated" in the Facility information element of a FACILITY message using the dummy call reference,

enters the <service> Idle state.

CDIV_U02_<service>_019 clause 9.1.2.2

Ensure that the IUT in call state U10 while in the <service> Wait Deactivation state on receipt of a FACILITY message using the dummy call reference with a Facility information element containing a reject component (unrecognized-operation),

sends no message and enters the <service> Idle state.

CDIV_U02_<service>_020 clause 9.1.2.2

Ensure that the IUT in call state U10 and in the <service> Wait Deactivation state, on expiry of timer T-DEACTIVATE.

enters the <service> Idle state.

Ensure that the IUT in call state U00 in order to deactivate the call forwarding supplementary service for the whole access.

sends a <service> DeactivationDiversion invoke component with the servedUserNr parameter encoded as "allNumbers" in the Facility information element of a FACILITY message using the dummy call reference and enters the <service> Wait Deactivation state.

Ensure that the IUT in call state U00 in order to deactivate the call forwarding supplementary service for a DDI range, sends a <service> DeactivationDiversion invoke component with the servedUserNr parameter encoded as "individualNumber" and containing a DDI range identifier in the Facility information element of a FACILITY message using the dummy call reference and enters the <service> Wait Deactivation state.

Selection: IUT is a private network interworking at the T reference point PICS: R 3.2.

Selection: IUT supports <service> on DDI ranges PICS: R 1.4.n.

5.2.1.1.3 Interrogation - general

CDIV_U03_001 clause 9.1.3.1

Ensure that the IUT in call state U00 in order to obtain the numbers at an interface for which call forwarding has been activated.

sends an InterrogateServedUserNumbers invoke component in the Facility information element of a FACILITY message using the dummy call reference and enters the Wait Number Interrogation state.

CDIV U03 002 clause 9.1.3.1

Ensure that the IUT in call state U00 and in the Wait Number Interrogation state, on receipt of an InterrogateServedUserNumbers return result component in the Facility information element of a FACILITY message using the dummy call reference,

accepts the provided information and enters the Idle state.

CDIV U03 003 clause 9.1.3.2

Ensure that the IUT in call state U00 and in the Wait Number Interrogation state, on receipt of an InterrogateServedUserNumbers return error component containing the error value "notAvailable" in the Facility information element of a FACILITY message using the dummy call reference,

accepts the provided information and enters the Idle state.

CDIV_U03_004 clause 9.1.3.2

Ensure that the IUT in call state U00 and in the Wait Number Interrogation state, on receipt of an InterrogateServedUserNumbers return error component containing the error value "notSubscribed" in the Facility information element of a FACILITY message using the dummy call reference,

accepts the provided information and enters the Idle state.

CDIV_U03_005 clause 9.1.3.2

Ensure that the IUT in call state U00 and in the Wait Number Interrogation state, on receipt of a FACILITY message using the dummy call reference with a Facility information element containing a reject component (unrecognized-operation),

sends no message and enters the Idle state.

CDIV U03 006 clause 9.1.3.2

Ensure that the IUT in call state U00 and in the Wait Number Interrogation state, on expiry of timer T-INTERROGATE,

enters the Idle state.

CDIV U03 007 clause 9.1.3.1

Ensure that the IUT in call state U10 in order to obtain the numbers at an interface for which call forwarding has been activated,

sends an InterrogateServedUserNumbers invoke component in the Facility information element of a FACILITY message using the dummy call reference and enters the Wait Number Interrogation state.

CDIV_U03_008 clause 9.1.3.1

Ensure that the IUT in call state U10 and in the Wait Number Interrogation state, on receipt of an InterrogateServedUserNumbers return result component in the Facility information element of a FACILITY message using the dummy call reference,

accepts the provided information and enters the Idle state.

CDIV U03 009 clause 9.1.3.2

Ensure that the IUT in call state U10 and in the Wait Number Interrogation state, on receipt of an InterrogateServedUserNumbers return error component containing the error value "notAvailable" in the Facility information element of a FACILITY message using the dummy call reference,

accepts the provided information and enters the Idle state.

CDIV U03 010 clause 9.1.3.2

Ensure that the IUT in call state U10 and in the Wait Number Interrogation state, on receipt of an InterrogateServedUserNumbers return error component containing the error value "notSubscribed" in the Facility information element of a FACILITY message using the dummy call reference,

accepts the provided information and enters the Idle state.

CDIV_U03_011 clause 9.1.3.2

Ensure that the IUT in call state U10 and in the Wait Number Interrogation state, on receipt of a reject component in the Facility information element of a FACILITY message using the dummy call reference,

sends no message and enters the Idle state.

CDIV U03 012 clause 9.1.3.2

Ensure that the IUT in call state U10 and in the Wait Number Interrogation state, on expiry of timer T-INTERROGATE.

enters the Idle state.

5.2.1.1.4 Interrogation - service

CDIV U04 <service> 001 clause 9.1.4.1

Ensure that the IUT in call state U00 in order to obtain the details of the instance(s) of a call forwarding supplementary service < service>.

sends a <service> InterrogationDiversion invoke component in the Facility information element of a FACILITY message using the dummy call reference and enters the <service> Wait Interrogation state.

CDIV U04 <service> 002 clause 9.1.4.1

Ensure that the IUT in call state U00 and in the <service> Wait Interrogation state, on receipt of a <service> InterrogationDiversion return result component in the Facility information element of a FACILITY message using the dummy call reference,

accepts the provided information and enters the Idle state.

CDIV_U04_<service>_003 clause 9.1.4.2

Ensure that the IUT in call state U00 and in the <service> Wait Interrogation state, on receipt of a <service> InterrogationDiversion return error component containing the error value "notAvailable" in the Facility information element of a FACILITY message using the dummy call reference,

accepts the provided information and enters the Idle state.

CDIV U04 <service> 004 clause 9.1.4.2

Ensure that the IUT in call state U00 and in the <service> Wait Interrogation state, on receipt of a <service> InterrogationDiversion return error component containing the error value "notSubscribed" in the Facility information element of a FACILITY message using the dummy call reference,

accepts the provided information and enters the Idle state.

CDIV_U04_<service>_005 clause 9.1.4.2

Ensure that the IUT in call state U00 and in the <service> Wait Interrogation state, on receipt of a <service> InterrogationDiversion return error component containing the error value "invalidServedUserNr" in the Facility information element of a FACILITY message using the dummy call reference,

accepts the provided information and enters the Idle state.

CDIV_U04_<service>_006 clause 9.1.4.2

Ensure that the IUT in call state U00 and in the <service> Wait Interrogation state, on receipt of a reject component in the Facility information element of a FACILITY message using the dummy call reference,

sends no message and enters the Idle state.

CDIV U04 <service> 007 clause 9.1.4.2

Ensure that the IUT in call state U00 and in the <service> Wait Interrogation state, on expiry of timer T-INTERROGATE,

enters the Idle state.

CDIV_U04_<service>_008 clause 9.1.4.1

Ensure that the IUT in call state U10 in order to obtain the details of the instance(s) of a call forwarding supplementary service <service>,

sends a <service> InterrogationDiversion invoke component in the Facility information element of a FACILITY message using the dummy call reference and enters the <service> Wait Interrogation state.

CDIV_U04_<service>_009 clause 9.1.4.1

Ensure that the IUT in call state U10 and in the <service> Wait Interrogation state, on receipt of a <service> InterrogationDiversion return result component in the Facility information element of a FACILITY message using the dummy call reference,

accepts the provided information and enters the Idle state.

CDIV U04 <service> 010 clause 9.1.4.2

Ensure that the IUT in call state U10 and in the <service> Wait Interrogation state, on receipt of a <service> InterrogationDiversion return error component containing the error value "notAvailable" in the Facility information element of a FACILITY message using the dummy call reference,

accepts the provided information and enters the Idle state.

CDIV_U04_<service>_011 clause 9.1.4.2

Ensure that the IUT in call state U10 and in the <service> Wait Interrogation state, on receipt of a <service> InterrogationDiversion return error component containing the error value "notSubscribed" in the Facility information element of a FACILITY message using the dummy call reference,

accepts the provided information and enters the Idle state.

CDIV U04 <service> 012 clause 9.1.4.2

Ensure that the IUT in call state U10 and in the <service> Wait Interrogation state, on receipt of a <service> Interrogation Diversion return error component containing the error value "invalid Served User Nr" in the Facility information element of a FACILITY message using the dummy call reference,

accepts the provided information and enters the Idle state.

CDIV_U04_<service>_013 clause 9.1.4.2

Ensure that the IUT in call state U10 and in the <service> Wait Interrogation state, on receipt of a reject component in the Facility information element of a FACILITY message using the dummy call reference,

sends no message and enters the Idle state.

CDIV_U04_<service>_014 clause 9.1.4.2

Ensure that the IUT in call state U10 and in the <service> Wait Interrogation state, on expiry of timer T-INTERROGATE,

enters the Idle state.

5.2.1.1.5 Operation

<service> = CFB or CFU

CDIV U05 <service> 001 clauses 9.2.4.1.1, 9.2.4.2.1 and 9.2.4.3.1

Ensure that the IUT in call state U00 and in the <service> Idle state, on receipt of a valid <service> DiversionInformation invoke component in the Facility information element of a FACILITY message using the dummy call reference via broadcast data link,

accepts the provided information and does not respond.

Selection: support broadcast (bearer independent) connectionless transport mechanism? PICS: MCu 2.7 in EN 300 196-2 [13].

CDIV U05 <service> 002 clauses 9.2.4.1.1, 9.2.4.2.1 and 9.2.4.3.1

Ensure that the IUT in call state U00 and in the <service> Idle state, on receipt of a valid <service>

DiversionInformation invoke component in the Facility information element of a FACILITY message using the dummy call reference via point-to-point data link,

accepts the provided information and does not respond.

support point-to-point (bearer independent) connectionless transport mechanism? PICS: MCu 2.6 in **Selection:** EN 300 196-2 [13].

CDIV U05 <service> 003 clauses 9.2.4.1.1, 9.2.4.2.1 and 9.2.4.3.1

Ensure that the IUT in call state U10 and in the <service> Idle state, on receipt of a valid <service>

DiversionInformation invoke component in the Facility information element of a FACILITY message using the dummy call reference via broadcast data link,

accepts the provided information and does not respond.

Selection: support broadcast (bearer independent) connectionless transport mechanism? PICS: MCu 2.7 in EN 300 196-2 [13].

CDIV U05 <service> 004 clauses 9.2.4.1.1, 9.2.4.2.1 and 9.2.4.3.1

Ensure that the IUT in call state U10 and in the <service> Idle state, on receipt of a valid <service>

DiversionInformation invoke component in the Facility information element of a FACILITY message using the dummy call reference via point-to-point data link,

accepts the provided information and does not respond.

Selection: support point-to-point (bearer independent) connectionless transport mechanism? PICS: MCu 2.6 in

EN 300 196-2 [13].

CDIV U05 CFNR 001 clause 9.2.4.4.1

Ensure that the IUT in call state U07 and in the CFNR Idle state, on receipt of a valid CFNR DiversionInformation invoke component in the Facility information element of a FACILITY message using the dummy call reference via broadcast data link,

accepts the provided information and does not respond.

Selection: support broadcast (bearer independent) connectionless transport mechanism? PICS: MCu 2.7 in

EN 300 196-2 [13].

Selection: IUT supports U07. PICS: MTu 1 in EN 300 403-3 [12].

Ensure that the IUT in call state U07 and in the CFNR Idle state, on receipt of a valid CFNR DiversionInformation invoke component in the Facility information element of a FACILITY message using the dummy call reference via point-to-point data link,

accepts the provided information and does not respond.

Selection: support point-to-point (bearer independent) connectionless transport mechanism? PICS: MCu 2.6 in

EN 300 196-2 [13].

Selection: IUT supports U07. PICS: MTu 1 in EN 300 403-3 [12].

5.2.1.2 Call deflection - operation

Selection: Call deflection supported. PICS: R 1.2.

CDIV_U06_001 clause 9.2.4.5.1

Ensure that the IUT in call state U07 in order to invoke the call deflection supplementary service,

sends a CallDeflection invoke component in the Facility information element of a FACILITY message and enters the Deflecting state.

Selection: IUT supports basic access, point-to-multipoint configuration? PICS: R 7.2 [12].

Selection: IUT supports U07. PICS: MTu 1 in EN 300 403-3 [12].

CDIV_U06_002 clause 9.2.4.5.1

Ensure that the IUT in call state U09 in order to invoke the call deflection supplementary service,

sends a CallDeflection invoke component in the Facility information element of a FACILITY message and enters the Deflecting state.

Selection: IUT supports U09. PICS: MTu 2 in EN 300 403-3 [12].

CDIV_U06_003 clause 9.2.4.5.1

Ensure that the IUT in call state U25 in order to invoke the call deflection supplementary service,

sends a CallDeflection invoke component in the Facility information element of a FACILITY message and enters the Deflecting state.

Selection: IUT supports U25. PICS: MCu 2.2 in EN 300 403-3 [12].

CDIV_U06_004 clause 9.2.4.5.1

Ensure that the IUT in call state U07 and Deflecting state, on receipt of a CallDeflection return result component in the Facility information element of a FACILITY message,

accepts the provided information and enters the Call Deflection Idle state.

Selection: IUT supports U07. PICS: MTu 1 in EN 300 403-3 [12].

CDIV_U06_005 clause 9.2.4.5.1

Ensure that the IUT in call state U07 and Deflecting state, on receipt of a CallDeflection return result component in the Facility information element of a DISCONNECT message,

accepts the provided information and enters the Call Deflection Idle state.

Selection: IUT supports U07. PICS: MTu 1 in EN 300 403-3 [12].

CDIV U06 006 clause 9.2.4.5.1

Ensure that the IUT in call state U09 and Deflecting state, on receipt of a CallDeflection return result component in the Facility information element of a FACILITY message,

accepts the provided information and enters the Call Deflection Idle state.

Selection: IUT supports U09. PICS: MTu 2 in EN 300 403-3 [12].

CDIV U06 007 clause 9.2.4.5.1

Ensure that the IUT in call state U09 and Deflecting state, on receipt of a CallDeflection return result component in the Facility information element of a DISCONNECT message,

accepts the provided information and enters the Call Deflection Idle state.

Selection: IUT supports U09. PICS: MTu 2 in EN 300 403-3 [12].

CDIV U06 008 clause 9.2.4.5.1

Ensure that the IUT in call state U25 and Deflecting state, on receipt of a CallDeflection return result component in the Facility information element of a FACILITY message,

accepts the provided information and enters the Call Deflection Idle state.

Selection: IUT supports U25. PICS: MCu 2.2 in EN 300 403-3 [12].

CDIV U06 009 clause 9.2.4.5.1

Ensure that the IUT in call state U25 and Deflecting state, on receipt of a CallDeflection return result component in the Facility information element of a DISCONNECT message,

accepts the provided information and enters the Call Deflection Idle state.

Selection: IUT supports U25. PICS: MCu 2.2 in EN 300 403-3 [12].

NOTE: In the following nine TPs a series of Call Deflection return errors are sent to the IUT. These nine errors

can be sent in any of three states. Rather than repeat every error for every state, the errors have been

distributed among the states.

CDIV U06 010 clause 9.2.4.5.2

Ensure that the IUT in call state U07 and Deflecting state, on receipt of a CallDeflection return error component, indicating "notSubscribed", in the Facility information element of a FACILITY message,

accepts the provided information and enters the Call Deflection Idle state.

Selection: IUT supports U07. PICS: MTu 1 in EN 300 403-3 [12].

CDIV U06 011 clause 9.2.4.5.2

Ensure that the IUT in call state U09 and Deflecting state, on receipt of a CallDeflection return error component, indicating "notAvailable", in the Facility information element of a FACILITY message,

accepts the provided information and enters the Call Deflection Idle state.

Selection: IUT supports U09. PICS: MTu 2 in EN 300 403-3 [12].

CDIV U06 012 clause 9.2.4.5.2

Ensure that the IUT in call state U25 and Deflecting state, on receipt of a CallDeflection return error component, indicating "InvalidDivertedToNr", in the Facility information element of a FACILITY message,

accepts the provided information and enters the Call Deflection Idle state.

Selection: IUT supports U25. PICS: MCu 2.2 in EN 300 403-3 [12].

CDIV U06 013 clause 9.2.4.5.2

Ensure that the IUT in call state U07 and Deflecting state, on receipt of a CallDeflection return error component, indicating "SpecialServiceNr", in the Facility information element of a FACILITY message,

accepts the provided information and enters the Call Deflection Idle state.

Selection: IUT supports U07. PICS: MTu 1 in EN 300 403-3 [12].

CDIV U06 014 clause 9.2.4.5.2

Ensure that the IUT in call state U09 and Deflecting state, on receipt of a CallDeflection return error component, indicating "DiversionToServedUserNr", in the Facility information element of a FACILITY message,

accepts the provided information and enters the Call Deflection Idle state.

Selection: IUT supports U09. PICS: MTu 2 in EN 300 403-3 [12].

CDIV U06 015 clause 9.2.4.5.2

Ensure that the IUT in call state U25 and Deflecting state, on receipt of a CallDeflection return error component, indicating "IncomingCallAccepted", in the Facility information element of a FACILITY message, accepts the provided information and enters the Call Deflection Idle state.

Selection: IUT supports U25. PICS: MCu 2.2 in EN 300 403-3 [12].

CDIV U06 016 clause 9.2.4.5.2

Ensure that the IUT in call state U07 and Deflecting state, on receipt of a CallDeflection return error component, indicating "NumberOfDiversionsExceeded", in the Facility information element of a FACILITY message, accepts the provided information and enters the Call Deflection Idle state.

Selection: IUT supports U07. PICS: MTu 1 in EN 300 403-3 [12].

CDIV U06 017 clause 9.2.4.5.2

Ensure that the IUT in call state U09 and Deflecting state, on receipt of a CallDeflection return error component, indicating "supplementaryServiceInteractionNotAllowed", in the Facility information element of a FACILITY message, accepts the provided information and enters the Call Deflection Idle state.

Selection: IUT supports U09. PICS: MTu 2 in EN 300 403-3 [12].

CDIV U06 018 clause 9.2.4.5.2

Ensure that the IUT in call state U25 and Deflecting state, on receipt of a CallDeflection return error component, indicating "RequestAlreadyAccepted", in the Facility information element of a FACILITY message, accepts the provided information and enters the Call Deflection Idle state.

Selection: IUT supports U25. PICS: MCu 2.2 in EN 300 403-3 [12].

5.2.2 S/T only

Selection: IUT supports coincident S and T reference point procedures. PICS: R 3.1.

5.2.2.1 Reminder notification

CDIV_U07_001 clause 9.3.1

Ensure that the IUT in call state U01, on receipt of a SETUP ACKNOWLEDGE message with a Notification indicator information element containing a notification description value of "diversion activated", accepts the provided information and enters call state U02.

CDIV U07 002 clause 9.3.1

Ensure that the IUT in call state U01, on receipt of a CALL PROCEEDING message with a Notification indicator information element containing a notification description value of "diversion activated",

accepts the provided information and enters call state U03.

5.2.3 T only

Selection: IUT supports T reference point procedures. PICS: R 3.2.

5.2.3.1 EN 300 207-1, clause 10.1

Selection: IUT supports procedures where a call is diverted within or beyond the private ISDN. PICS: MC 6.

CDIV_U08_001 clause 10.1.1

Ensure that the IUT in call state U00, on receipt of a SETUP message and if the call is diverted within or beyond the private ISDN,

continues normal call handling and sends a DivertingLegInformation1 invoke component in the Facility information element of either a FACILITY, PROGRESS or ALERTING message.

CDIV U08 002 clause 10.1.1

Ensure that the IUT in call state U00, on receipt of a SETUP message and if the call is diverted within or beyond the private ISDN,

continues normal call handling and sends a DivertingLegInformation3 invoke component in the Facility information element of either a FACILITY, PROGRESS or ALERTING message.

CDIV U08 003 clause 10.1.2

Ensure that the IUT on receipt of a FACILITY message with a Facility information element containing a reject component (resource-limitation) in response to a DivertingLegInformation1 component,

accepts this information and continues with call establishment.

CDIV_U08_004 clause 10.1.2

Ensure that the IUT on receipt of a FACILITY message with a Facility information element containing a reject component (resource-limitation) in response to a DivertingLegInformation3 component,

accepts this information and continues with call establishment.

5.2.3.2 EN 300 207-1, clause 10.2

Selection: IUT supports procedures where a diverted call is presented to the private network. PICS: MC 7.

CDIV U09 001 clause 10.2.1

Ensure that the IUT in call state U00, on receipt of a SETUP message containing a DiversionLegInformation2 invoke component in the Facility information element,

continues normal call handling and sends a DivertingLegInformation3 invoke component that indicates in the presentationAllowedIndicator parameter if presentation of the diverted-to user's ISDN number to the calling user is allowed in the Facility information element of either a FACILITY, ALERTING or CONNECT message.

CDIV U09 002 clause 10.2.2

Ensure that the IUT on receipt of a FACILITY message with a Facility information element containing a reject component (resource-limitation) in response to a DivertingLegInformation3 component,

accepts this information and continues with call establishment.

5.2.3.3 EN 300 207-1, clause 10.4

Selection: IUT supports requirements where a diverted call is presented by the private ISDN. PICS: MC 8.

CDIV U10 001 clause 10.4.1

Ensure that the IUT in call state U00 in order to present a diverted call to the public ISDN,

sends a SETUP message containing a Facility information element including a DivertingLegInformation2 invoke component giving information about the call diversion(s) in the diversionCounter, the diversionReason, the divertingNr and if more than one diversion occurred the originalCalledNr parameter and enters call state U01 and the Private Network Diverting state.

CDIV_U10_002 clause 10.4.1

Ensure that the IUT in call state U01 and the Private Network Diverting state, on receipt of a DivertingLegInformation3 invoke component in the Facility information element of a FACILITY message,

does not respond to this invoke component and remains in call state U01 and enters the Idle state.

CDIV_U10_003 clause 10.4.1

Ensure that the IUT in call state U03 and the Private Network Diverting state, on receipt of a DivertingLegInformation3 invoke component in the Facility information element of a FACILITY message,

does not respond to this invoke component and remains in call state U03 and enters the Idle state.

CDIV_U10_004 clause 10.4.1

Ensure that the IUT in call state U04 and the Private Network Diverting state, on receipt of a DivertingLegInformation3 invoke component in the Facility information element of a FACILITY message,

does not respond to this invoke component and remains in call state U04 and enters the Idle state.

CDIV U10 005 clause 10.4.1

Ensure that the IUT in call state U03 and the Private Network Diverting state, on receipt of a DivertingLegInformation3 invoke component in the Facility information element of a ALERTING message,

does not respond to this invoke component and enters call state U04 and enters the Idle state.

CDIV U10 006 clause 10.4.1

Ensure that the IUT in call state U03 and the Private Network Diverting state, on receipt of a DivertingLegInformation3 invoke component in the Facility information element of a CONNECT message,

25

does not respond to this invoke component and enters call state U10 and enters the Idle state.

CDIV_U10_007 clause 10.4.1

Ensure that the IUT in call state U04 and the Private Network Diverting state, on receipt of a DivertingLegInformation3 invoke component in the Facility information element of a CONNECT message,

does not respond to this invoke component and enters call state U10 and enters the Idle state.

CDIV_U10_08 clause 10.4.2

Ensure that the IUT in call state U01 and the Private Network Diverting state, on receipt of a FACILITY message with a Facility information element containing a reject component (resource-limitation) corresponding to a previously sent invoke component,

accepts this information and continues with call establishment.

5.2.3.4 EN 300 207-1, clause 10.5

Selection: IUT supports procedures for diversion by partial rerouteing: PICS: MC 9.

CDIV U11 001 clause 10.5.1

Ensure that the IUT on receipt of a SETUP message, to request diversion by partial rerouteing, sends a FACILITY message containing in the Facility information element a valid CallRerouteing invoke component in call state U07, U09 or U25 and enters the Wait Route state.

CDIV U11 002 clause 10.5.1

Ensure that the IUT in the Wait Route state on receipt of a FACILITY message containing in the Facility information element a valid CallRerouteing return result component,

accepts the information and enters the Idle state.

CDIV U11 003 clause 10.5.1

Ensure that the IUT in the Wait Route state on receipt of a DISCONNECT message containing in the Facility information element a valid CallRerouteing return result component and a Cause information element with cause #31, accepts the information, responds with a RELEASE message and enters the Idle state and call state U19.

CDIV U11 004 clause 10.5.2

Ensure that the IUT in the Wait Route state on receipt of a FACILITY message containing in the Facility information element a valid CallRerouteing return error component, indicating "notSubscribed",

accepts the information and enters the Idle state.

CDIV_U11_005 clause 10.5.2

Ensure that the IUT in the Wait Route state on receipt of a FACILITY message containing in the Facility information element a valid CallRerouteing return error component, indicating "notAvailable",

accepts the information and enters the Idle state.

CDIV U11 006 clause 10.5.2

Ensure that the IUT in the Wait Route state on receipt of a FACILITY message containing in the Facility information element a valid CallRerouteing return error component, indicating "supplementaryServiceInteractionNotAllowed", accepts the information and enters the Idle state.

CDIV U11 007 clause 10.5.2

Ensure that the IUT in the Wait Route state on receipt of a FACILITY message containing in the Facility information element a valid CallRerouteing return error component, indicating "resourceUnavailable",

accepts the information and enters the Idle state.

CDIV_U11_008 clause 10.5.2

Ensure that the IUT in the Wait Route state on receipt of a FACILITY message containing in the Facility information element a valid CallRerouteing return error component, indicating "InvalidDivertedToNr",

accepts the information and enters the Idle state.

CDIV_U11_009 clause 10.5.2

Ensure that the IUT in the Wait Route state on receipt of a FACILITY message containing in the Facility information element a valid CallRerouteing return error component, indicating "SpecialServiceNr",

accepts the information and enters the Idle state.

CDIV U11 010 clause 10.5.2

Ensure that the IUT in the Wait Route state on receipt of a FACILITY message containing in the Facility information element a valid CallRerouteing return error component, indicating "DiversionToServedUserNr",

accepts the information and enters the Idle state.

CDIV_U11_011 clause 10.5.2

Ensure that the IUT in the Wait Route state on receipt of a FACILITY message containing in the Facility information element a valid CallRerouteing return error component, indicating "NumberOfDiversionsExceeded", accepts the information and enters the Idle state.

CDIV_U11_012 clause 10.5.2

Ensure that the IUT in the Wait Route state on receipt of a FACILITY message containing in the Facility information element a reject component (resource-limitation),

accepts the information and enters the Idle state.

5.3 User TPs for SCF

All PICS items referred to in this clause are as specified in EN 300 207-2 [2] unless indicated otherwise by another numbered reference.

Unless specified the FACILITY messages are transmitted using the point to point connectionless bearer independent transport mechanism (dummy call reference, DL-DATA-REQUEST) as specified in clause 8.3.2.2 of EN 300 196-1 [6]. Where the broadcast connectionless bearer independent transport mechanism applies (dummy call reference, DL-UNIT DATA-REQUEST), the indication of the corresponding clause of EN 300 196-1 [6] is given (i.e. clause 8.3.2.4 of EN 300 196-1 [6])

Selection: IUT supports SCF supplementary services. PICS: R 1.3.

5.3.1 Common S/T or T

Selection: IUT supports served user requirements. PICS: R 4.1.

NOTE: The signalling procedures use mainly the bearer-independent connectionless transport mechanism with

the dummy call reference. To augment the readability of the test purposes, basic call states are only

mentioned where significant.

5.3.1.1 SCFB supplementary service

Selection: SCFB supported. PICS: R 1.3.1.

5.3.1.1.1 Activation

SCF U01 001 clause 9.1.1.3

Ensure that the IUT in the SCF Idle state, to activate the SCFB supplementary service,

sends a FACILITY message containing a Facility information element with an ActivationSCF invoke component including the sCFProcedure parameter set to "scfb" and enters the Wait SCF Activation state.

SCF_U01_002 clause 9.1.1.3

Ensure that the IUT in the SCF Idle state, to modify the activation of the SCF supplementary service with another forwarded-to address than previously used (reactivation),

sends a FACILITY message containing a Facility information element with an ActivationSCF invoke component including the forwardedToAddress parameter set to the other address and enters the Wait SCF Activation state.

SCF_U01_003 clause 9.1.1.3

Ensure that the IUT in the Wait SCF Activation state for the SCFB supplementary service, on receipt of a FACILITY message containing a Facility information element with an ActivationSCF return result component, sends no message and enters the SCF Idle state.

SCF_U01_004 clause 9.1.1.3

Ensure that the IUT in the Wait SCF Activation state for the SCFB supplementary service, on receipt of a FACILITY message containing a Facility information element with an ActivationSCF return result component, and a FACILITY message (clause 8.3.2.4 of EN 300 196-1 [6]) containing a Facility information element with an ActivationStatusNotificationSCF invoke component,

sends no message and enters the SCF Idle state.

Selection: point-to-multipoint configuration supported. PICS: R 7.2 [12].

SCF U01 005 clause 9.1.1.4

Ensure that the IUT in the Wait SCF Activation state for the SCFB supplementary service, receiving a FACILITY message containing a Facility information element with an ActivationSCF return error component indicating "noScreeningListSpecified",

sends no message and enters the SCF Idle state.

SCF U01 006 clause 9.1.1.4

Ensure that the IUT in the Wait SCF Activation state for the SCFB supplementary service, receiving a FACILITY message containing a Facility information element with an ActivationSCF return error component indicating "invalidScreeningListID",

sends no message and enters the SCF Idle state.

SCF_U01_007 clause 9.1.1.4

Ensure that the IUT in the Wait SCF Activation state for the SCFB supplementary service, receiving a FACILITY message containing a Facility information element with an ActivationSCF return error component indicating "notSubscribed",

sends no message and enters the SCF Idle state.

SCF U01 008 clause 9.1.1.4

Ensure that the IUT in the Wait SCF Activation state for the SCFB supplementary service, receiving a FACILITY message containing a Facility information element with an ActivationSCF return error component indicating "notAvailable",

sends no message and enters the SCF Idle state.

SCF U01 009 clause 9.1.1.4

Ensure that the IUT in the Wait SCF Activation state for the SCFB supplementary service, receiving a FACILITY message containing a Facility information element with an ActivationSCF return error component indicating "invalidServedUserNr",

sends no message and enters the SCF Idle state.

SCF U01_010 clause 9.1.1.4

Ensure that the IUT in the Wait SCF Activation state for the SCFB supplementary service, receiving a FACILITY message containing a Facility information element with an ActivationSCF return error component indicating "supplementaryServiceInteractionNotAllowed",

sends no message and enters the SCF Idle state.

SCF_U01_011 clause 9.1.1.4

Ensure that the IUT in the Wait SCF Activation state for the SCFB supplementary service, receiving a FACILITY message containing a Facility information element with an ActivationSCF return error component indicating "basicServiceNotProvided",

sends no message and enters the SCF Idle state.

SCF_U01_012 clause 9.1.1.4

Ensure that the IUT in the Wait SCF Activation state for the SCFB supplementary service, receiving a FACILITY message containing a Facility information element with an ActivationSCF return error component indicating "resourceUnavailable",

sends no message and enters the SCF Idle state.

SCF_U01_013 clause 9.1.1.4

Ensure that the IUT in the Wait SCF Activation state for the SCFB supplementary service, receiving a FACILITY message containing a Facility information element with an ActivationSCF return error component indicating "invalidDivertedToNr",

SCF U01 014 clause 9.1.1.4

Ensure that the IUT in the Wait SCF Activation state for the SCFB supplementary service, receiving a FACILITY message containing a Facility information element with an ActivationSCF return error component indicating "specialServiceNr",

sends no message and enters the SCF Idle state.

SCF U01 015 clause 9.1.1.4

Ensure that the IUT in the Wait SCF Activation state for the SCFB supplementary service, receiving a FACILITY message containing a Facility information element with an ActivationSCF return error component indicating "diversionToServedUserNr",

sends no message and enters the SCF Idle state.

SCF U01 016 clause 9.1.1.4

Ensure that the IUT in the Wait SCF Activation state for the SCFB supplementary service, on expiration of the timer T-ACTIVATE,

sends no message and enters the SCF Idle state.

SCF_U01_017 clause 9.1.1.4

Ensure that the IUT in the Wait SCF Activation state for the SCFB supplementary service, receiving a FACILITY message containing a Facility information element with a reject component including the invoke identifier of the activation,

sends no message and enters the SCF Idle state.

SCF U01 018 clauses 9.1.1.3 and 10.6

Ensure that the IUT in the SCF Idle state, to activate the SCFB supplementary service for the whole access, sends a FACILITY message containing a Facility information element with an ActivationSCF invoke component including the sCFProcedure parameter set to "scfb" and the servedUserNr parameter encoded as "allNumbers" and enters the Wait SCF Activation state.

SCF U01 019 clauses 9.1.1.3 and 10.7

Ensure that the IUT in the SCF Idle state, to activate the SCFB supplementary service for a DDI range, sends a FACILITY message containing a Facility information element with an ActivationSCF invoke component including the sCFProcedure parameter set to "scfb" and the servedUserNr parameter encoded as "individualNumber" and containing a DDI range identifier and enters the Wait SCF Activation state.

Selection: IUT is a private network interworking at the T reference point PICS: R 3.2.

Selection: IUT supports CFB on DDI ranges PICS: R 1.4.1.

NOTE: It is assumed that the PICS item referring to support for CFB on DDI ranges also applies for SCFB (if

supported), as there is no separate item.

5.3.1.1.2 Deactivation

SCF U02 001 clause 9.1.2.3

Ensure that the IUT in the SCF Idle state, to deactivate the SCFB supplementary service,

sends a FACILITY message containing a Facility information element with a DeactivationSCF invoke component including the sCFProcedure parameter set to "scfb" and enters the Wait SCF Deactivation state.

SCF U02 002 clause 9.1.2.3

Ensure that the IUT in the Wait SCF Deactivation state for the SCFB supplementary service, on receipt of a FACILITY message containing a Facility information element with a DeactivationSCF return result component,

sends no message and enters the SCF Idle state.

SCF U02 003 clause 9.1.2.3

Ensure that the IUT in the Wait SCF Deactivation state for the SCFB supplementary service, on receipt of a FACILITY message containing a Facility information element with a DeactivationSCF return result component, and a FACILITY message (clause 8.3.2.4 of EN 300 196-1 [6]) containing a Facility information element with a DeactivationStatusNotificationSCF invoke component,

sends no message and enters the SCF Idle state.

Selection: point-to-multipoint configuration supported. PICS: R 7.2 [12].

SCF_U02_004 clause 9.1.2.4

Ensure that the IUT in the Wait SCF Deactivation state for the SCFB supplementary service, receiving a FACILITY message containing a Facility information element with a DeactivationSCF return error component indicating "notSubscribed",

sends no message and enters the SCF Idle state.

SCF U02 005 clause 9.1.2.4

Ensure that the IUT in the Wait SCF Deactivation state for the SCFB supplementary service, receiving a FACILITY message containing a Facility information element with a DeactivationSCF return error component indicating "notAvailable".

sends no message and enters the SCF Idle state.

SCF_U02_006 clause 9.1.2.4

Ensure that the IUT in the Wait SCF Deactivation state for the SCFB supplementary service, receiving a FACILITY message containing a Facility information element with a DeactivationSCF return error component indicating "invalidServedUserNr",

sends no message and enters the SCF Idle state.

SCF_U02_007 clause 9.1.2.4

Ensure that the IUT in the Wait SCF Deactivation state for the SCFB supplementary service, receiving a FACILITY message containing a Facility information element with a DeactivationSCF return error component indicating "notActivated",

sends no message and enters the SCF Idle state.

SCF_U02_008 clause 9.1.2.4

Ensure that the IUT in the Wait SCF Deactivation state for the SCFB supplementary service, receiving a FACILITY message containing a Facility information element with a DeactivationSCF return error component indicating "invalidScreeningListID",

sends no message and enters the SCF Idle state.

SCF_U02_009 clause 9.1.2.4

Ensure that the IUT in the Wait SCF Deactivation state for the SCFB supplementary service, on expiration of the timer T-DEACTIVATE.

sends no message and enters the SCF Idle state.

SCF_U02_010 clause 9.1.2.4

Ensure that the IUT in the Wait SCF Deactivation state for the SCFB supplementary service, receiving a FACILITY message containing a Facility information element with a reject component including the invoke identifier of the deactivation,

sends no message and enters the SCF Idle state.

SCF U02 011 clauses 9.1.2.3 and 10.6

Ensure that the IUT in the SCF Idle state, to deactivate the SCFB supplementary service for the whole access, sends a FACILITY message containing a Facility information element with a DeactivationSCF invoke component including the sCFProcedure parameter set to "scfb" and the servedUserNr parameter encoded as "allNumbers" and enters the Wait SCF Deactivation state.

SCF_U02_012 clauses 9.1.2.3 and 10.7

Ensure that the IUT in the SCF Idle state, to deactivate the SCFB supplementary service for a DDI range, sends a FACILITY message containing a Facility information element with a DeactivationSCF invoke component including the sCFProcedure parameter set to "scfb" and the servedUserNr encoded as "individualNumber" and containing a DDI range identifier and enters the Wait SCF Deactivation state.

Selection: IUT is a private network interworking at the T reference point PICS: R 3.2.

Selection: IUT supports CFB on DDI ranges PICS: R 1.4.1.

5.3.1.2 SCFU supplementary service

Selection: SCFU supported. PICS: R 1.3.2.

5.3.1.2.1 Activation

SCF_U03_001 clause 9.1.1.3

Ensure that the IUT in the SCF Idle state, to activate the SCFU supplementary service,

sends a FACILITY message containing a Facility information element with an ActivationSCF invoke component including the sCFProcedure parameter set to "scfb" and enters the Wait SCF Activation state.

SCF_U03_002 clause 9.1.1.3

Ensure that the IUT in the SCF Idle state, to modify the activation of the SCF supplementary service with another forwarded-to address than previously used (reactivation),

sends a FACILITY message containing a Facility information element with an ActivationSCF invoke component including the forwardedToAddress parameter set to the other address and enters the Wait SCF Activation state.

SCF U03 003 clause 9.1.1.3

Ensure that the IUT in the Wait SCF Activation state for the SCFU supplementary service, on receipt of a FACILITY message containing a Facility information element with an ActivationSCF return result component, sends no message and enters the SCF Idle state.

SCF U03 004 clause 9.1.1.3

Ensure that the IUT in the Wait SCF Activation state for the SCFU supplementary service, on receipt of a FACILITY message containing a Facility information element with an ActivationSCF return result component, and a FACILITY message (clause 8.3.2.4 of EN 300 196-1 [6]) containing a Facility information element with an ActivationStatusNotificationSCF invoke component,

sends no message and enters the SCF Idle state.

Selection: point-to-multipoint configuration supported. PICS: R 7.2 [12].

SCF U03 005 clause 9.1.1.4

Ensure that the IUT in the Wait SCF Activation state for the SCFU supplementary service, receiving a FACILITY message containing a Facility information element with an ActivationSCF return error component indicating "noScreeningListSpecified",

sends no message and enters the SCF Idle state.

SCF_U03_006 clause 9.1.1.4

Ensure that the IUT in the Wait SCF Activation state for the SCFU supplementary service, receiving a FACILITY message containing a Facility information element with an ActivationSCF return error component indicating "invalidScreeningListID",

sends no message and enters the SCF Idle state.

SCF_U03_007 clause 9.1.1.4

Ensure that the IUT in the Wait SCF Activation state for the SCFU supplementary service, receiving a FACILITY message containing a Facility information element with an ActivationSCF return error component indicating "notSubscribed",

sends no message and enters the SCF Idle state.

SCF U03 008 clause 9.1.1.4

Ensure that the IUT in the Wait SCF Activation state for the SCFU supplementary service, receiving a FACILITY message containing a Facility information element with an ActivationSCF return error component indicating "notAvailable",

sends no message and enters the SCF Idle state.

SCF U03 009 clause 9.1.1.4

Ensure that the IUT in the Wait SCF Activation state for the SCFU supplementary service, receiving a FACILITY message containing a Facility information element with an ActivationSCF return error component indicating "invalidServedUserNr",

SCF U03 010 clause 9.1.1.4

Ensure that the IUT in the Wait SCF Activation state for the SCFU supplementary service, receiving a FACILITY message containing a Facility information element with an ActivationSCF return error component indicating "supplementaryServiceInteractionNotAllowed",

sends no message and enters the SCF Idle state.

SCF U03 011 clause 9.1.1.4

Ensure that the IUT in the Wait SCF Activation state for the SCFU supplementary service, receiving a FACILITY message containing a Facility information element with an ActivationSCF return error component indicating "basicServiceNotProvided",

sends no message and enters the SCF Idle state.

SCF_U03_012 clause 9.1.1.4

Ensure that the IUT in the Wait SCF Activation state for the SCFU supplementary service, receiving a FACILITY message containing a Facility information element with an ActivationSCF return error component indicating "resourceUnavailable",

sends no message and enters the SCF Idle state.

SCF_U03_013 clause 9.1.1.4

Ensure that the IUT in the Wait SCF Activation state for the SCFU supplementary service, receiving a FACILITY message containing a Facility information element with an ActivationSCF return error component indicating "invalidDivertedToNr",

sends no message and enters the SCF Idle state.

SCF_U03_014 clause 9.1.1.4

Ensure that the IUT in the Wait SCF Activation state for the SCFU supplementary service, receiving a FACILITY message containing a Facility information element with an ActivationSCF return error component indicating "specialServiceNr",

sends no message and enters the SCF Idle state.

SCF_U03_015 clause 9.1.1.4

Ensure that the IUT in the Wait SCF Activation state for the SCFU supplementary service, receiving a FACILITY message containing a Facility information element with an ActivationSCF return error component indicating "diversionToServedUserNr",

sends no message and enters the SCF Idle state.

SCF_U03_016 clause 9.1.1.4

Ensure that the IUT in the Wait SCF Activation state for the SCFU supplementary service, on expiration of the timer T-ACTIVATE,

sends no message and enters the SCF Idle state.

SCF U03 017 clause 9.1.1.4

Ensure that the IUT in the Wait SCF Activation state for the SCFU supplementary service, receiving a FACILITY message containing a Facility information element with a reject component including the invoke identifier of the activation,

sends no message and enters the SCF Idle state.

SCF_U03_18 clauses 9.1.1.3 and 10.6

Ensure that the IUT in the SCF Idle state, to activate the SCFU supplementary service for the whole access, sends a FACILITY message containing a Facility information element with an ActivationSCF invoke component including the sCFProcedure parameter set to "scfu" and the servedUserNr parameter encoded as "allNumbers" and enters the Wait SCF Activation state.

SCF_U03_19 clauses 9.1.1.3 and 10.7

Ensure that the IUT in the SCF Idle state, to activate the SCFU supplementary service for a DDI range, sends a FACILITY message containing a Facility information element with an ActivationSCF invoke component including the sCFProcedure parameter set to "scfu" and the servedUserNr parameter encoded as "individualNumber" and containing a DDI range identifier and enters the Wait SCF Activation state.

32

Selection: IUT is a private network interworking at the T reference point PICS: R 3.2.

Selection: IUT supports CFU on DDI ranges PICS: R 1.4.2.

NOTE: It is assumed that the PICS item referring to support for CFU on DDI ranges also applies for SCFU (if

supported), as there is no separate item.

5.3.1.2.2 Deactivation

SCF U04 001 clause 9.1.2.3

Ensure that the IUT in the SCF Idle state, to deactivate the SCFU supplementary service,

sends a FACILITY message containing a Facility information element with a DeactivationSCF invoke component including the sCFProcedure parameter set to "scfb" and enters the Wait SCF Deactivation state.

SCF_U04_002 clause 9.1.2.3

Ensure that the IUT in the Wait SCF Deactivation state for the SCFU supplementary service, on receipt of a FACILITY message containing a Facility information element with a DeactivationSCF return result component, sends no message and enters the SCF Idle state.

SCF_U04_003 clause 9.1.2.3

Ensure that the IUT in the Wait SCF Deactivation state for the SCFU supplementary service, on receipt of a FACILITY message containing a Facility information element with a DeactivationSCF return result component, and a FACILITY message (clause 8.3.2.4 of EN 300 196-1 [6]) containing a Facility information element with a DeactivationStatusNotificationSCF invoke component,

sends no message and enters the SCF Idle state.

Selection: point-to-multipoint configuration supported. PICS: R 7.2 [12].

SCF_U04_004 clause 9.1.2.4

Ensure that the IUT in the Wait SCF Deactivation state for the SCFU supplementary service, receiving a FACILITY message containing a Facility information element with a DeactivationSCF return error component indicating "notSubscribed",

sends no message and enters the SCF Idle state.

SCF U04 005 clause 9.1.2.4

Ensure that the IUT in the Wait SCF Deactivation state for the SCFU supplementary service, receiving a FACILITY message containing a Facility information element with a DeactivationSCF return error component indicating "notAvailable",

sends no message and enters the SCF Idle state.

SCF_U04_006 clause 9.1.2.4

Ensure that the IUT in the Wait SCF Deactivation state for the SCFU supplementary service, receiving a FACILITY message containing a Facility information element with a DeactivationSCF return error component indicating "invalidServedUserNr",

sends no message and enters the SCF Idle state.

SCF_U04_007 clause 9.1.2.4

Ensure that the IUT in the Wait SCF Deactivation state for the SCFU supplementary service, receiving a FACILITY message containing a Facility information element with a DeactivationSCF return error component indicating "notActivated",

sends no message and enters the SCF Idle state.

SCF U04 008 clause 9.1.2.4

Ensure that the IUT in the Wait SCF Deactivation state for the SCFU supplementary service, receiving a FACILITY message containing a Facility information element with a DeactivationSCF return error component indicating "invalidScreeningListID",

sends no message and enters the SCF Idle state.

SCF U04 009 clause 9.1.2.4

Ensure that the IUT in the Wait SCF Deactivation state for the SCFU supplementary service, on expiration of the timer T-DEACTIVATE.

SCF_U04_010 clause 9.1.2.4

Ensure that the IUT in the Wait SCF Deactivation state for the SCFU supplementary service, receiving a FACILITY message containing a Facility information element with a reject component including the invoke identifier of the deactivation,

sends no message and enters the SCF Idle state.

SCF U04 011 clauses 9.1.2.3 and 10.6

Ensure that the IUT in the SCF Idle state, to deactivate the SCFU supplementary service for the whole access, sends a FACILITY message containing a Facility information element with a DeactivationSCF invoke component including the sCFProcedure parameter set to "scfu" and the servedUserNr parameter encoded as "allNumbers" and enters the Wait SCF Deactivation state.

SCF_U04_012 clauses 9.1.2.3 and 10.7

Ensure that the IUT in the SCF Idle state, to deactivate the SCFU supplementary service for a DDI range, sends a FACILITY message containing a Facility information element with a DeactivationSCF invoke component including the sCFProcedure parameter set to "scfu" and the servedUserNr encoded as "individualNumber" and containing a DDI range identifier and enters the Wait SCF Deactivation state.

Selection: IUT is a private network interworking at the T reference point PICS: R 3.2.

Selection: IUT supports CFU on DDI ranges PICS: R 1.4.2.

5.3.1.3 SCFNR supplementary service

Selection: SCFNR supported. PICS: R 1.3.3.

5.3.1.3.1 Activation

SCF U05 001 clause 9.1.1.3

Ensure that the IUT in the SCF Idle state, to activate the SCFNR supplementary service,

sends a FACILITY message containing a Facility information element with an ActivationSCF invoke component including the sCFProcedure parameter set to "scfb" and enters the Wait SCF Activation state.

SCF_U05_002 clause 9.1.1.3

Ensure that the IUT in the SCF Idle state, to modify the activation of the SCF supplementary service with another forwarded-to address than previously used (reactivation),

sends a FACILITY message containing a Facility information element with an ActivationSCF invoke component including the forwardedToAddress parameter set to the other address and enters the Wait SCF Activation state.

SCF_U05_003 clause 9.1.1.3

Ensure that the IUT in the Wait SCF Activation state for the SCFNR supplementary service, on receipt of a FACILITY message containing a Facility information element with an ActivationSCF return result component, sends no message and enters the SCF Idle state.

SCF_U05_004 clause 9.1.1.3

Ensure that the IUT in the Wait SCF Activation state for the SCFNR supplementary service, on receipt of a FACILITY message containing a Facility information element with an ActivationSCF return result component, and a FACILITY message (clause 8.3.2.4 of EN 300 196-1 [6]) containing a Facility information element with an ActivationStatusNotificationSCF invoke component,

sends no message and enters the SCF Idle state.

Selection: point-to-multipoint configuration supported. PICS: R 7.2 [12].

SCF U05 005 clause 9.1.1.4

Ensure that the IUT in the Wait SCF Activation state for the SCFNR supplementary service, receiving a FACILITY message containing a Facility information element with an ActivationSCF return error component indicating "noScreeningListSpecified",

SCF U05 006 clause 9.1.1.4

Ensure that the IUT in the Wait SCF Activation state for the SCFNR supplementary service, receiving a FACILITY message containing a Facility information element with an ActivationSCF return error component indicating "invalidScreeningListID",

sends no message and enters the SCF Idle state.

SCF U05 007 clause 9.1.1.4

Ensure that the IUT in the Wait SCF Activation state for the SCFNR supplementary service, receiving a FACILITY message containing a Facility information element with an ActivationSCF return error component indicating "notSubscribed",

sends no message and enters the SCF Idle state.

SCF_U05_008 clause 9.1.1.4

Ensure that the IUT in the Wait SCF Activation state for the SCFNR supplementary service, receiving a FACILITY message containing a Facility information element with an ActivationSCF return error component indicating "notAvailable",

sends no message and enters the SCF Idle state.

SCF_U05_009 clause 9.1.1.4

Ensure that the IUT in the Wait SCF Activation state for the SCFNR supplementary service, receiving a FACILITY message containing a Facility information element with an ActivationSCF return error component indicating "invalidServedUserNr",

sends no message and enters the SCF Idle state.

SCF_U05_010 clause 9.1.1.4

Ensure that the IUT in the Wait SCF Activation state for the SCFNR supplementary service, receiving a FACILITY message containing a Facility information element with an ActivationSCF return error component indicating "supplementaryServiceInteractionNotAllowed",

sends no message and enters the SCF Idle state.

SCF_U05_011 clause 9.1.1.4

Ensure that the IUT in the Wait SCF Activation state for the SCFNR supplementary service, receiving a FACILITY message containing a Facility information element with an ActivationSCF return error component indicating "basicServiceNotProvided",

sends no message and enters the SCF Idle state.

SCF_U05_012 clause 9.1.1.4

Ensure that the IUT in the Wait SCF Activation state for the SCFNR supplementary service, receiving a FACILITY message containing a Facility information element with an ActivationSCF return error component indicating "resourceUnavailable",

sends no message and enters the SCF Idle state.

SCF U05 013 clause 9.1.1.4

Ensure that the IUT in the Wait SCF Activation state for the SCFNR supplementary service, receiving a FACILITY message containing a Facility information element with an ActivationSCF return error component indicating "invalidDivertedToNr".

sends no message and enters the SCF Idle state.

SCF U05 014 clause 9.1.1.4

Ensure that the IUT in the Wait SCF Activation state for the SCFNR supplementary service, receiving a FACILITY message containing a Facility information element with an ActivationSCF return error component indicating "specialServiceNr",

sends no message and enters the SCF Idle state.

SCF U05 015 clause 9.1.1.4

Ensure that the IUT in the Wait SCF Activation state for the SCFNR supplementary service, receiving a FACILITY message containing a Facility information element with an ActivationSCF return error component indicating "diversionToServedUserNr",

sends no message and enters the SCF Idle state.

SCF U05 016 clause 9.1.1.4

Ensure that the IUT in the Wait SCF Activation state for the SCFNR supplementary service, on expiration of the timer T-ACTIVATE,

SCF U05 017 clause 9.1.1.4

Ensure that the IUT in the Wait SCF Activation state for the SCFNR supplementary service, receiving a FACILITY message containing a Facility information element with a reject component including the invoke identifier of the activation,

sends no message and enters the SCF Idle state.

SCF U05 18 clauses 9.1.1.3 and 10.6

Ensure that the IUT in the SCF Idle state, to activate the SCFNR supplementary service for the whole access, sends a FACILITY message containing a Facility information element with an ActivationSCF invoke component including the sCFProcedure parameter set to "scfnr" and the servedUserNr parameter encoded as "allNumbers" and enters the Wait SCF Activation state.

SCF U05 19 clauses 9.1.1.3 and 10.7

Ensure that the IUT in the SCF Idle state, to activate the SCFNR supplementary service for a DDI range, sends a FACILITY message containing a Facility information element with an ActivationSCF invoke component including the sCFProcedure parameter set to "scfnr" and the servedUserNr parameter encoded as "individualNumber" and containing a DDI range identifier and enters the Wait SCF Activation state.

Selection: IUT is a private network interworking at the T reference point PICS: R 3.2.

Selection: IUT supports CFNR on DDI ranges PICS: R 1.4.3.

NOTE: It is assumed that the PICS item referring to support for CFNR on DDI ranges also applies for SCFNR (if

supported), as there is no separate item.

5.3.1.3.2 Deactivation

SCF U06 001 clause 9.1.2.3

Ensure that the IUT in the SCF Idle state, to deactivate the SCFNR supplementary service, sends a FACILITY message containing a Facility information element with a DeactivationSCF invoke component including the sCFProcedure parameter set to "scfb" and enters the Wait SCF Deactivation state.

SCF_U06_002 clause 9.1.2.3

Ensure that the IUT in the Wait SCF Deactivation state for the SCFNR supplementary service, on receipt of a FACILITY message containing a Facility information element with a DeactivationSCF return result component, sends no message and enters the SCF Idle state.

SCF_U06_003 clause 9.1.2.3

Ensure that the IUT in the Wait SCF Deactivation state for the SCFNR supplementary service, on receipt of a FACILITY message containing a Facility information element with a DeactivationSCF return result component, and a FACILITY message (clause 8.3.2.4 of EN 300 196-1 [6]) containing a Facility information element with a DeactivationStatusNotificationSCF invoke component,

sends no message and enters the SCF Idle state.

Selection: point-to-multipoint configuration supported. PICS: R 7.2 [12].

SCF_U06_004 clause 9.1.2.4

Ensure that the IUT in the Wait SCF Deactivation state for the SCFNR supplementary service, receiving a FACILITY message containing a Facility information element with a DeactivationSCF return error component indicating "notSubscribed",

sends no message and enters the SCF Idle state.

SCF U06 005 clause 9.1.2.4

Ensure that the IUT in the Wait SCF Deactivation state for the SCFNR supplementary service, receiving a FACILITY message containing a Facility information element with a DeactivationSCF return error component indicating "notAvailable",

sends no message and enters the SCF Idle state.

SCF U06 006 clause 9.1.2.4

Ensure that the IUT in the Wait SCF Deactivation state for the SCFNR supplementary service, receiving a FACILITY message containing a Facility information element with a DeactivationSCF return error component indicating "invalidServedUserNr".

SCF U06 007 clause 9.1.2.4

Ensure that the IUT in the Wait SCF Deactivation state for the SCFNR supplementary service, receiving a FACILITY message containing a Facility information element with a DeactivationSCF return error component indicating "notActivated",

sends no message and enters the SCF Idle state.

SCF_U06_008 clause 9.1.2.4

Ensure that the IUT in the Wait SCF Deactivation state for the SCFNR supplementary service, receiving a FACILITY message containing a Facility information element with a DeactivationSCF return error component indicating "invalidScreeningListID",

sends no message and enters the SCF Idle state.

SCF U06 009 clause 9.1.2.4

Ensure that the IUT in the Wait SCF Deactivation state for the SCFNR supplementary service, on expiration of the timer T-DEACTIVATE,

sends no message and enters the SCF Idle state.

SCF_U06_010 clause 9.1.2.4

Ensure that the IUT in the Wait SCF Deactivation state for the SCFNR supplementary service, receiving a FACILITY message containing a Facility information element with a reject component including the invoke identifier of the deactivation,

sends no message and enters the SCF Idle state.

SCF_U06_011 clauses 9.1.2.3 and 10.6

Ensure that the IUT in the SCF Idle state, to deactivate the SCFNR supplementary service for the whole access, sends a FACILITY message containing a Facility information element with a DeactivationSCF invoke component including the sCFProcedure parameter set to "scfnr" and the servedUserNr parameter encoded as "allNumbers" and enters the Wait SCF Deactivation state.

SCF U06 012 clauses 9.1.2.3 and 10.7

Ensure that the IUT in the SCF Idle state, to deactivate the SCFNR supplementary service for a DDI range, sends a FACILITY message containing a Facility information element with a DeactivationSCF invoke component including the sCFProcedure parameter set to "scfnr" and the servedUserNr encoded as "individualNumber" and containing a DDI range identifier and enters the Wait SCF Deactivation state.

Selection: IUT is a private network interworking at the T reference point PICS: R 3.2.

Selection: IUT supports CFNR on DDI ranges PICS: R 1.4.3.

5.3.1.4 Interrogation - SCF

Selection: Interrogation of instance(s) of SCF supported. PICS: MC 4.1.

SCF_U07_001 clause 9.1.4.3

Ensure that the IUT in the SCF Idle state, to interrogate the instance(s) of the SCF supplementary service for all screening lists,

sends a FACILITY message containing a Facility information element with an InterrogationSCF invoke component including the sCFEveryList parameter set to "everyList" and enters the Wait SCF Interrogation state.

SCF_U07_002 clause 9.1.4.3

Ensure that the IUT in the SCF Idle state, to interrogate the instance(s) of the SCF supplementary service for the screening lists currently in use,

sends a FACILITY message containing a Facility information element with an InterrogationSCF invoke component including the sCFEveryList parameter set to "onlyListsInUse" and enters the Wait SCF Interrogation state.

SCF U07 003 clause 9.1.4.3

Ensure that the IUT in the Wait SCF Interrogation state, having interrogated the instance(s) of the SCF supplementary service for all screening lists, on receipt of a FACILITY message containing a Facility information element with an InterrogationSCF return result component including the allSCFLists parameter containing one SCFListinfo, sends no message and enters the SCF Idle state.

SCF U07 004 clause 9.1.4.3

Ensure that the IUT in the Wait SCF Interrogation state, having interrogated the instance(s) of the SCF supplementary service for all screening lists, on receipt of a FACILITY message containing a Facility information element with an InterrogationSCF return result component including the allSCFLists parameter containing 15 SCFListinfo (maximal size of the allSCFLists parameter),

sends no message and enters the SCF Idle state.

SCF U07 005 clause 9.1.4.3

Ensure that the IUT in the Wait SCF Interrogation state, having interrogated the instance(s) of the SCF supplementary service for the screening lists in use, on receipt of a FACILITY message containing a Facility information element with an InterrogationSCF return result component including the activatedSCFLists parameter containing one SCFInUse, sends no message and enters the SCF Idle state.

SCF_U07_006 clause 9.1.4.3

Ensure that the IUT in the Wait SCF Interrogation state, having interrogated the instance(s) of the SCF supplementary service for the screening lists in use, on receipt of a FACILITY message containing a Facility information element with an InterrogationSCF return result component including the activatedSCFLists parameter with no SCFInUse (minimal size of the activatedSCFLists parameter),

sends no message and enters the SCF Idle state.

SCF_U07_007 clause 9.1.4.3

Ensure that the IUT in the Wait SCF Interrogation state, having interrogated the instance(s) of the SCF supplementary service for the screening lists in use, on receipt of a FACILITY message containing a Facility information element with an InterrogationSCF return result component including the activatedSCFLists parameter containing 15 SCFInUse (maximal size of the activatedSCFLists parameter),

sends no message and enters the SCF Idle state.

SCF_U07_008 clause 9.1.4.4

Ensure that the IUT in the Wait SCF Interrogation state, on receipt of a FACILITY message containing a Facility information element containing an InterrogationSCF return error component with the error value "notSubscribed", sends no message and enters the SCF Idle state.

SCF_U07_009 clause 9.1.4.4

Ensure that the IUT in the Wait SCF Interrogation state, on receipt of a FACILITY message containing a Facility information element containing an InterrogationSCF return error component with the error value "notAvailable", sends no message and enters the SCF Idle state.

SCF_U07_010 clause 9.1.4.4

Ensure that the IUT in the Wait SCF Interrogation state, on receipt of a FACILITY message containing a Facility information element containing an InterrogationSCF return error component with the error value "invalidServedUserNr".

sends no message and enters the SCF Idle state.

SCF U07 011 clause 9.1.4.4

Ensure that the IUT in the Wait SCF Interrogation state, on expiration of timer T-INTERROGATE, sends no message and enters the SCF Idle state.

SCF U07 012 clause 9.1.4.4

Ensure that the IUT in the Wait SCF Interrogation state, on receipt of a FACILITY message with a reject component including the invoke identifier of the activation,

5.3.1.5 Interrogation - screening list

Selection: Interrogation of SCF lists supported. PICS: MC 3.1.

SCF_U08_001 clause 9.1.5.1

Ensure that the IUT in the SCF Idle state, to interrogate a specific screening list,

sends a FACILITY message containing a Facility information element with an InterrogateSCFList invoke component including the screeningListIdentifier parameter set to the number of the list to be interrogated (between 1 and 15) and enters the Wait SCF List Interrogation state.

SCF_U08_002 clause 9.1.5.1

Ensure that the IUT in the Wait SCF List Interrogation state, on receipt of a FACILITY message containing a Facility information element with an InterrogateSCFList return result component including the ScreeningListIndication parameter,

sends no message and enters the SCF Idle state.

SCF_U08_003 clause 9.1.5.2

Ensure that the IUT in the Wait SCF List Interrogation state, on receipt of a FACILITY message containing a Facility information element containing an InterrogateSCFList return error component with the error value "noScreeningListSpecified",

sends no message and enters the SCF Idle state.

SCF_U08_004 clause 9.1.5.2

Ensure that the IUT in the Wait SCF List Interrogation state, on receipt of a FACILITY message containing a Facility information element containing an InterrogateSCFList return error component with the error value "notSubscribed", sends no message and enters the SCF Idle state.

SCF U08 005 clause 9.1.5.2

Ensure that the IUT in the Wait SCF List Interrogation state, on receipt of a FACILITY message containing a Facility information element containing an InterrogateSCFList return error component with the error value "notAvailable", sends no message and enters the SCF Idle state.

SCF U08 006 clause 9.1.5.2

Ensure that the IUT in the Wait SCF List Interrogation state, on receipt of a FACILITY message containing a Facility information element containing an InterrogateSCFList return error component with the error value "invalidServedUserNr",

sends no message and enters the SCF Idle state.

SCF_U08_007 clause 9.1.5.2

Ensure that the IUT in the Wait SCF List Interrogation state, on receipt of a FACILITY message containing a Facility information element containing an InterrogateSCFList return error component with the error value "invalidScreeningListID",

sends no message and enters the SCF Idle state.

SCF_U08_008 clause 9.1.5.2

Ensure that the IUT in the Wait SCF List Interrogation state, on expiration of timer T-INTERROGATE, sends no message and enters the SCF Idle state.

SCF_U08_009 clause 9.1.5.2

Ensure that the IUT in the Wait SCF List Interrogation state, on receipt of a FACILITY message with a reject component including the invoke identifier of the activation,

6 Compliance

An ATS which complies with this TSS&TP specification shall:

- a) consist of a set of test cases corresponding to the set or to a subset of the TPs specified in either clauses 6.2 or 6.3;
- b) use a TSS which is an appropriate subset of the whole of the TSS specified in clauses 5.1 or 5.2;
- c) use the same naming conventions for the test groups and test cases;
- d) maintain the relationship specified in clause 6 between the test groups and TPs and the entries in the PICS proforma to be used for test case deselection;
- e) comply with ISO/IEC 9646-2 [4].

In the case of a) or b) above, a subset shall be used only where a particular Abstract Test Method (ATM) makes some TPs untestable. All testable TPs from either clause 6.2 or clause 6.3 shall be included in a compliant ATS.

7 Requirements for a comprehensive testing service

As a minimum the Remote test method, as specified in ISO/IEC 9646-2 [4], shall be used by any organization claiming to provide a comprehensive testing service for user equipment claiming conformance to EN 300 207-1 [1].

Annex A (informative): Change record

A.1 Changes with respect to EN 300 207-3 V1.3

The following changes have been done:

- New TPs have been added to check correct activation and deactivation of call forwarding for DDI ranges and for the whole access.
- References to the base standard and PICS have been made specific.
- The format of the TSS for SCF has been changed so it is similar to that for CDIV.
- Unused and unnecessary definitions and references deleted.

History

Document history							
Edition 1	October 1996	Publication as ETS 300 207-3					
V1.3.2	June 1999	Publication					
V3.1.1	February 2001	One-step Approval Procedure	OAP 20010608: 2001-02-07 to 2001-06-08				