
Draft EN 300 185-3 V1.2.3 (1998-02)

European Standard (Telecommunications series)

Integrated Services Digital Network (ISDN); Conference call, add-on (CONF) supplementary service; Digital Subscriber Signalling System No. one (DSS1) protocol; Part 3: Test Suite Structure and Test Purposes (TSS&TP) specification for the user



Reference

REN/SPS-05145-J1-3 (1por0iq0.PDF)

Keywords

ISDN, DSS1, supplementary service, CONF, testing, TSS&TP, user

ETSI Secretariat

Postal address F-06921 Sophia Antipolis Cedex - FRANCE

Office address

650 Route des Lucioles - Sophia Antipolis Valbonne - FRANCE Tel.: +33 4 92 94 42 00 Fax: +33 4 93 65 47 16 Siret N° 348 623 562 00017 - NAF 742 C Association à but non lucratif enregistrée à la Sous-Préfecture de Grasse (06) N° 7803/88

X.400

c= fr; a=atlas; p=etsi; s=secretariat

Internet

secretariat@etsi.fr http://www.etsi.fr

No part may be reproduced except as authorized by written permission. The copyright and the foregoing restriction extend to reproduction in all media.

> © European Telecommunications Standards Institute 1998. All rights reserved.

Contents

Intelle	ectual Property Rights	4
Forew	vord	4
1	Scope	5
2	Normative references	5
3 3.1 3.2	Definitions Definitions related to conformance testing Definitions related to EN 300 185-1	6
4	Abbreviations	7
5	Test Suite Structure (TSS)	7
6 6.1	Test Purposes (TP) Introduction	
6.1.1 6.1.2	TP naming convention Source of TP definition	
6.1.3 6.1.4	TP structure Test strategy	
6.2 6.2.1	User TPs for CONF Served user (S/T or T)	
6.2.1.1 6.2.1.1	8	
6.2.1.1 6.2.1.2	1.2 Begin from U10	10
6.2.1.3 6.2.1.4	3 Isolate	14
6.2.1.5 6.2.1.6	· · · · · · · · · · · · · · · · · · ·	
6.2.1.6 6.2.1.6		
6.2.1.7 6.2.2		16
7	Compliance	
8	Requirements for a comprehensive testing service	18
Anne	ex A (informative): Changes with respect to the previous ETS 300 185-3	19
Histor	ry	20

Intellectual Property Rights

IPRs essential or potentially essential to the present document may have been declared to ETSI. The information pertaining to these essential IPRs, if any, is publicly available for **ETSI members and non-members**, and can be found in ETR 314: "Intellectual Property Rights (IPRs); Essential, or potentially Essential, IPRs notified to ETSI in respect of ETSI standards", which is available **free of charge** from the ETSI Secretariat. Latest updates are available on the ETSI Web server (http://www.etsi.fr/ipr).

Pursuant to the ETSI Interim IPR Policy, no investigation, including IPR searches, has been carried out by ETSI. No guarantee can be given as to the existence of other IPRs not referenced in ETR 314 (or the updates on http://www.etsi.fr/ipr) which are, or may be, or may become, essential to the present document.

Foreword

This European Standard (Telecommunications series) has been produced by ETSI Technical Committee Signalling Protocols and Switching (SPS), and is now submitted for the ETSI standards One-step Approval Procedure.

The present document is part 3 of a multi-part standard covering the Digital Subscriber Signalling System No. one (DSS1) protocol specification for the Integrated Services Digital Network (ISDN) Conference call, add-on (CONF) supplementary service, as described below:

- Part 1: "Protocol specification";
- Part 2: "Protocol Implementation Conformance Statement (PICS) proforma specification";
- Part 3: "Test Suite Structure and Test Purposes (TSS&TP) specification for the user";
- Part 4: "Abstract Test Suite (ATS) and partial Protocol Implementation eXtra Information for Testing (PIXIT) proforma specification for the user";
- Part 5: "Test Suite Structure and Test Purposes (TSS&TP) specification for the network";
- Part 6: "Abstract Test Suite (ATS) and partial Protocol Implementation eXtra Information for Testing (PIXIT) proforma specification for the network".

The present version updates the references to the basic call specifications.

Proposed national transposition dates			
Date of latest announcement of this EN (doa):	3 months after ETSI publication		
Date of latest publication of new National Standard or endorsement of this EN (dop/e):	6 months after doa		
Date of withdrawal of any conflicting National Standard (dow):	6 months after doa		

1 Scope

This third part of EN 300 185 specifies the Test Suite Structure and Test Purposes (TSS&TP) for the User side of the T reference point or coincident S and T reference point (as defined in ITU-T Recommendation I.411 [7]) of implementations conforming to the stage three standard for the Conference call, add-on (CONF) supplementary service for the pan-European Integrated Services Digital Network (ISDN) by means of the Digital Subscriber Signalling System No. one (DSS1) protocol, EN 300 185-1 [1].

A further part of this EN specifies the Abstract Test Suite (ATS) and partial Protocol Implementation eXtra Information for Testing (PIXIT) proforma based on the present document. Other parts specify the TSS&TP and the ATS and partial PIXIT proforma for the Network side of the T reference point or coincident S and T reference point of implementations conforming to EN 300 185-1 [1].

2 Normative references

References may be made to:

- a) specific versions of publications (identified by date of publication, edition number, version number, etc.), in which case, subsequent revisions to the referenced document do not apply; or
- b) all versions up to and including the identified version (identified by "up to and including" before the version identity); or
- c) all versions subsequent to and including the identified version (identified by "onwards" following the version identity); or
- d) publications without mention of a specific version, in which case the latest version applies.

A non-specific reference to an ETS shall also be taken to refer to later versions published as an EN with the same number.

[1]	EN 300 185-1 (V1.2): "Integrated Services Digital Network (ISDN); Conference call, add-on (CONF) supplementary service; Digital Subscriber Signalling System No. one (DSS1) protocol; Part 1: Protocol specification".
[2]	EN 300 185-2 (V1.2): "Integrated Services Digital Network (ISDN); Conference call, add-on (CONF) supplementary service; Digital Subscriber Signalling System No. one (DSS1) protocol; Part 2: Protocol Implementation Conformance Statement (PICS) proforma specification".
[3]	ISO/IEC 9646-1: "Information Technology - OSI Conformance Testing Methodology and Framework; Part 1: General Concepts".
[4]	ISO/IEC 9646-2: "Information Technology - OSI Conformance Testing Methodology and Framework; Part 2: Abstract Test Suite specification".
[5]	ISO/IEC 9646-3: "Information Technology - OSI Conformance Testing Methodology and Framework; Part 3: The Tree and Tabular Combined Notation".
[6]	EN 300 196-1: "Integrated Services Digital Network (ISDN); Generic functional protocol for the support of supplementary services; Digital Subscriber Signalling System No. one (DSS1) protocol; Part 1: Protocol specification".
[7]	ITU-T Recommendation I.411 (1993): "ISDN user-network interfaces - Reference configurations".
[8]	EN 300 403-1: "Integrated Services Digital Network (ISDN); Digital Subscriber Signalling System No. one (DSS1) protocol; Signalling network layer for circuit-mode basic call control; Part 1: Protocol specification [ITU-T Recommendation Q.931 (1993), modified]".
[9]	ITU-T Recommendation I.112: "Vocabulary and terms for ISDNs".
[10]	CCITT Recommendation E.164: "Numbering plan for the ISDN era".

[11] ITU-T Recommendation I.210: "Principles of the telecommunication services supported by an ISDN and the means to describe them".

3 Definitions

For the purposes of the present document, the following definitions apply:

3.1 Definitions related to conformance testing

abstract test case: Refer to ISO/IEC 9646-1 [3].

Abstract Test Suite (ATS): Refer to ISO/IEC 9646-1 [3].

Implementation Under Test (IUT): Refer to ISO/IEC 9646-1 [3].

implicit send event: Refer to ISO/IEC 9646-3 [5].

lower tester: Refer to ISO/IEC 9646-1 [3].

point of control and observation: Refer to ISO/IEC 9646-1 [3].

Protocol Implementation Conformance Statement (PICS): Refer to ISO/IEC 9646-1 [3].

PICS proforma: Refer to ISO/IEC 9646-1 [3].

Protocol Implementation eXtra Information for Testing (PIXIT): Refer to ISO/IEC 9646-1 [3].

PIXIT proforma: Refer to ISO/IEC 9646-1 [3].

system under test: Refer to ISO/IEC 9646-1 [3].

Test Purpose (TP): Refer to ISO/IEC 9646-1 [3].

3.2 Definitions related to EN 300 185-1

Call Held auxiliary state: See EN 300 196-1 [6], subclause 7.1.2.

call reference: See EN 300 403-1 [8], subclause 4.3.

component: See EN 300 196-1 [6], subclause 11.2.2.1.

Idle auxiliary state: See EN 300 196-1 [6], subclause 7.1.2.

Integrated Services Digital Network (ISDN): See ITU-T Recommendation I.112 [9], definition 308.

ISDN number: A number conforming to the numbering and structure specified in CCITT Recommendation E.164 [10].

invoke component: See EN 300 196-1 [6], subclause 11.2.2.1.

remote user: A user which is involved in an instance of the CONF supplementary service but who has no control over it.

return error component: See EN 300 196-1 [6], subclause 11.2.2.1.

return result component: See EN 300 196-1 [6], subclause 11.2.2.1.

served user: The user who invokes the CONF supplementary service.

service; telecommunication service: See ITU-T Recommendation I.112 [9], definition 201.

supplementary service: See ITU-T Recommendation I.210 [11], subclause 2.4.

user: The DSS1 protocol entity at the User side of the user-network interface where a T reference point or coincident S and T reference point applies.

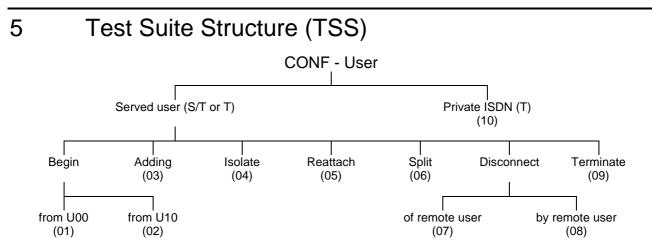
user (S/T): The DSS1 protocol entity at the User side of the user-network interface where a coincident S and T reference point applies.

user (**T**): The DSS1 protocol entity at the User side of the user-network interface where a T reference point applies (User is the Private ISDN).

4 Abbreviations

For the purposes of the present document, the following abbreviations apply:

ATM	Abstract Test Method
ATS	Abstract Test Suite
CCRef	Call Reference for call related to the conference
CONF	Conference call, add-on
DSS1	Digital Subscriber Signalling System No. one
ISDN	Integrated Services Digital Network
IUT	Implementation Under Test
SCRef	Call Reference for a private call not related to the conference
TP	Test Purpose
TSS	Test Suite Structure
U00	Idle call state
U01	Call Initiated call state
U03	Outgoing Call Proceeding call state
U10	Active call state
U12	Disconnect Indication call state
U19	Release Request call state



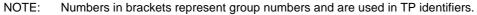


Figure 1: Test suite structure

6 Test Purposes (TP)

6.1 Introduction

For each test requirement a TP is defined.

6.1.1 TP naming convention

TPs are numbered, starting at 001, within each group. Groups are organized according to the TSS. Additional references are added to identify the actual test suite and whether it applies to the network or the user (see table 1).

Table 1: TP identifier naming convention scheme

Identifier:	Identifier: <ss>_<iut><group>_<nnn></nnn></group></iut></ss>					
<\$\$>	=	supplementary service: e.g. "CONF"				
<iut></iut>	=	type of IUT:	U N	User Network		
<group< th=""><th>> =</th><th>group</th><th colspan="2">2 digit field representing group reference according to TSS</th></group<>	> =	group	2 digit field representing group reference according to TSS			
<nnn></nnn>	=	sequential number	(001-999)			

6.1.2 Source of TP definition

The TPs are based on EN 300 185-1 [1], clauses 9, 10 and 14.

6.1.3 TP structure

Each TP has been written in a manner which is consistent with all other TPs. The intention of this is to make the TPs more readable and checkable. A particular structure has been used and this is illustrated in table 2. This table should be read in conjunction with any TP, i.e. use a TP as an example to fully understand the table.

TP part	Text	Example	
Header	<identifier> tab</identifier>	see table 1	
	<paragraph base="" ets="" in="" number=""> tab</paragraph>	subclause 0.0.0	
	<type of="" test=""> tab</type>	valid, invalid, inopportune	
	<condition> CR.</condition>	mandatory, optional, conditional	
Stimulus	Ensure that the IUT in the		
	<basic call="" state=""></basic>	U10, U10, etc.	
	<trigger> see below for message structure</trigger>	receiving a XXXX message	
	or <goal></goal>	to request a	
Reaction	<action></action>	sends, saves, does, etc.	
	<conditions></conditions>	using en-bloc sending,	
	if the action is sending		
	see below for message structure		
	<next action="">, etc.</next>		
	and remains in the same call state		
	or and enters call state <state></state>		
Message	<message type=""></message>	SETUP, FACILITY, CONNECT,	
structure	message containing a		
	a) <info element=""></info>	Bearer capability, Facility,	
	information element with		
	<i>b)</i> a <field name=""></field>		
	encoded as <i>or</i> including		
	<coding field="" of="" the=""> and back to a or b,</coding>		
NOTE: Text in italics will not appear in TPs and text between <> is filled in for each TP and may differ from our			
Т	P to the next.		

Table 2: Structure of a single TP

6.1.4 Test strategy

As the base standard EN 300 185-1 [1] contains no explicit requirements for testing, the TPs were generated as a result of an analysis of the base standard and the PICS specification EN 300 185-2 [2]. The criteria applied included the following:

- only the requirements from the point of view of the T or coincident S and T reference point are considered;
- whether or not a test case can be built from the TP is not considered.

6.2 User TPs for CONF

All PICS items referred to in this subclause are as specified in EN 300 185-2 [2] unless indicated otherwise by another numbered reference.

6.2.1 Served user (S/T or T)

Selection: IUT supports served user requirements. PICS: R 4.1.

6.2.1.1 Begin

6.2.1.1.1 Begin from U00

CONF_U01_001 subclause 9.2.1.1.

Ensure that the IUT in the call state U00, to request a conference,

sends, using implicitly en-bloc sending, a SETUP message containing a Facility information element with a BeginCONF invoke component and a compatible (for CONF purposes) Bearer capability information element, no Called party number and no Called party subaddress information element included and enters call state U01.

valid

valid

valid

Selection: The BeginCONF component does not contain the ConfSize parameter.

CONF_U01_002 subclause 9.2.1.1.

Ensure that the IUT in the call state U00, to request a conference,

sends, using implicitly en-bloc sending, a SETUP message containing a Facility information element with a BeginCONF invoke component, including a ConfSize parameter indicating the maximum number of remote users and a compatible (for CONF purposes) Bearer capability information element, no Called party number and no Called party subaddress information element included and enters call state U01.

Selection: The BeginCONF component contains the ConfSize parameter.

CONF_U01_003subclause 9.2.1.1validmandatoryEnsure that the IUT in the call state U03 receiving a CONNECT message with a correctly encoded BeginCONF return
result component,receiving a CONNECT message with a correctly encoded BeginCONF return

saves the ConferenceId parameter, does not respond to the network and enters call state U10.

CONF_U01_004 subclause 9.2.1.1 invalid mandatory

Ensure that the IUT in the call state U03 receiving a CONNECT message with an incorrectly encoded BeginCONF return result component including an invalid invokeID,

sends a FACILITY or a DISCONNECT message containing a Facility information element with a reject component encoded as return result problem.

CONF_U01_005 subclause 9.2.1.2

Ensure that the IUT in the call state U01 receiving a RELEASE message with a correctly encoded BeginCONF return error component,

sends a RELEASE COMPLETE message and enters call state U00.

CONF_U01_006subclause 9.2.1.2validmandatory

Ensure that the IUT in the call state U03 receiving a DISCONNECT message with a correctly encoded BeginCONF return error component,

enters state U12.

9

optional

optional

CONF U01 007 subclause 9.2.1.2

Ensure that the IUT in the call state U01 receiving a RELEASE message with an incorrectly encoded BeginCONF return error component including an invalid invokeID,

sends a FACILTY message containing a Facility information element with a reject component encoded as return error problem followed by a RELEASE COMPLETE message and enters call state U00, or

sends a RELEASE COMPLETE message containing a Facility information element with a reject component encoded as return error problem and enters call state U00.

CONF U01 008 subclause 9.2.1.2

Ensure that the IUT in the call state U03 receiving a DISCONNECT message with an incorrectly encoded BeginCONF return error component including an invalid invokeID,

sends a FACILTY message containing a Facility information element with a reject component encoded as return error problem and enters call state U12,

or

sends a RELEASE message containing a Facility information element with a reject component encoded as return error problem and enters call state U19.

6.2.1.1.2 Begin from U10

Selection: IUT supports beginning the conference from the Active call state U10. PICS: MC 1.2.

CONF U02 001 subclause 9.2.2.1

Ensure that the IUT in the call state U10, to request a conference,

sends a FACILITY message indicating the call reference of the existing call containing a Facility information element with a BeginCONF invoke component and remains in the same call state.

Selection: The BeginCONF component does not contain the ConfSize parameter.

CONF_U02_002 subclause 9.2.2.1 valid optional Ensure that the IUT in the call state U10 (Call Held), to request a conference,

sends a FACILITY message indicating the call reference of the existing call containing a Facility information element with a BeginCONF invoke component and remains in the same call state.

Selection: The BeginCONF component does not contain the ConfSize parameter. Selection: CONF invocation from the Call Held auxiliary state is supported. PICS: MC 3.1.

CONF U02 003 subclause 9.2.2.1 Ensure that the IUT in the call state U10, to request a conference,

sends a FACILITY message indicating the call reference of the existing call containing a Facility information element with a BeginCONF invoke component with a ConfSize parameter indicating the maximum number of remote users and remains in the same call state.

Selection: The BeginCONF component does contain the ConfSize parameter.

CONF_U02_004 subclause 9.2.2.1

Ensure that the IUT in the call state U10 (Call Held), to request a conference, sends a FACILITY message indicating the call reference of the existing call containing a Facility information element with a BeginCONF invoke component with a ConfSize parameter indicating the maximum number of remote users and remains in the same call state.

Selection: The BeginCONF component does contain the ConfSize parameter. Selection: CONF invocation from the Call Held auxiliary state is supported. PICS: MC 3.1.

CONF U02 005 subclause 9.2.2.1

Ensure that the IUT in the call state U10, receiving a FACILITY message with a correctly encoded BeginCONF return result component,

does not respond to the network and remains in the same call state.

CONF U02 006 subclause 9.2.2.1

optional Ensure that the IUT in the call state U10 (Call Held), receiving a FACILITY message with a correctly encoded BeginCONF return result component,

does not respond to the network and remains in the same call state.

10

invalid

invalid

valid

valid

valid

valid

valid

mandatory

mandatory

optional

optional

optional

mandatory

optional

mandatory

Selection: CONF invocation from the Call Held auxiliary state is supported. PICS: MC 3.1.

CONF U02 007 subclause 9.2.2.2

Ensure that the IUT in the call state U10, receiving a FACILITY message with a correctly encoded BeginCONF return error component,

valid

valid

invalid

invalid

invalid

invalid

does not respond to the network and remains in the same call state.

CONF U02 008 subclause 9.2.2.2

Ensure that the IUT in the call state U10 (Call Held), receiving a FACILITY message with a correctly encoded BeginCONF return error component,

does not respond to the network and remains in the same call state.

Selection: CONF invocation from the Call Held auxiliary state is supported. PICS: MC 3.1.

CONF U02 009 subclause 9.2.2.1

Ensure that the IUT in the call state U10, receiving a FACILITY message with an incorrectly encoded BeginCONF return result component including an invalid invokeID,

sends a FACILITY message containing a Facility information element with a reject component encoded as return result problem remains in the same call state.

CONF_U02_010 subclause 9.2.2.1

Ensure that the IUT in the call state U10 (Call Held), receiving a FACILITY message with an incorrectly encoded BeginCONF return result component including an invalid invokeID,

sends a FACILITY message containing a Facility information element with a reject component encoded as return result problem and remains in the same call state.

Selection: CONF invocation from the Call Held auxiliary state is supported. PICS: MC 3.1.

CONF_U02_011 subclause 9.2.2.2

Ensure that the IUT in the call state U10, receiving a FACILITY message with an incorrectly encoded BeginCONF return error component including an invalid invokeID,

sends a FACILITY message containing a Facility information element with a reject component encoded as return error problem and remains in the same call state.

CONF_U02_012 subclause 9.2.2.2

Ensure that the IUT in the call state U10 (Call Held), receiving a FACILITY message with an incorrectly encoded BeginCONF return error component including an invalid invokeID,

sends a FACILITY message containing a Facility information element with a reject component encoded as return error problem and remains in the same call state.

Selection: CONF invocation from the Call Held auxiliary state is supported. PICS: MC 3.1.

6.2.1.2 Adding

CONF U03 001 subclause 9.2.3.1 valid optional Ensure that the IUT in the SCRef call state U10 and in the CCRef call state U10, to add the remote user to the conference,

sends a FACILITY message indicating the call reference of the call to be added (SCRef) containing a Facility information element with an AddCONF invoke component including the correct ConferenceId parameter and remains in the same call states.

Selection: The IUT is able to handle two (non-held) calls.

CONF_U03_002 subclause 9.2.3.1 valid

Ensure that the IUT in the SCRef call state U10(Call Held) and in the CCRef call state U10 (Idle), to add the remote user to the conference,

sends a FACILITY message indicating the call reference of the call to be added (SCRef) containing a Facility information element with an AddCONF invoke component including the correct ConferenceId parameter and remains in the same call states.

Selection: Adding of a party from the Call Held auxiliary state is supported. PICS: MC 3.2.

optional

optional

optional

remote user to the co sends a FAC information e	in the SCRef call state U10(Call Held) and in the	e call to be added (SCRef) co	ntaining a Facility		
	ng of a party from the Call Held auxiliary state wi s supported. PICS: MC 3.2 AND MC 3.3.	th the Conference call in the C	Call Held auxiliary		
user to the conference sends a FAC	ILITY message indicating the call reference of th an AddCONF invoke component including the c	e call to be added containing	a Facility information		
Selection: Addin	g of a party with the Conference call in the Call	Held auxiliary state is support	ed. PICS: MC 3.3.		
AddCONF return re enters SCRef	Ensure that the IUT in the SCRef call state U10 and in the CCRef call state U10, receiving a correctly encoded AddCONF return result component with a PartyId in a DISCONNECT message, enters SCRef in call state U12 and retains the CCRef in the same call state.				
	UT is able to handle two (non-held) calls.				
Ensure that the IUT encoded AddCONF	subclause 9.2.3.1 in the SCRef call state U10, (Idle) and in the CC return result component with a PartyId in a DISC in call state U12 and retains the CCRef in the sa	CONNECT message,	optional) receiving a correctly		
Selection: Addin	g of a party with the Conference call in the Call	Held auxiliary state is support	ed. PICS: MC 3.3.		
encoded AddCONF	subclause 9.2.3.1 in the SCRef call state U10, (Call Held) and in the return result component with a PartyId in a DISC in call state U12 and retains the CCRef in the sate state U12 and retains the CCRef in the sate state U12 and retains the CCRef in the sate state U12 and retains the CCRef in the sate state U12 and retains the CCRef in the sate state state U12 and retains the CCRef in the sate state sta	CONNECT message,	optional) receiving a correctly		
Selection: Addin	g of a party from the Call Held auxiliary state is	supported. PICS: MC 3.2.			
CONF_U03_008	subclause 9.2.3.1	valid	optional		

Ensure that the IUT in the SCRef call state U10, (Call Held) and in the CCRef call state U10, (Call Held) receiving a correctly encoded AddCONF return result component with a PartyId in a DISCONNECT message, enters SCRef in call state U12 and retains the CCRef in the same call state.

Selection: Adding of a party from the Call Held auxiliary state with the Conference call in the Call Held auxiliary state is supported. PICS: MC 3.2 AND MC 3.3.

subclause 9.2.3.1 **CONF U03 009**

invalid optional Ensure that the IUT in the SCRef call state U10 and in the CCRef call state U10, receiving an incorrectly encoded AddCONF return result component including an invalid invokeID in a DISCONNECT message,

sends a FACILITY message containing a Facility information element with a reject component encoded as return result problem, enters SCRef in call state U12 and retains the CCRef in the same call state, or

sends a RELEASE message containing a Facility information element with a reject component encoded as return result problem, enters SCRef in call state U19 and retains the CCRef in the same call state.

Selection: The IUT is able to handle two (non-held) calls.

optional

optional

optional

optional

CONF U03 010 subclause 9.2.3.1

Ensure that the IUT in the SCRef call state U10, (Idle) and in the CCRef call state U10, (Call Held) receiving an

incorrectly encoded AddCONF return result component including an invalid invokeID in a DISCONNECT message, sends a FACILITY message containing a Facility information element with a reject component encoded as return result problem, enters SCRef in call state U12 and retains the CCRef in the same call state, or

invalid

invalid

invalid

valid

valid

valid

sends a RELEASE message containing a Facility information element with a reject component encoded as return result problem, enters SCRef in call state U19 and retains the CCRef in the same call state.

Selection: Adding of a party with the Conference call in the Call Held auxiliary state is supported. PICS: MC 3.3.

CONF_U03_011 subclause 9.2.3.1

Ensure that the IUT in the SCRef call state U10, (Call Held) and in the CCRef call state U10, (Idle) receiving an incorrectly encoded AddCONF return result component including an invalid invokeID in a DISCONNECT message,

sends a FACILITY message containing a Facility information element with a reject component encoded as return result problem, enters SCRef in call state U12 and retains the CCRef in the same call state. or

sends a RELEASE message containing a Facility information element with a reject component encoded as return result problem, enters SCRef in call state U19 and retains the CCRef in the same call state.

Selection: Adding of a party from the Call Held auxiliary state is supported. PICS: MC 3.2.

CONF U03 012 subclause 9.2.3.1

Ensure that the IUT in the SCRef call state U10, (Call Held) and in the CCRef call state U10, (Call Held) receiving an incorrectly encoded AddCONF return result component including an invalid invokeID in a DISCONNECT message,

sends a FACILITY message containing a Facility information element with a reject component encoded as return result problem, enters SCRef in call state U12 and retains the CCRef in the same call state, or

sends a RELEASE message containing a Facility information element with a reject component encoded as return result problem, enters SCRef in call state U19 and retains the CCRef in the same call state.

Selection: Adding of a party from the Call Held auxiliary state with the Conference call in the Call Held auxiliary state is supported. PICS: MC 3.2 AND MC 3.3.

CONF U03 013 subclause 9.2.3.2

Ensure that the IUT in the SCRef call state U10 and in the CCRef call state U10, receiving a correctly encoded AddCONF return error component in a FACILITY message,

does not respond to the network and remains in the same call states

Selection: The IUT is able to handle two (non-held) calls.

CONF U03 014 subclause 9.2.3.2

valid optional Ensure that the IUT in the SCRef call state U10, (Idle) and in the CCRef call state U10, (Call Held) receiving a correctly encoded AddCONF return error component in a FACILITY message,

does not respond to the network and remains in the same call states

Selection: Adding of a party with the Conference call in the Call Held auxiliary state is supported. PICS: MC 3.3.

CONF U03 015 subclause 9.2.3.2

optional Ensure that the IUT in the SCRef call state U10, (Call Held) and in the CCRef call state U10, (Idle) receiving a correctly encoded AddCONF return error component in a FACILITY message,

does not respond to the network and remains in the same call states

Selection: Adding of a party from the Call Held auxiliary state is supported. PICS: MC 3.2.

CONF U03 016 subclause 9.2.3.2

Ensure that the IUT in the SCRef call state U10, (Call Held) and in the CCRef call state U10, (Call Held) receiving a correctly encoded AddCONF return error component in a FACILITY message,

does not respond to the network and remains in the same call states

Selection: Adding of a party from the Call Held auxiliary state with the Conference call in the Call Held auxiliary state is supported. PICS: MC 3.2 AND MC 3.3.

13

optional

CONF U03 017 subclause 9.2.3.2

optional Ensure that the IUT in the SCRef call state U10 and in the CCRef call state U10, receiving an incorrectly encoded AddCONF return error component including an invalid invokeID in a FACILITY message,

sends a FACILITY message containing a Facility information element with a reject component encoded as return error problem and remains in the same call state.

invalid

Selection: The IUT is able to handle two (non-held) calls.

CONF U03 018 subclause 9.2.3.2 invalid optional Ensure that the IUT in the SCRef call state U10, (Idle) and in the CCRef call state U10, (Call Held) receiving an incorrectly encoded AddCONF return error component including an invalid invokeID in a FACILITY message, sends a FACILITY message containing a Facility information element with a reject component encoded as return error problem and remains in the same call state.

Selection: Adding of a party with the Conference call in the Call Held auxiliary state is supported. PICS: MC 3.3.

subclause 9.2.3.2 CONF_U03_019 invalid optional Ensure that the IUT in the SCRef call state U10, (Call Held) and in the CCRef call state U10, (Idle) receiving an incorrectly encoded AddCONF return error component including an invalid invokeID in a FACILITY message, sends a FACILITY message containing a Facility information element with a reject component encoded as return error problem and remains in the same call state.

Selection: Adding of a party from the Call Held auxiliary state is supported. PICS: MC 3.2.

CONF U03 020 subclause 9.2.3.2 invalid optional Ensure that the IUT in the SCRef call state U10, (Call Held) and in the CCRef call state U10, (Call Held) receiving an incorrectly encoded AddCONF return error component including an invalid invokeID in a FACILITY message, sends a FACILITY message containing a Facility information element with a reject component encoded as return error problem and remains in the same call state.

Selection: Adding of a party from the Call Held auxiliary state with the Conference call in the Call Held auxiliary state is supported. PICS: MC 3.2 AND MC 3.3.

6.2.1.3 Isolate

CONF U04 001 subclause 9.2.4.1

Ensure that the IUT in the call state U10, to isolate a remote user from the conference, sends a FACILITY message including a Facility information element which contains an IsolateCONF invoke component with the correct PartyId parameter identifying the remote user and remains in the same call state.

CONF U04 002 subclause 9.2.4.1

Ensure that the IUT in the call state U10, receiving a correctly encoded IsolateCONF return result component in a FACILITY message,

saves the PartyId parameter, does not respond to the network and remains in the same call state.

CONF U04 003 subclause 9.2.4.1

Ensure that the IUT in the call state U10, receiving an incorrectly encoded IsolateCONF return result component including an invalid invokeID in a FACILITY message,

sends a FACILITY message containing a Facility information element with a reject component encoded as return result problem and remains in the same call state.

CONF U04 004 subclause 9.2.4.2

Ensure that the IUT in the call state U10, receiving a correctly encoded IsolateCONF return error component in a FACILITY message,

does not respond to the network and remains in the same call state.

CONF U04 005 subclause 9.2.4.2

Ensure that the IUT in the call state U10, receiving an incorrectly encoded IsolateCONF return error component including an invalid invokeID in a FACILITY message,

sends a FACILITY message containing a Facility information element with a reject component encoded as return error problem and remains in the same call state.

14

invalid

valid

invalid

valid

valid

mandatory

mandatory

mandatory

mandatory

mandatory

6.2.1.4 Reattach

CONF_U05_001 subclause 9.2.5.1 valid

Ensure that the IUT in the call state U10, to reattach an isolated remote user, sends a FACILITY message including a Facility information element containing a ReattachCONF invoke component with the correct PartyId parameter identifying the isolated remote user and remains in the same call state.

CONF_U05_002 subclause 9.2.5.1

Ensure that the IUT in the call state U10, receiving FACILITY message with a correctly encoded ReattachCONF return result component,

does not respond to the network and remains in the same call state.

CONF_U05_003 subclause 9.2.5.1

Ensure that the IUT in the call state U10, receiving FACILITY message with an incorrectly encoded ReattachCONF return result component including an invalid invokeID,

sends a FACILITY message containing a Facility information element with a reject component encoded as return result problem and remains in the same call state.

CONF U05 004 subclause 9.2.5.2

Ensure that the IUT in the call state U10, receiving FACILITY message with a correctly encoded ReattachCONF return error component.

does not respond to the network and remains in the same call state.

CONF U05 005 subclause 9.2.5.2

Ensure that the IUT in the call state U10, receiving FACILITY message with an incorrectly encoded ReattachCONF return error component including an invalid invokeID,

sends a FACILITY message containing a Facility information element with a reject component encoded as return error problem and remains in the same call state.

6.2.1.5 Split

CONF U06 001 subclause 9.2.6.1

Ensure that the IUT while the bridge call is in the state U10, to split a remote user, sends on a second call reference a SETUP message containing a Facility information element with a SplitCONF invoke component with a ConferenceId parameter and a PartyId parameter identifying the remote user to be split, a compatible (for CONF purposes) Bearer capability information element, no Called party number and no Called party subaddress information elements, retains the CCRef in the same call state and enters the split call in call state U01.

Selection: The IUT is able to handle two (non-held) calls.

CONF U06 002 subclause 9.2.6.1

Ensure that the IUT while the bridge call is in the state U10, (Call Held) to split a remote user, sends on a second call reference a SETUP message containing a Facility information element with a SplitCONF invoke component with a ConferenceId parameter and a PartyId parameter identifying the remote user to be split, a compatible (for CONF purposes) Bearer capability information element, no Called party number and no Called party subaddress information elements, retains the CCRef in the same call state and enters the split call in call state U01.

Selection: The IUT conforms to EN 300 196-1 for HOLD and RETRIEVE.

CONF U06 003 subclause 9.2.6.1

Ensure that the IUT in the call state U03 after a splitting demand, receiving a correctly encoded SplitCONF return result component in a CONNECT message,

discards the split PartyId, does not respond to the network, retains the CCRef in the same call state and enters the split call in call state U10.

15

valid

invalid

valid

invalid

valid

valid

mandatory

mandatory

mandatory

optional

optional

mandatory

valid

CONF U06 004 subclause 9.2.6.1

mandatory Ensure that the IUT in the call state U03 after a splitting demand, receiving an incorrectly encoded SplitCONF return result component in a CONNECT message including an invalid invokeID,

sends a FACILITY or a DISCONNECT message containing a Facility information element with a reject component encoded as return result problem and retains the CCRef in the same call state.

CONF_U06_005 subclause 9.2.6.1

Ensure that the IUT in the call state U03 after a splitting demand, receiving a correctly encoded SplitCONF return error component in a DISCONNECT message,

retains the CCRef in the same call state and enters the split call in call state U12.

CONF U06 006 subclause 9.2.6.1

Ensure that the IUT in the call state U03 after a splitting demand, receiving an incorrectly encoded SplitCONF return error component in a DISCONNECT message including an invalid invokeID,

retains the CCRef in the same state and sends a Facility information element with a reject component encoded as return error problem in a FACILITY message and enters the split call in call state U12 or in a RELEASE message and enters the split call in call state U19.

Disconnection 6.2.1.6

6.2.1.6.1 Disconnection of remote user

CONF U07 001 subclause 9.2.7.1

Ensure that the IUT in the call state U10, to disconnect a remote user of the conference, sends a FACILITY message including a Facility information element containing a DropCONF invoke component with the PartyId parameter identifying the remote user and remains in the same call state.

CONF U07 002 subclause 9.2.7.1

Ensure that the IUT in the call state U10, receiving a correctly encoded DropCONF return result component in FACILITY message,

releases the PartyId dropped, does not respond to the network and remains in the same call state.

CONF U07 003 subclause 9.2.7.1

Ensure that the IUT in the call state U10, receiving an incorrectly encoded DropCONF return result component in FACILITY message including an invalid invokeID,

sends a FACILITY message containing a Facility information element with a reject component encoded as return result problem and remains in the same call state.

CONF U07 004 subclause 9.2.7.2

Ensure that the IUT in the call state U10, receiving a correctly encoded DropCONF return error component in FACILITY message,

remains in the same call state.

CONF U07 005 subclause 9.2.7.2

Ensure that the IUT in the call state U10, receiving an incorrectly encoded DropCONF return error component in FACILITY message including an invalid invokeID,

sends a FACILITY message containing a Facility information element with a reject component encoded as return error problem and remains in the same call state.

6.2.1.6.2 Disconnection by remote user

CONF U08 001 subclause 9.2.8.1

Ensure that the IUT in the call state U10, receiving a correctly encoded PartyDISC invoke component in a FACILITY message.

releases the PartyId indicated and remains in the same call state.

6.2.1.7 Terminate

CONF U09 001 subclause 9.2.9.1

Ensure that the IUT in the call state U10. to terminate the conference. sends a DISCONNECT message and enters call state U11.

16

valid

invalid

valid

valid

invalid

valid

invalid

valid

valid

invalid

mandatory

CONF_U09_002 subclause 9.2.9.1 valid mandatory

Ensure that the IUT in the call state U11 receiving a RELEASE message, sends a RELEASE COMPLETE message, clears the ConferenceId and all the PartyId parameters associated and enters call state U00.

CONF_U09_003subclause 9.2.9.2validEnsure that the IUT in the call state U19 receiving a RELEASE COMPLETE message,
clears the ConferenceId and all the PartyId parameters associated and enters call state U00.

6.2.2 Private ISDN (T)

Selection: Private ISDN provides conference service and sends notifications to remote users in public network. PICS: MC 2.1.

CONF_U10_001 clause 10, 3rd paragraph valid mandatory

Ensure that the IUT in the call state U10, to indicate the adding of a new user to the conference or the establishment of the conference with the call associated with the user,

sends a NOTIFY message, for the remote user who is now part of the conference, with Notification indicator information element indicating that this remote user is now part of the conference ("Conference established") and remains in the same call state.

valid

valid

valid

valid

valid

CONF_U10_002 clause 10, 3rd paragraph

- Ensure that the IUT in the call state U10, to indicate the adding of a new user to the conference, sends a NOTIFY message, for the remote user who was already part of the conference, with Notification indicator information element indicating that another remote user has been added to the conference ("Other party added") and remains in the same call state.
 - NOTE 1: The focus of the test purpose is the single interface with one remote user who resides in the public network. It should be noted that the private network would normally send notifications to all remote users.

CONF_U10_003 clause 10, 3rd paragraph

Ensure that the IUT in the call state U10, after the isolation of a remote user, sends a NOTIFY message for the isolated remote user with Notification indicator information element indicating that this remote user has been isolated ("Isolated") and remains in the same call state.

CONF_U10_004 clause 10, 3rd paragraph

Ensure that the IUT in the call state U10, after the isolation of a remote user, sends a NOTIFY message for the (non-isolated) remote user with a Notification indicator information element indicating that a remote user has been isolated ("Other party isolated") and remains in the same call state.

NOTE 2: The focus of the test purpose is the single interface with one remote user who resides in the public network. It should be noted that the private network would normally send notifications to all remote users.

CONF_U10_005 clause 10, 3rd paragraph valid mandatory

Ensure that the IUT in the call state U10, after the reattachment of a remote user, sends a NOTIFY message for the previously isolated remote user with Notification indicator information element indicating that this remote user has been reattached ("Reattached") and remains in the same call state.

CONF_U10_006 clause 10, 3rd paragraph

- Ensure that the IUT in the call state U10, if a previously isolated remote user has been successfully reattached, sends a NOTIFY message for the remote user (not involved in the isolation/reattachment) with a Notification indicator information element indicating that a remote user has been reattached ("Other party reattached") and remains in the same call state.
 - NOTE 3: The focus of the test purpose is the single interface with one remote user who resides in the public network. It should be noted that the private network would normally send notifications to all remote users.

CONF_U10_007 clause 10, 3rd paragraph

Ensure that the IUT in the call state U10, after the splitting of a remote user, sends a NOTIFY message for the split remote user with Notification indicator information element indicating "Conference disconnected" and remains in the same call state.

mandatory

CONF_U10_008 clause 10, 3rd paragraph valid

Ensure that the IUT in the call state U10, if a remote user has been successfully split,

sends a NOTIFY message for the (non-split) remote user with a Notification indicator information element indicating that a remote user has been split ("Other party split") and remains in the same call state.

NOTE 4: The focus of the test purpose is the single interface with one remote user who resides in the public network. It should be noted that the private network would normally send notifications to all remote users.

valid

CONF_U10_009 clause 10, 3rd paragraph

Ensure that the IUT in the call state U10, if a remote user has been disconnected from the conference, sends a NOTIFY message for the (non-disconnected) remote user with a Notification indicator information element indicating that a remote user has been disconnected ("Other party disconnected") and remains in the same call state.

7 Compliance

An ATS which complies with this TSS&TP specification shall:

- a) consist of a set of test cases corresponding to the set or to a subset of the TPs specified in clause 6;
- b) use a TSS which is an appropriate subset of the whole of the TSS specified in clause 5;
- c) use the same naming conventions for the test groups and test cases;
- d) maintain the relationship specified in clause 6 between the test groups and TPs and the entries in the PICS proforma to be used for test case deselection;
- e) comply with ISO/IEC 9646-2 [4].

In the case of a) or b) above, a subset shall be used only where a particular Abstract Test Method (ATM) makes some TPs untestable. All testable TPs from clause 6 shall be included in a compliant ATS.

8 Requirements for a comprehensive testing service

As a minimum the Remote test method, as specified in ISO/IEC 9646-2 [4], shall be used by any organization claiming to provide a comprehensive testing service for user equipment claiming conformance to EN 300 185-1 [1].

NOTE 5: The focus of the test purpose is the single interface with one remote user who resides in the public network. It should be noted that the private network would normally send notifications to all remote users.

Annex A (informative): Changes with respect to the previous ETS 300 185-3

The following changes have been done:

- conversion to EN layout;
- substitution of non-specific references to basic standards where the intention is to refer to the latest version.

History

Document history						
Edition 1	October 1996	Publication as ETS 300 185-3				
V1.2.3	February 1998	One-step Approval Procedure	OAP 9824:	1998-02-13 to 1998-06-12		